UNITED STATES SECURITIES AND EXCHANGE COMMISSION

WASHINGTON, DC 20549

FORM 8-K

CURRENT REPORT Pursuant to Section 13 or 15(d) of the Securities Exchange Act of 1934

Date of report (Date of earliest event reported): January 6, 2023

ANNOVIS BIO, INC.

(Exact Name of Registrant as Specified in Charter)

Delaware (State or Other Jurisdiction of Incorporation) 001-39202 (Commission File Number) 26-2540421 (I.R.S. Employer Identification No.)

1055 Westlakes Drive, Suite 300 Berwyn, PA 19312 (Address of Principal Executive Offices, and Zip Code)

(610) 727-3913 Registrant's Telephone Number, Including Area Code

Not Applicable
(Former Name or Former Address, if Changed Since Last Report)

Securities registered pursuant to Section 12(b) of the Act:

Title of each class	Trading Symbol(s)	Name of each exchange on which
		registered
Common Stock, par value \$0.0001 per share	ANVS	New York Stock Exchange

	appropriate box below if the Form 8-K filing is intended to simultaneously satisfy the filing obligation of the registrant under any of the following (see General Instruction A.2. below):
	Written communication pursuant to Rule 425 under the Securities Act (17 CFR 230.425)
	Soliciting material pursuant to Rule 14a-12 under the Exchange Act (17 CFR 240.14a-12)
	Pre-commencement communication pursuant to Rule 14d-2(b) under the Exchange Act (17 CFR 240.14d-2(b))
	Pre-commencement communication pursuant to Rule 13e-4(c) under the Exchange Act (17 CFR 240.13e-4(c))
	check mark whether the registrant is an emerging growth company as defined in Rule 405 of the Securities Act of 1933 (17 CFR §230.405) or Rule e Securities Exchange Act of 1934 (17 CFR §240.12b-2).
ъ .	4 🖼

Emerging growth company ⊠

If an emerging growth company, indicate by check mark if the registrant has elected not to use the extended transition period for complying with any new or revised financial accounting standards provided pursuant to Section 13(a) of the Exchange Act. \boxtimes

Item 8.01 Other Events

On January 6, 2023, Annovis Bio, Inc. (the "Company") posted a presentation to its website that may be used by the Company from time to time in meetings with investors, analysts, collaborators, vendors or other third parties. A copy of the presentation is attached as Exhibit 99.1 to this report and incorporated into this Item 8.01 by reference.

Item 9.01 Financial Statements and Exhibits

(d) Exhibits.

The Company hereby files or furnishes, as applicable, the following exhibits:

Exhibit No.	Description
99.1	Presentation, dated January 6, 2023.
104	Cover Page Interactive Data File (embedded within the Inline XBRL document)

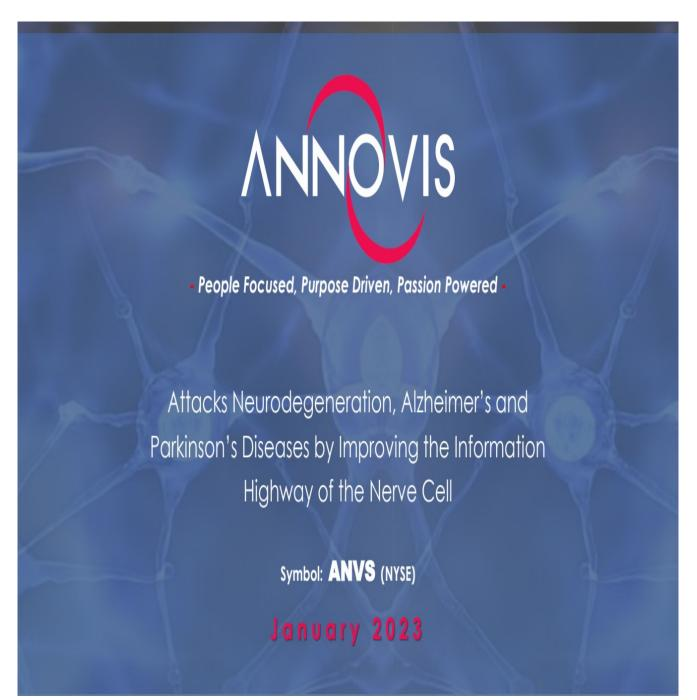
SIGNATURES

Pursuant to the requirements of the Securities Exchange Act of 1934, the registrant has duly caused this report to be signed on its behalf by the undersigned hereunto duly authorized.

ANNOVIS BIO, INC.

Date: January 6, 2023 By: /s/ Henry Hagopian, III

Name: Henry Hagopian, III Title: Chief Financial Officer





FORWARD-LOOKING STATEMENTS

Forward Looking Statements and Other Important Cautions -- This presentation contains forward-looking statements within the meaning of the Private Securities Litigation Reform Act of 1995. These forward-looking statements relate to all information other than historical matters, such as expectations or forecasts of future events. Forward-looking statements may be identified by the use of words such as "forecast," "intend," "seek," "target," "anticipate," "believe," "expect," "estimate," "plan," "outlook," and "project" and other similar expressions that predict or indicate future events or trends or that are not statements of historical matters. Forward-looking statements with respect to the operations, strategies, prospects and other aspects of the business of Annovis Bio are based on current expectations that are subject to known and unknown risks and uncertainties, which could cause actual results or outcomes to differ materially from expectations expressed or implied by such forward-looking statements. These risks and uncertainties include, but are not limited to: that clinical trials may be delayed; that the data reported herein is from a Phase 2a study and subsequent clinical trials are being conducted; and that any anticipated results from clinical trials may be delayed. These and other risks and uncertainties are described more fully in the section titled "Risk Factors" in Annovis Bio's Annual Report on Form 10-K for the year ended December 31, 2021 and other periodic reports filed with the Securities and Exchange Commission. You are cautioned not to place undue reliance upon any forward-looking statements, which speak only as of the date made. Although it may voluntarily do so, from time to time, Annovis Bio undertakes no commitment to update or revise the forwardlooking statements contained in this presentation, whether as a result of new information, future events or otherwise, except as required under applicable law.



COMPANY HIGHLIGHTS

Therapeutic focus/approach: treatment of Alzheimer's disease (AD) and Parkinson's disease (PD) as neurodegenerative, axonal transport diseases

Buntanetap (lead asset): only drug to improve cognition in AD <u>AND</u> motor function in PD patients

Unique MoA: restores health of nerve cells and improves function by inhibiting production of multiple neurotoxic proteins associated with AD/PD

Late-stage opportunities: Phase 3 trial in early PD patients started Aug 2022 and Phase 2/3 trial in AD started in January 2023

Proven execution: company senior leadership has consistently delivered on clinical timelines, enrollment progression, and data readouts



INVESTMENT HIGHLIGHTS

Targeting growing indications

- Parkinson's Disease –
 1.2 million patients in US
- Alzheimer's Disease –
 6 million patients in US

Long Duration IP Estate IP extends well into 2030's

- Buntanetap Multiple Methods of use for neurodegenerative diseases
- ANVS405 Methods of use for acute brain and nerve injuries

Multiple Catalysts

Key clinical and regulatory milestones

- PD phase 3, interim data expected Q2 2023
- AD first patient dosed in phase 2/3 trial Jan. 2023

Capital-efficient approach

- Completed \$ 50 mil. equity raise in May 2021
- Cash balance \$ 32 mil.
 Debt \$ 0 as of 9/30/22

PIPELINE

Therapy	Diseases/Conditions	PRE-CLINICAL	IND	PHASE I	PHASE II	PHASE III
Buntanetap Oral drug for chronic indications	Alzheimer's disease (AD) Parkinson's disease (PD) Lewy body dementia (LBD) Others					
ANVS 405 Injectable drug for acute traumatic events	Traumatic brain injury (TBI) Stroke					
ANVS301 Oral drug for advanced AD and dementia	Advanced AD					



NEUROTOXIC PROTEINS IMPAIR AXONAL TRANSPORT AND CAUSE A TOXIC CASCADE

HIGH LEVELS OF NEUROTOXIC PROTEINS

IMPAIRED AXONAL TRANSPORT

SLOWER SYNAPTIC TRANSMISSION

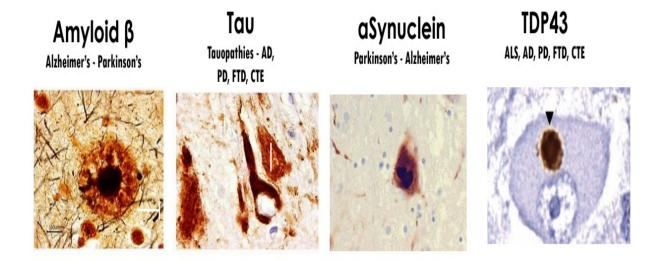
INFLAMMATION

DEATH OF NERVE CELLS

LOSS OF COGNITIVE AND MOTOR FUNCTION

ANNOVIS' NEW APPROACH TO ATTACK AD AND PD

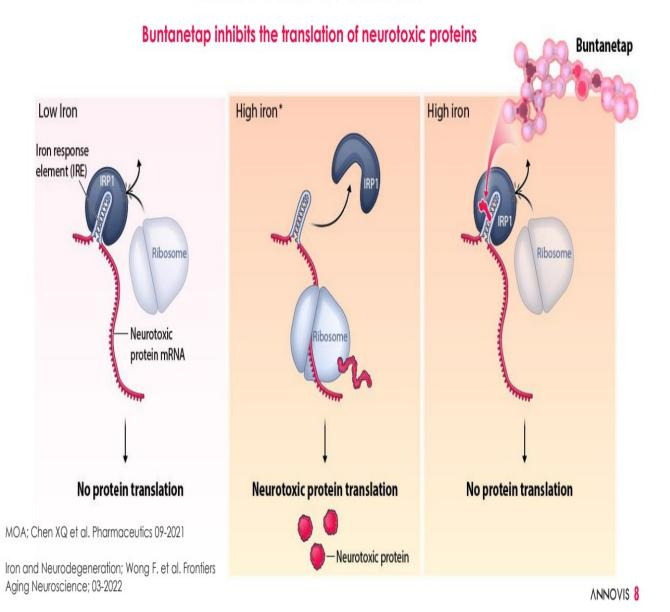
Chronic and acute brain insults lead to high levels of neurotoxic proteins, impaired axonal transport, inflammation and neurodegeneration



Attacking one neurotoxic protein results in minimal effect

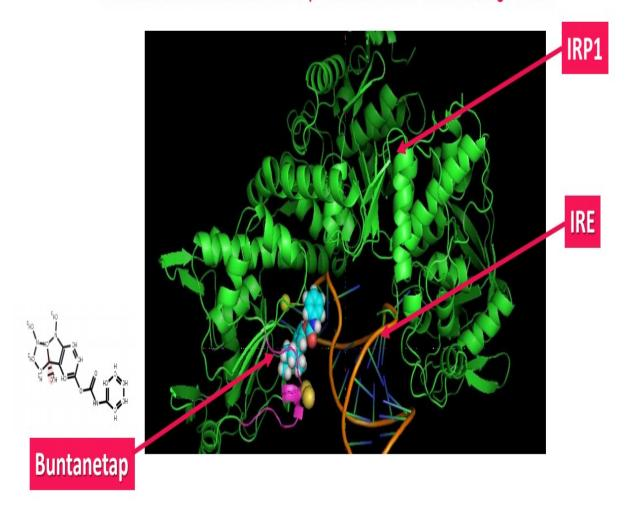
Buntanetap inhibits the production of multiple neurotoxic proteins simultaneously

MECHANISM OF ACTION



MECHANISM OF ACTION

Molecular Model of how Buntanetap locks IRP1 in the mRNA Binding Position



Eric Baldwin, NCI

NEURODEGENERATION IS AN AXONAL TRANSPORT DISEASE

"Axonal transport disruption is linked to human neurological conditions."

- Nature Review, September 2019

Axonal transport is responsible for:


- Neurotransmitters GABA (anxiety), ACh (cognition), dopamine (movement), serotonin (mood)
- Neurotrophic factors NGF, BDNF
- All communication within and between nerve cells

Chen XQ et al. Alzheimer's & Dementia: 08-2020

Retrograde (0.5 frame/sec) —

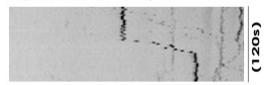
Normal Transport

The Normal Flow and Speed of vesicles carrying BDNF across the axon.




Abnormal Transport

Shows the *Blockage and Slowing* of BDNF across the axon. Black areas demonstrate where transport is slowed due to high levels of neurotoxic proteins.



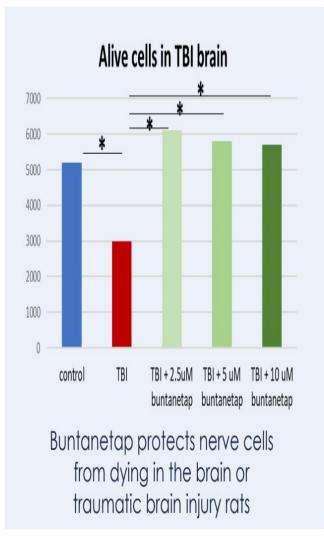
TREATED WITH BUNTANETAP

The Flow and Speed of axonal transport is improved.

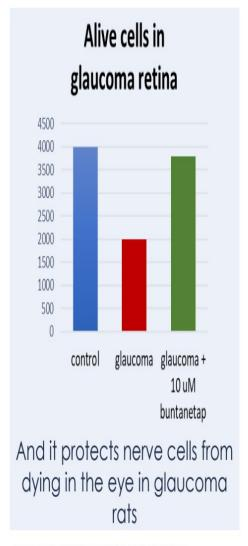


APP, Ab42, C99 – Mobley, UCSD; aSYN – Isacson, Harvard; Lee, U.Penn; Tau – U. Muenich & Zuerich; Htt – Mobley, UCSD; TDP43 – Taylor, Northwestern

NEURODEGENERATION MEANS DEAD NERVE CELLS



Hatami A. et al: Buntanetap improves dopaminergic neuropathology and working memory in a rat model of traumatic brain injury; in preparation -UCLA



Sundstrom J. et al. Hershey Medical Center

BUNTANETAP IMPROVES AXONAL TRANSPORT AND IMPEDES THE TOXIC CASCADE

BY LOWERING LEVELS OF NEUROTOXIC PROTEINS

IMPROVED AXONAL TRANSPORT

INCREASED SYNAPTIC TRANSMISSION

NO INFLAMMATION

HEALTHY NERVE CELLS

IMPROVED COGNITIVE AND MOTOR FUNCTION



STUDIES IN EIGHT ANIMAL AND HUMAN MODELS

FUNCTION	TEST	SUBJECT	
ANIMALS			
Memory, learning	Mazes	AD mice, DS mice, stroke mice, TBI rats	
Movement	Colonic motility, grip strength	PD mice, tau mice	
Vision	Sight	Glaucoma rats	
Infections	Cell death	P. Gingivalis mice, Covid mice	
HUMANS			
Cognition, memory, learning	ADAScog11*	Early AD patients	
Attention, thinking speed	WAIS coding **	Early AD patients	
Movement, coordination	MDS-UPDRS ***	Early PD patients	
Movement speed	WAIS coding ****	Early PD patients	

BUNTANETAP PHASE 2 POSITIVE DATA IN PARKINSON'S DISEASE SIGNIFICANT IMPROVEMENTS IN BOTH MOTOR FUNCTION AND CODING SPEED



Fang et al: Buntanetap Proves Promising in Both Alzheimer's and Parkinson's Patients; J Prevention Alzheimer Disease 10-2022

BUNTANETAP PHASE 2 POSITIVE DATA IN ALZHEIMER'S DISEASE

SIGNIFICANT IMPROVEMENTS IN BOTH COGNITIVE FUNCTION AND CODING SPEED



Fang et al: Buntanetap Proves Promising in Both Alzheimer's and Parkinson's Patients; J Prevention Alzheimer Disease 10-2022

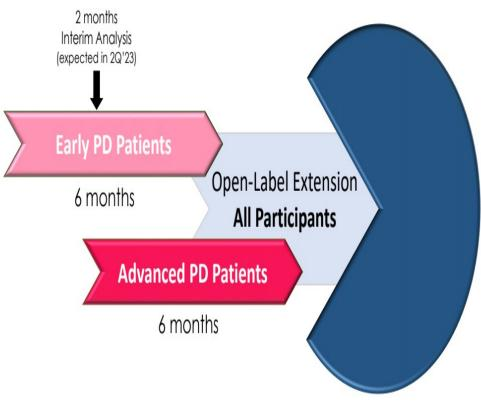
ONGOING PHASE 3 CLINICAL TRIAL IN EARLY PD PATIENTS

Therapeutic Area	Early PD	
Phase	3	
Sites	60 US + 40 EU = 100	
Patients	3 X 150 = 450	
Dose	0 , 10 and 20 mg/day	
Start	August 2022	
Design	Double-Blind, Placebo-Controlled Efficacy	
Endpoints	MDS-UPDRS 2 and 3	
Other	Total UPDRS, PGIC, CGIS, WAIS, Biomarkers	

NCT04524351 at ClinicalTrials.gov.



DEVELOPMENT OF BUNTANETAP FOR EARLY AND ADVANCED PD TO NDA



PLANNED PHASE 2/3 CLINICAL TRIAL IN **AD PATIENTS**

Therapeutic Area	Moderate AD	
Phase	2/3	
Sites	80 US	
Patients	4 X 80 = 320	
Dose	0 , 7.5, 15 and 30 mg/day	
Start	January 2023	
Design	Double-Blind, Placebo-Controlled Efficac	
Endpoints	ADAScog 11, ADCS-CGIC	
Other	WAIS, Biomarkers	



CLINICAL DEVELOPMENT PLANS FOR ALZHEIMER'S DISEASE

Symptomatic Study

6 weeks Interim Analysis (expected in 3Q'23)



3 months

One 3-month study in moderate AD patients

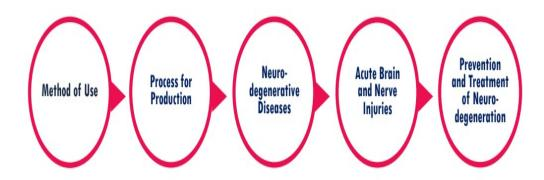
End of phase 2 study meeting with FDA to discuss full development for disease-modifying studies

Disease-modifying Study

Long chronic study in early AD

18 months

CORPORATE PATENT ESTATE



Patent/Application	Subject Matter	Status	Expiry
Provisional	Combinations	Pending	2043
Provisional	Neuropsychiatric Indications	Pending	2043
Provisional	Other Diseases	Pending	2042
PCT	Brain infections	Pending	2042
PCT	Use of mechanism of action	One patent granted	2038
PCT	Acute neurodegenerative injuries	Multiple patents granted	2036
PCT	Chronic neurodegenerative diseases	Multiple patents granted	2031

SENIOR MANAGEMENT TEAM



Maria L. Maccecchini,PhD Founder, President & CEO

- Founded Annovis May 2008 to develop better therapeutics for neurodegeneration
- Founder and CEO of Symphony
 Pharmaceuticals/Annovis, a biotech company that sold in 2001 to Transgenomic
- GM of Bachem Bioscience, the US subsidiary of Bachem AG, Switzerland
- Postdocs at Caltech and Roche Institute
- · PhD in biochemistry, Biocenter of Basel
- Two-year visiting fellowship at
 The Rockefeller University



Henry Hagopian, MBA Chief Financial Officer

- Over 30 years in corporate finance, accounting, treasury, capital raising in public/private companies
- Former, Sr. Vice President, Finance and Treasurer at Organogenesis.
- Assisted in raising several rounds of capital at ORGO in excess of \$ 310 million.
- 15 years in AT&T, Lucent, Circor Int'l
- MBA, MS, Boston College



Cheng Fang, PhD SVP, Research & Development

- Broad scientific knowledge and over a decade in neurodegenerative diseases
- Prior experiences, Clarivate Analytics, Coriell Institute for Medical Research
- Assistant Professor, Boston University, designed projects on prion disease and AD
- Ph.D. biology/neuroscience, Penn State
- BS, Biopharmaceutics, Nanjing University



Eve Damiano, MS, RAC SVP, Regulatory

- Over 35 years in the biotechnology sector, focusing on the definition and execution of regulatory strategies
- Has held various senior management positions at companies including Centocor, MedImmune, OraSure Technologies and Vicuron Pharmaceuticals
- track record in the definition and execution of regulatory strategies,
- · MS, Drexel University College of Medicine



Melissa Gaines, VP, Clinical Operations

- Accomplished clinical research professional with over 20 years' experience in academia, CROs and pharmaceutical companies
- Previously, Sr. Director, Clinical Operations for Worldwide Clinical Trials
- Over a decade of experience at INC Research
- Demonstrated proven success in leading crossfunctional teams as well as driving operational success
- BA, Psychology Millersville University

SCIENTIFIC ADVISORY BOARD



Sidney Strickland, PhD, Chairman Vice President and Dean for Educational Affairs and Research Professor, Patricia and John Rosenwald Laboratory of Neurobiology and Genetics at Rockefeller University. Dr. Strickland's laboratory investigates how dysfunction of the circulatory system contributes to Alzheimer's and other

neurodegenerative disorders. He will serve as

the Chairman of Annovis Bio's SAB.



Jeffrey Cummings, MD
Dr. Cummings completed Neurology residency and
a Fellowship in Behavioral Neurology at Boston
University, Massachusetts. US training was followed by a Research Fellowship in Neuropathology and Neuropsychiatry at the National Hospital for Nervous Diseases, London, England. Dr. Cummings was formerly Professor of Neurology and Psychiatry, Director of Alzheimer's Disease Research and Director of the Center for Neurotherapeutics at UCLA. He was Director of the Cleveland Clinic Lou Ruvo Center for Brain Health in Las Vegas, Cleveland and Florida.

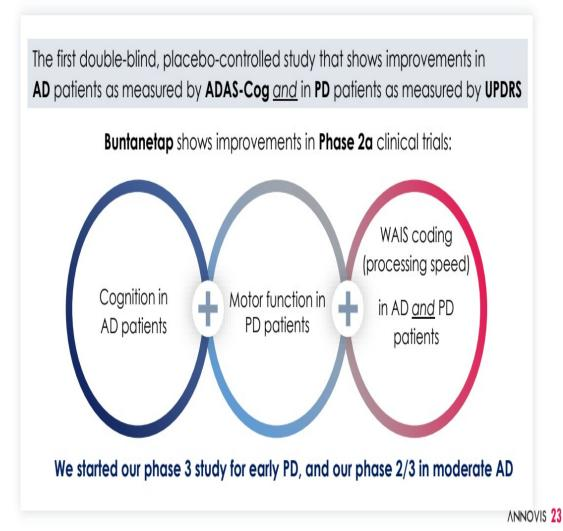


Gregory Petsko, PhDDr. Petsko is a member of the National Academy of Sciences, the National Academy of Medicine, the American Academy of Arts and Sciences and the American Philosophical Society. His research interests are directed towards understanding the biochemical bases of neurological diseases like Alzheimer's, Parkinson's, and ALS discovering treatments (especially by using structure-based drug design), that could therapeutically affect those biochemical targets, and seeing any resulting drug candidates tested in humans. He has also made key contributions to the field of protein crystallography.



KEY TAKEAWAYS

Annovis has a novel approach to address AD and PD





Improves **THE FLOW** of Axonal Transport in Alzheimer's Disease and Neurodegeneration


Symbol: ANVS (NYSE)

CONTACT US

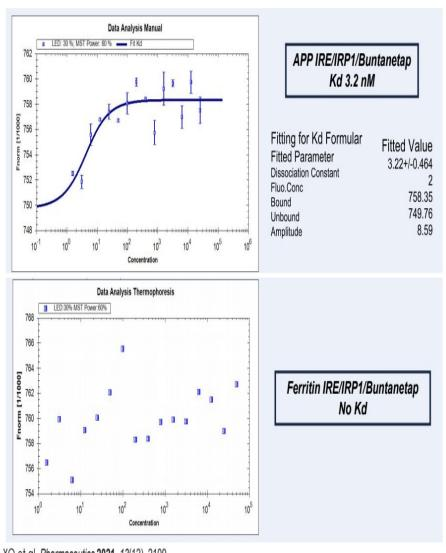
1055 Westlakes Drive Suite 300 Berwyn, PA 19312 +1 (610) 727-3913 info@annovisbio.com

Investor Relations:
Chris Calabrese
+1 (917) 680-5608
ccalabrese@lifesciadvisors.com
Kevin Gardner
+1 (617) 283-2856
kgardner@lifesciadvisors.com
LifeSci Advisors, LLC

www.annovisbio.com



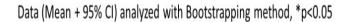
IRE to IRP1 BINDING IS **SPECIFIC FOR** mRNAs CODING FOR **NEUROTOXIC PROTEINS**

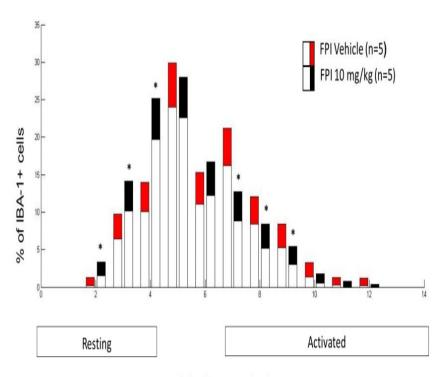


Buntanetap binds specifically to the APP IRE, but not to the ferritin IRE

Chen XQ et al, Pharmaceutics 2021, 13(12), 2109

INHIBITS MICROGLIA ACTIVATION IN RAT BRAIN





 $\label{eq:microglial} \begin{tabular}{ll} Microglial Cell Diameter (μm) \\ ANVS401 increases the number of resting microglia and reduces the number of activated microglia – it reduces inflammation \\ \end{tabular}$

UCLA, Marie-Francoise Chesselet and David Hovda's lab