


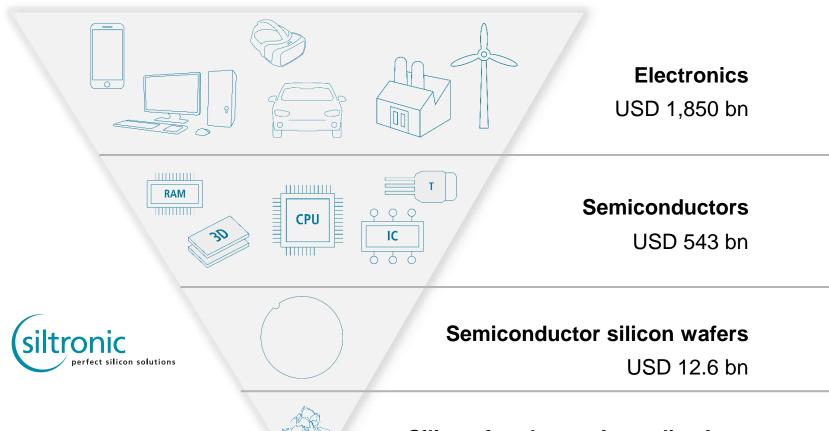
Siltronic AG Investor Presentation – Q1 2022

May 10, 2022



# Electronics value chain continued to grow in 2021

Increasing demand for electronic devices and new applications drive semiconductor growth, which in turn fuels silicon demand



Silicon for electronic applications

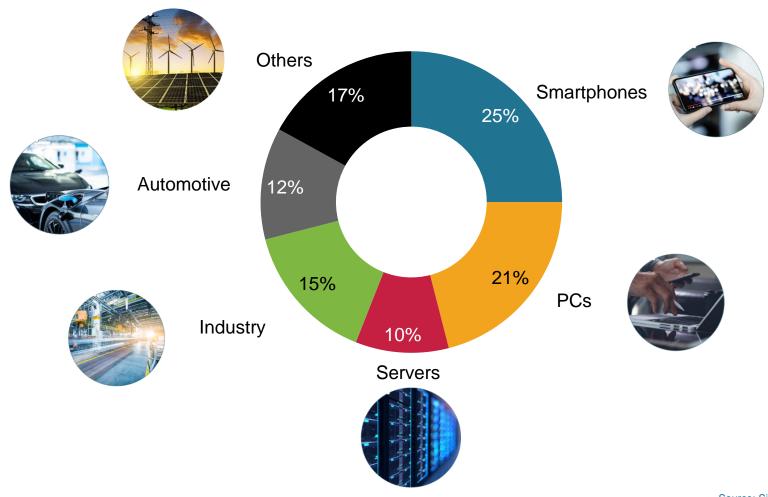
USD 1.5 bn

Sources: IC Insights, WSTS, SEMI SMG, Siltronic Marketing



# Digitalisation continues to drive wafer demand

## 2021 Silicon Wafer Demand by End Markets in % of wafer area



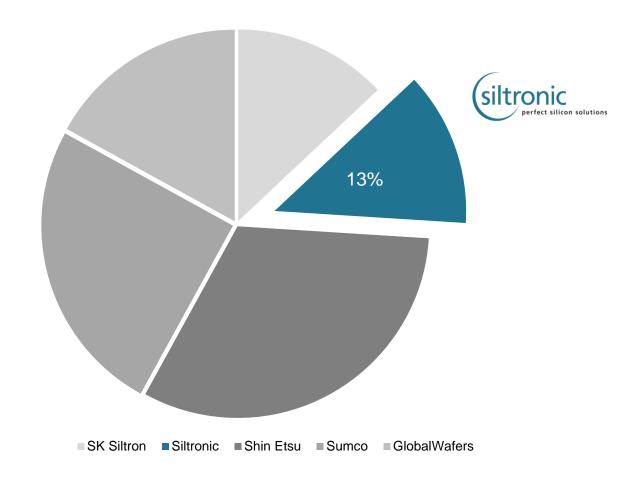
Source: Siltronic Marketing April 20225

Images: coolhand118/stock.adobe.com, tippapatt/stock.adobe.com, monsitj/stock.adobe.com, Wellnhofer Designs/stock.adobe.com, 安琦 王/stock.adobe.com, AdobeStock\_10158029




# Consolidated market with 5 major wafer manufacturers

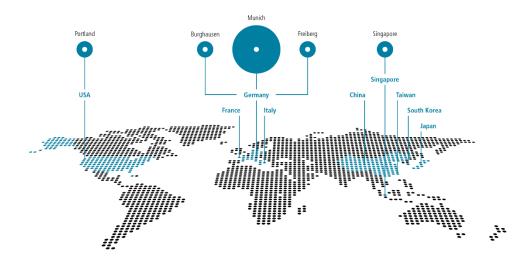
## Top 5 wafer producers serve more than 90% of the market across all diameters



Sources: Siltronic, SEMI SMG



## Siltronic at a glance





4 world-class production sites



~ 4,100 employees



global scale and reach



50+ years of history in silicon technologies

## **Key financial figures 2021**

▶ Sales: EUR 1,405.4 million

▶ EBITDA: EUR 466.4 million

▶ EBITDA margin: 33.2%

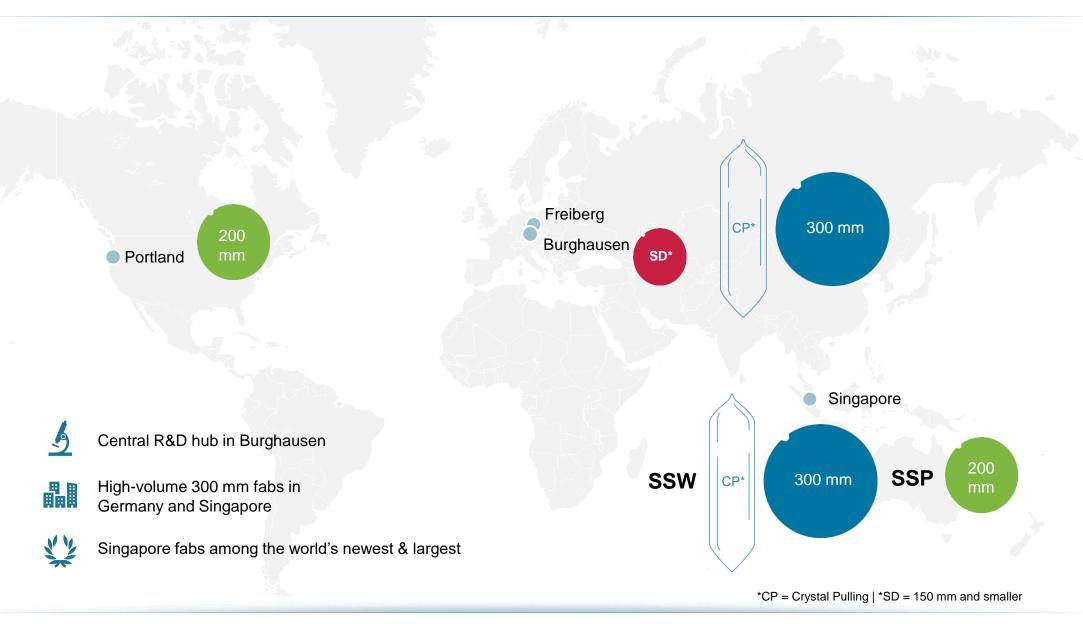
▶ Net cashflow: EUR 1.7 million

▶ Net financial assets: EUR 572.9 million



= Production sites, Headquarter in Munich

# International manufacturing network supports strong market position and business focus





# A broad product portfolio covers standard and leading-edge requirements of the customers

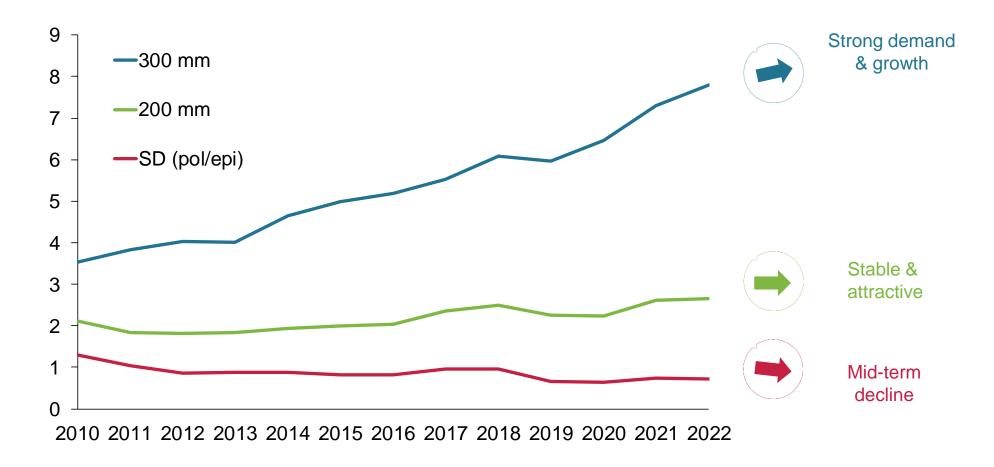


Note: CZ: Czochralski crystal growing, FZ: float zone technology



# Siltronic is focused on growing 300 mm and attractive 200 mm business.

## Development of Total Wafer Demand per Diameter, in mn 300 mm equivalents per month



Source: SEMI up to Jan 2022

# Top technology position complemented with a high level of quality

## A leading position in wafer technology

- First supplier to ship 300 mm wafers
- Development of 3 nm design rule started in 2019 (commercialization expected to start in 2022)
- Concurrently optimizing on 50+ wafer parameters of each design rule
- Single wafer traceability for 300 mm
- Standardized processes across sites enabling "copy exactly" at product level

### **R&D expenditure**, in EUR million (% of sales)





>400 engineers worldwide



Approximately 1,870 pending and active patents in almost 360 patent families\*

# Quality awards from several top semiconductor customers received over the years



\*as of December 31, 2021



## Expansion projects are proceeding according to plan





Siltronic AG – Investor Presentation Q1 2022

## FabNext in Singapore



Project timeline and budget on track



Customer LTAs with pre-pay in place for 80 % of FabNext capacity throughout the ramp phase



First shipments to customers in early 2024

## New crystal pulling hall in Freiberg



Project is proceeding well



Construction on track for completion in late 2022

Top: FabNext construction in Singapore, bottom: CZ expansion in Freiberg

May 10, 2022



Source: Siltronic AG

# Siltronic Fab Next at Group site in Singapore

#### Fab Next

- most modern and cost-efficient 300 mm fab
- construction well on track
- first wafers out in 2024
- R&D hub Burghausen will support expansion on technology topics

## Investment rationale

- very strong market demand
- customer capacity expansion plans cannot be supported by existing wafer capacity
- plan to secure substantial part of additional capacity by LTAs with prepayments

## Capex

- capex of around EUR 2 bn until end of 2024
- high up-front for plant buildings and facilities
- financing based on cash, cash flow, customer pre-payments, and loans/bonds on a manageable scale

# Cost-competitiveness a pre-requisite in the wafer industry

## **Major cost items**



Labor



**Supplies** 



Depreciation

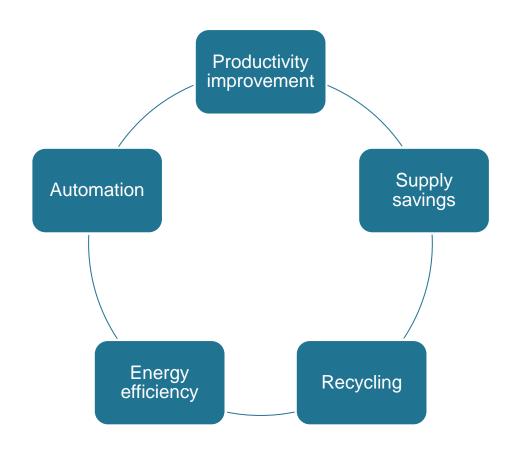


Energy



Polysilicon

Continuous cost roadmaps to counter unit cost increases



# Our objectives and values

#### **Partners**

Together with our customers and suppliers we build a winning network to create mutual, enduring value

#### **Capabilities**

Be one generation ahead – we enable innovation at our customers

## Sustainability

We act as a good
"Corporate Citizen" and
fully compliant with all
applicable regulations.
Part of our sustainability
strategy are initiatives
to anchor CSR even
more in the company

## **Efficiency**

Be a highly efficient, lean and fast moving organization driven by continuous improvement

#### Quality e commi

We are committed to perfection in processes, products, organization and cooperation in order to to consistently fulfill our customer expectations

#### **People**

Diversity and respect are key. We promote strengths of people and expect a sense of responsibility and performance development. Occupational safety is a top focus

#### Growth

We continuously increase our company value by at least growing with the market



**Profit** 

We aim for

profitability above

industry average

and positive cash

flow across all

market cycles

# Strategy based on four pillars

# Continuously increasing the value for our stakeholders



#### Grow

by optimizing product mix and increase capacities when needed





#### **Ensure**

top technology position & highest quality



## **Improve**

financial performance & cash flow



#### **Execute**

cost reduction roadmaps & debottlenecking concepts

Optimize returns, stay ahead in technology and grow with the market

## **Overview Financials**

Adjusted financial figures (EUR million)	2017	2018	2019	2020	2021
Sales	1,177.3	1,456.7	1,270.4	1,207.0	1,405.4
EBIT	235.7	497.7	298.3	192.2	316.9
EBIT margin in %	20.0	34.2	23.5	15.9	22.5
EBITDA	353.1	589.3	408.7	332.0	466.4
EBITDA margin in %	30.0	40.5	32.2	27.5	33.2
Earnings per share	6.20	12.40	7.52	5.36	8.44
Capex	123.2	256.9	363.0	187.6	426.6
Free cash flow <sup>1</sup>	169.6	416.4	36.4	32.0	108.6
Net cash flow <sup>1</sup>	124.8	240.4	81.3	77.4	1.7
Dividend <sup>2</sup>	75.0	150.0	90.0	60.0	90.0

<sup>1</sup> In 2018, Siltronic started reporting the key figure "net cash flow" instead of "free cash flow". Net cash flow represents free cash flow without the time shifts created by inflow and return of customer prepayments which, due to the size, impairs the meaningfulness of free cash flow.

May 10, 2022



<sup>2</sup> Proposed dividend for 2021

# **Key investment highlights**

#### **Market Position**

 Strong market position in the semiconductor and wafer industry



#### Customers

 Supplier to all top 20 silicon wafer consumers



#### **Products**

 High-quality wafers made of hyper pure silicon



## Strategy

Best-in-class technology and quality



#### **Financials**

 Profitable sales increase and ongoing efficiency improvement



## Management

 Experienced management team and highly skilled workforce

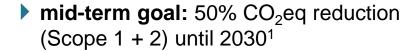






# Siltronic Climate Action Program - aligned with Paris agreement to limit global warming to 1.5°C

▶ Siltronic commits to Science Based Target initiative to limit global warming to 1.5°C:



long-term goal: net zero until 2045



Energy efficiency

Own generation of renewable energy

Purchasing renewable energy



Reduce specific energy consumption by 20%<sup>1</sup>



Increase waste recycling by 25%<sup>1</sup>



Reduce specific water usage by 20%<sup>1</sup>



Increase water recycling by 25%1



Reduce specific greenhouse gas emissions by 50%<sup>2</sup>





<sup>1)</sup> base year 2015 2) base year 2021

## Siltronic enables technologies for a sustainable future

### **Resource efficency**

Innovation driver for environmentally friendly and resource-saving technologies

Industrial automation and smart factories

Increasing wafer content



- > Raw materials
- Energy consumption
- → Water recycling
- Emissions

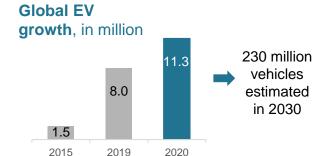
## Sustainable mobility

Reduction of transport emissions and carbon footprint to achieve climate targets

Increasing safety and efficiency

EV's with substantially higher wafer content

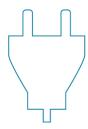




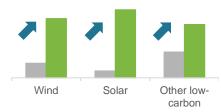
### Clean energy

Wafers as a foundation for semiconductors enable clean, renewable energy sources and improving energy efficiency

Renewable energy needs more and more wafer content



**Change in global electricity**, 2000 - 2019 vs. 2019 - 2040



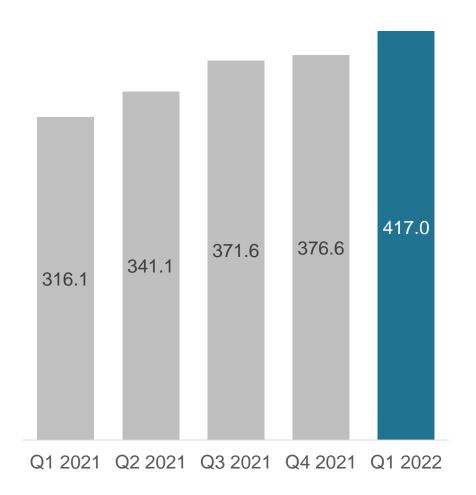
Source: IEA Global EV Outlook 2021; IEA 2020 World Energy Outlook





# Strong sales growth driven by significantly higher ASP

## Sales, in EUR m



Ø FX rates	Q1/21	Q2	Q3	Q4	Q1/22
EUR / USD	1.21	1.21	1.18	1.14	1.12
EUR / JPY	128	132	130	130	130

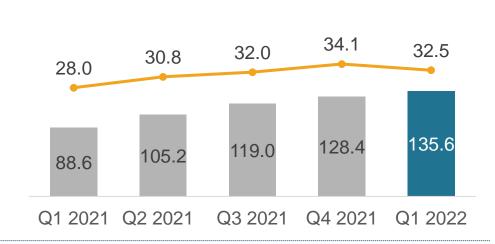
#### **Comments**

- Wafer area sold only slightly up q-o-q
- ASP significantly up q-o-q
- Favorable FX q-o-q

# **Higher COGS due to inflation**



### Gross profit, in EUR mn / Gross margin, in %



Selling, R&D and admin expenses, in EUR mn

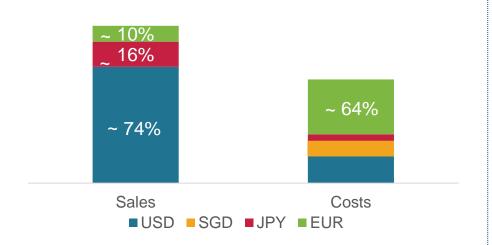
#### **Comments**

- ▶ COGS up y-o-y
  - Slightly higher wafer area sold
  - ▶ Higher costs, especially for electricity and supplies
  - FX effects
- Gross margin was burdened q-o-q due to unit cost increases



# High US-Dollar and Japanese Yen exposure

## FX exposure, in %



### **FX** sensitivity

	Sales	EBITDA Unhedged
1 USD-/SGD-cent change	~ EUR 10.5 mn	~ EUR 7.5 mn
1 JPY change	~ EUR 2.0 mn	~ EUR 1.7 mn

# Other currency effects (mostly hedging), in EUR mn

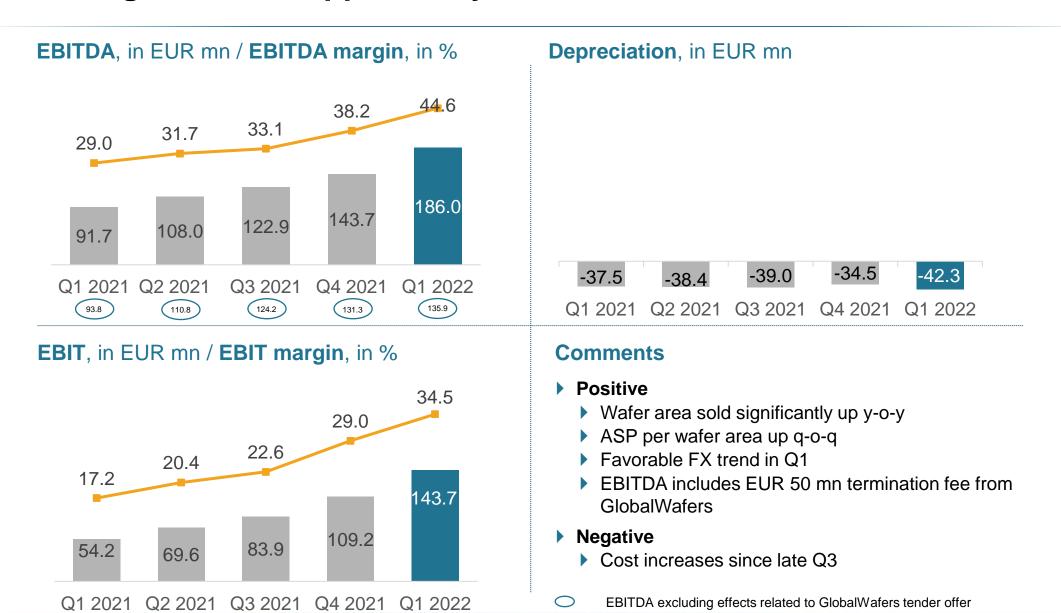


#### **Comments**

- Weaker Euro q-o-q in Q1
- High exposure to USD (higher sales) and SGD (higher cost)
- ▶ USD invoicing close to 75%
- Tailwind on top line
- Negative hedging result in Q1

Q1 2021 Q2 2021 Q3 2021 Q4 2021 Q1 2022

# Strong EBITDA, supported by the termination fee

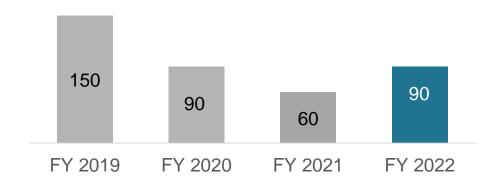


# Net profit of EUR 114.8 million in Q1 2022





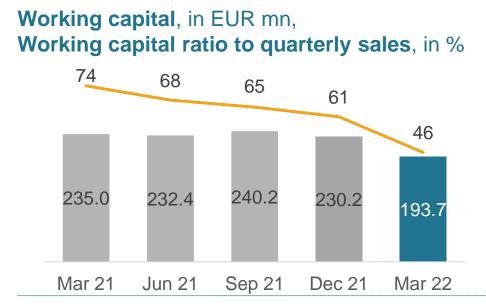
## Dividend payment, in EUR mn

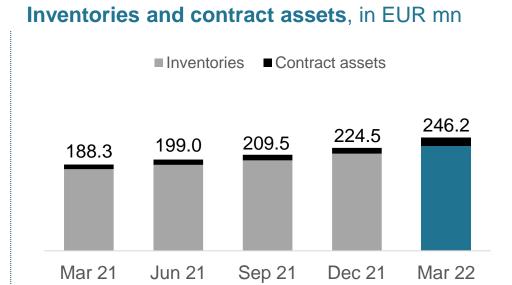


#### **Comments**

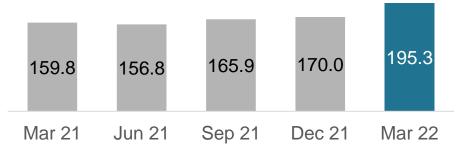
- Higher tax rate in Q1: Break fee fully taxable in Germany
- Net profit of EUR 114.8 mn in Q1 2022; thereof EUR 105 mn attributable to Siltronic shareholders
- Dividend of EUR 3.00 per share = EUR 90 mn dividend payout in May 2022

# Increased trade liabilities (high Capex) reduce working capital

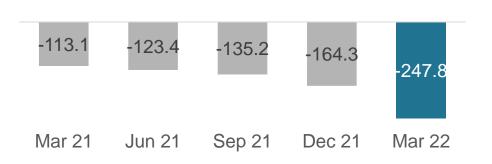




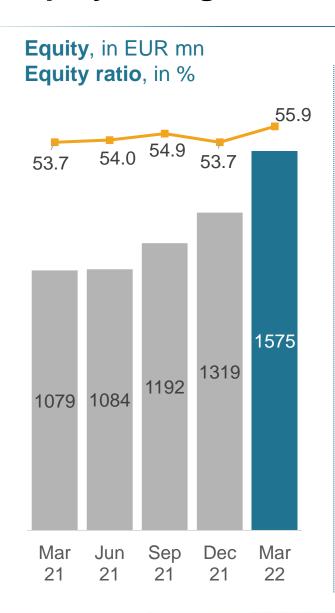


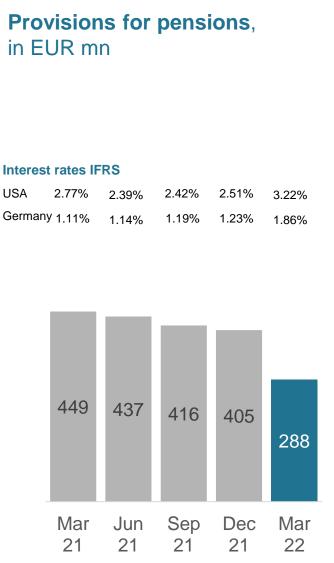


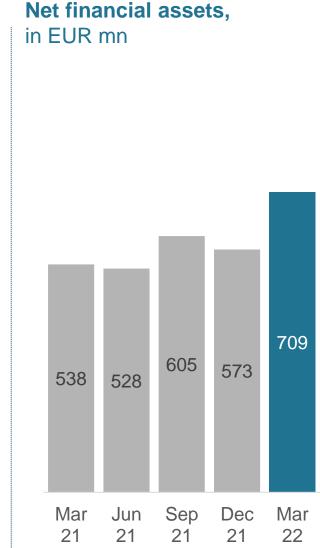
Trade liabilities, in EUR mn



# Equity ratio grew to 56%, strong increase in net financial assets

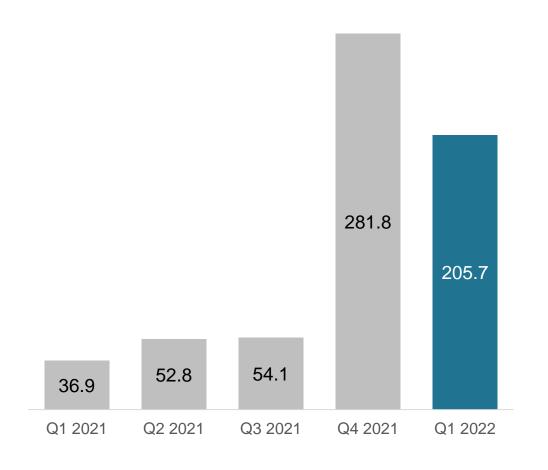






# High CAPEX in Q1 mostly related to expansion projects

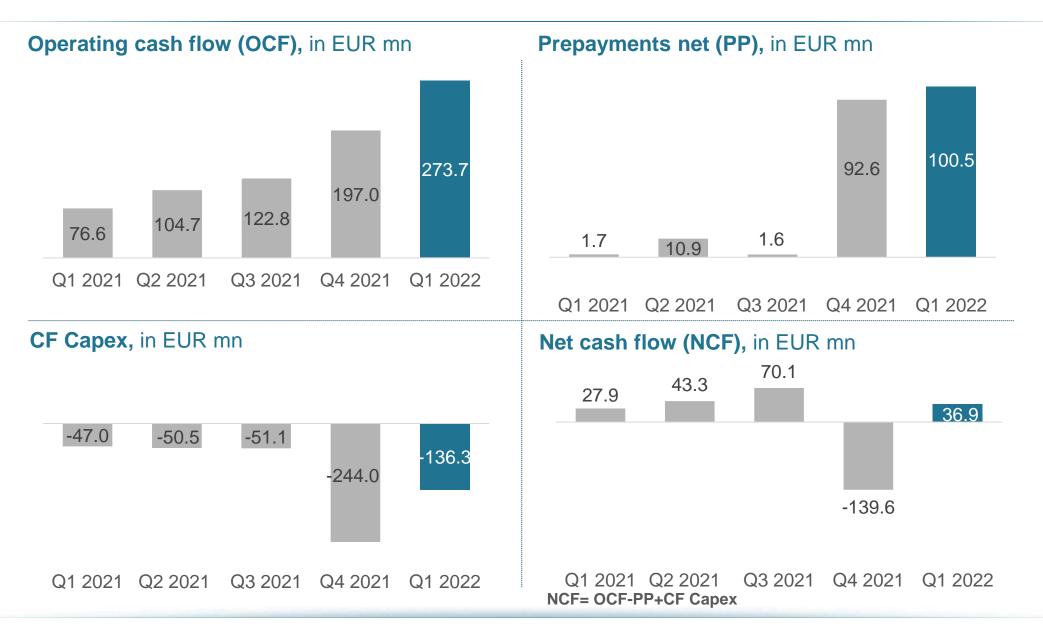
### Investment, in EUR m



#### **Comments**

- Capex guidance 2022 EUR 1.100 mn
- Project-related high capex in Q1 2022
  - major share of capex allocated to FabNext
  - 300 mm epi capacity
  - capabilities for future design rules
  - expansion of crystal pulling hall in Freiberg
- Higher Capex expected in Q2-Q4

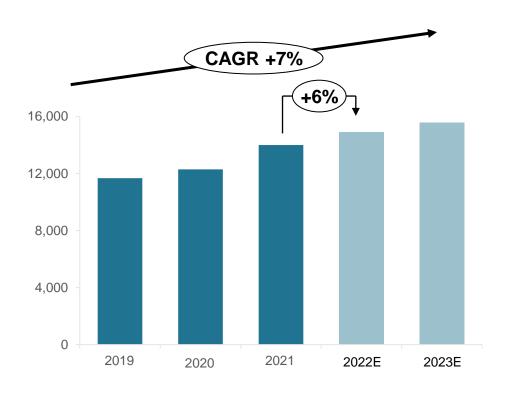
# Strong OCF, Net cash flow in line with expectation





# Siltronic's strategy is aligned with global demand growth

# Expected Global Silicon Wafer Area Demand in mn inch<sup>2</sup>



# Silicon demand growth in advanced technologies



Innovation to keep top position in leading-edge technology



Efficiency programs and cost roadmaps



Smooth execution of expansion projects

Source: Siltronic Marketing, SEMI SMG forecast for 2022 and 2023;

# Siltronic Outlook 2022 (unchanged, as of March 9, 2022)

Sales	- 15 to 22 percent increase
EBITDA margin	<ul> <li>increase to 34 to 37 percent (incl. termination fee)</li> </ul>
Depreciation	- around EUR 185 mn
EBIT	<ul><li>significant increase</li></ul>
Tax rate	<ul><li>between 10 to 15 percent</li></ul>
CapEx	around EUR 1,100 mn (2/3 allocated to the construction of FabNext)
Net cash flow	significantly negative due to high investments
Earnings per share	<ul><li>significant increase</li></ul>

## **Contact and Additional Information**

#### **Issuer and Contact**

Siltronic AG Einsteinstraße 172 D-81677 München

**Investor Relations:** 

Dr. Rupert Krautbauer

email: investor.relations@siltronic.com

Tel. +49 89 8564-3133

#### **Additional Information**

ISIN: DE000WAF3001

WKN: WAF300

Deutsche Börse: WAF

Listing: Frankfurt Stock Exchange

**Prime Standard** 

#### **Financial Calendar 2022**

Q2 Interim Report July 29, 2022

Q3 Quarterly Statement October 28, 2022







## **Disclaimer**

The information contained in this presentation is for background purposes only and is subject to amendment, revision and updating. Certain statements contained in this presentation may be statements of future expectations, future financial performance and other forward-looking statements that are based on management's current views and assumptions and involve known and unknown risks and uncertainties. In addition to statements which are forward-looking by reason of context, including without limitation, statements referring to risk limitations, operational profitability, financial strength, performance targets, profitable growth opportunities and risk adequate pricing, words such as "may", "will", "should", "expects", "plans", "intends", "anticipates", "believes", "estimates", "predicts", "continue", "projects" or "seeks", "potential", "future", or "further" and similar expressions may identify forwardlooking statements. By their nature, forward-looking statements involve a number of risks, uncertainties and assumptions which could cause actual results or events to differ materially from those expressed or implied by the forward-looking statements. These include, among other factors, changing business or other market conditions, currency and interest fluctuations, introduction of competitive products, poor acceptance of new products and services, change of the corporate strategy and the prospects for growth anticipated by the management. These and other factors could adversely affect the outcome and financial effects of the plans and events described herein. Statements contained in this presentation regarding past trends or activities should not be taken as a representation that such trends or activities will continue in the future. Siltronic AG does not undertake and does not intent to undertake any obligation to update or revise any statements contained in this presentation, whether as a result of new information, future events or otherwise. In particular, you should not place any reliance on forwardlooking statements which speak only as of the date of this presentation.





# SILTRONIC AG | Einsteinstr. 172

81677 Munich Germany