

**Armin Papperger, CEO Dagmar Steinert, CFO** 

March 14, 2024





#### **Disclaimer**

This presentation contains "forward-looking statements" within the meaning of the US Private Securities Litigation Reform Act of 1995 with respect to Rheinmetall's financial condition, results of operations and businesses and certain of Rheinmetall's plans and objectives. These forward-looking statements reflect the current views of Rheinmetall's management with respect to future events.

In particular, such forward-looking statements include the financial guidance contained in the outlook.

Forward-looking statements are sometimes, but not always, identified by their use of a date in the future or such words as "will", "anticipates", "could", "may", "should", "expects", "believes", "intends", "plans" or "targets". By their nature, forward-looking statements are inherently predictive, speculative and involve risk and uncertainty because they relate to events and depend on circumstances that will occur in the future. There are a number of factors that could cause actual results and developments to differ materially from those expressed or implied by these forward-looking statements. In particular, such factors may have a material adverse effect on the costs and revenue development of Rheinmetall. Further, the economic downturn in Rheinmetall's markets, and changes in interest and currency exchange rates, may also have an impact on Rheinmetall's business development and the availability of financing on favorable conditions. The factors that could affect Rheinmetall's future financial results are discussed more fully in Rheinmetall's most recent annual and quarterly reports which can be found on its website at www.rheinmetall.com.

All written or oral forward-looking statements attributable to Rheinmetall or any group company of Rheinmetall or any persons acting on their behalf contained in or made in connection with this presentation are expressly qualified in their entirety by factors of the kind referred to above. No assurances can be given that the forward-looking statements in this presentation will be realized. Except as otherwise stated herein and as may be required to comply with applicable law and regulations, Rheinmetall does not intend to update these forward-looking statements and does not undertake any obligation to do so.

This presentation does not constitute an offering of securities or otherwise constitute an invitation or inducement to any person to underwrite, subscribe for or otherwise acquire or dispose of securities in Rheinmetall AG or any of its direct or indirect subsidiaries.

Rheinmetall AG and its affiliates are neither associated with nor provide any support to American Depository Receipts programs (ADR) or comparable offerings or investment schemes related to shares in Rheinmetall AG in the United States of America or any other jurisdiction. Therefore, neither Rheinmetall AG nor any of its affiliates has and or will accept any responsibility or liability whatsoever in relation to such ADR programs or comparable investment schemes.

Please note that all figures in this presentation have been rounded on a standalone basis. This can result in minor differences when adding figures together or calculating % shares.

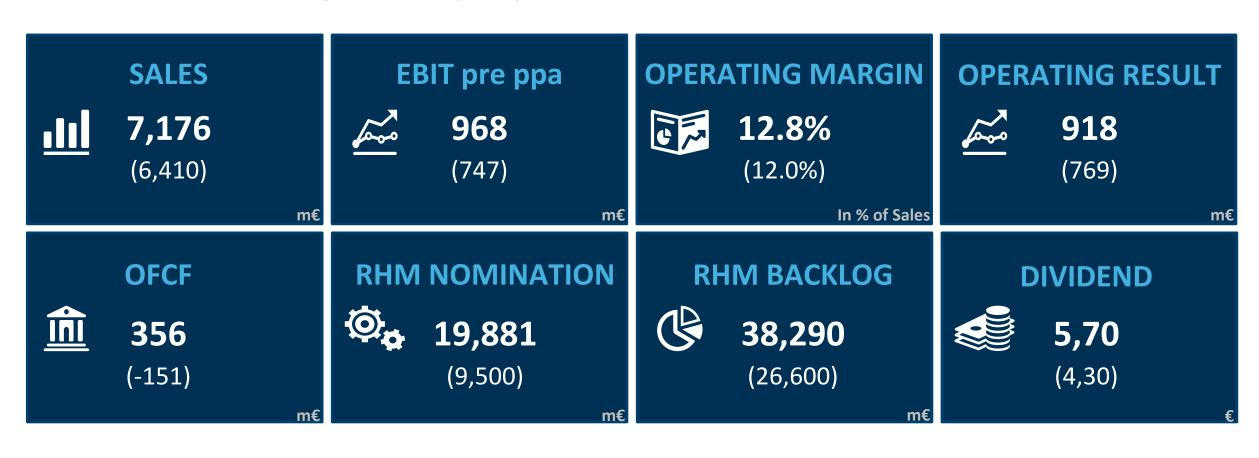


# Securing tomorrow Tensions are increasing globally





## All 2023 financials significantly improved






#### Germany's defence spending expected to achieve 2% target in 2024

"We Europeans must take much greater care of our own security, now and in the future."

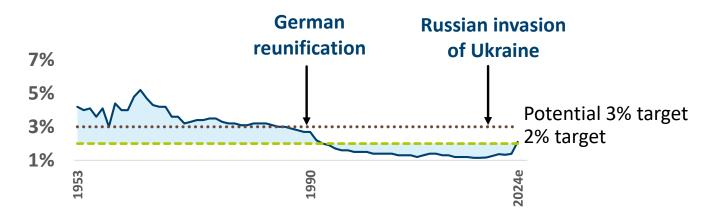
"However, this also means that we have to do everything we can to ensure that the skills and competencies we need for this are present and available."

**Olaf Scholz, German Chancellor** 



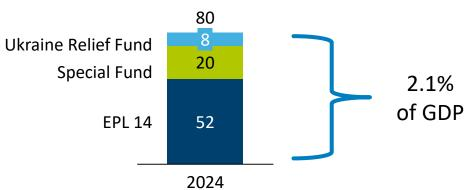
#### German defence spending

as % of GDP per year



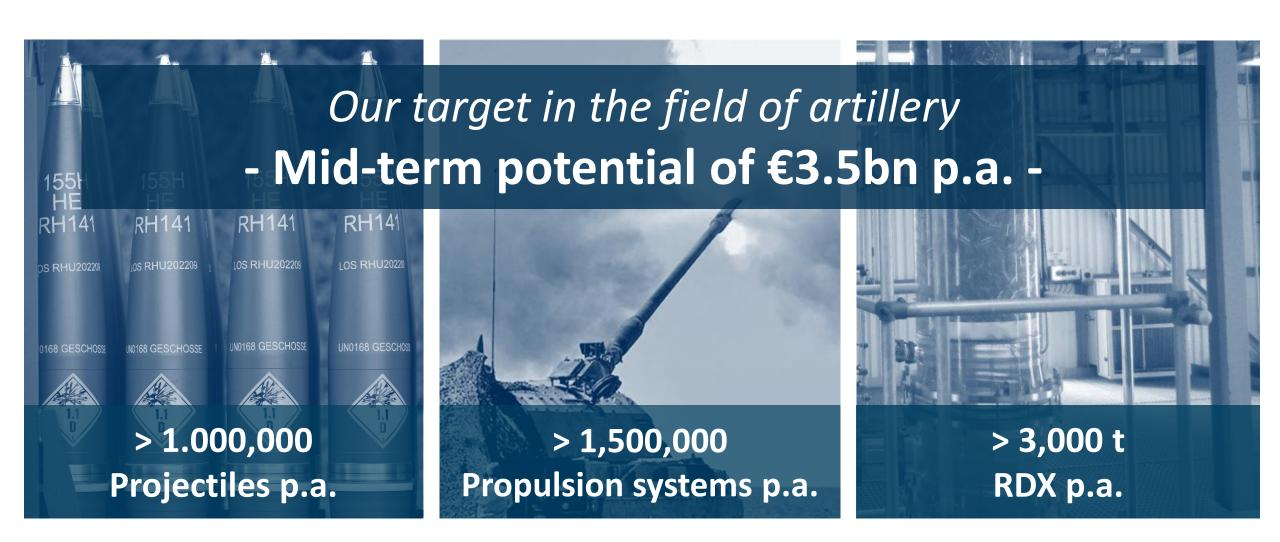
#### German defence spending based on three pillars

in €bn





#### Rheinmetall invests in securing national autonomy and supply security





#### Rheinmetall increases ammunition capacity on a global scale

# Rheinmetall Waffe Munition Unterlüß (GER)

- Construction of an artillery production facility for 200.000 rounds p.a.
- 1,900 tons of explosives, 3,000 rocket engines and warheads
- Optional: construction of linters production

#### Rheinmetall Nitrochemie (GER)

Capacity increase powder

#### **Rheinmetall Expal Munitions (ESP)**

Capacity increase

#### **Rheinmetall Denel Munition (ZAR)**

Capacity increase

#### Lithuania\*

Construction of artillery production

# Ukraine competence center for ammunition

- MoU signed in Feb. '24
- Capacity increase

# Rheinmetall Hungary Munitions (HUN)

Construction of ammunition production incl. RDX

#### Romania\*

Capacity increase powder

#### **Rheinmetall Nioa Munitions (AUS)**

Capacity increase

Rheinmetall Italia (ITA)

Capacity increase





#### Strong commitment to accelerate 155mm production

"If you want **peace**, you have to **successfully deter potential aggressors**." ... "This is the only way to achieve our goal of making
the **Bundeswehr** one of **the most capable conventional armed forces** in Europe once again." Olaf Scholz, German Chancellor



- €300m total investment in Unterlüß, Germany
- Capacity for 200,000 long-range artillery shells p.a., 1,900
   tones of explosives as well as rocket motors and warheads
- Start of production early 2025





#### **Entering a new field of long-range rocket artillery**

- New plant in Unterlüß: Production of 3,000 rocket engines and other components
- South Africa and Spain with many years of technological expertise
- Long-term high demand for long-range artillery;
  - Europe (excluding Poland and Ukraine): 35-50k missiles
  - Ukraine: up to 10k missiles



Our target in the field of rocket artillery

- Mid-term sales potential of €1-1.5bn p.a. -



#### Need for mid-caliber ammunition strongly increases

- American Rheinmetall offers 25mm for F-35
- New plant in Hungary under construction
- Plant in Australia established
- Capacity expansion planned in:
  - Switzerland
  - Spain
  - Unterlüß



# Our target in the field of mid-cal ammunition

- Mid-term sales potential of €800m p.a. -



## More tank ammunition and development of next generation gun systems

- Market launch of the latest generation of 120mm KE combat ammunition
- Expansion of production capacities for 120mm combat and training ammunition
- Investment in the development of automated weapon systems as main armament for main battle tanks
- Development of the future gun system in 130mm caliber for the next generation battle tank





# Our target in the field of tank ammunition

- Mid-term sales potential of €1bn p.a. -



#### Innovations and new air defence applications drive demand

- Market launch of a 40mm MV weapon as Squad Support Weapon and a new type of combat ammunition with airburst capability
- Market entry of a 40mm High Velocity Munition with Airburst function
- Short-term investments in production capacities in Europe to meet the growing demand for combat ammunition for drone defence







# Our target in the field of infantry ammunition

- Mid-term sales potential of €300-400m p.a. -



## Investing in powder production is the key enabler

- Powder is one of the key technologies
- Rheinmetall plants in Aschau (Germany), South Africa and Spain
- Additional plant in Unterlüß planned
- Rheinmetall is in the process of potentially tripling its powder capacities
- Total powder capacity of up to 11,000 tons









## High demand for battle tanks and modernization of existing systems

- Rheinmetall is an essential player in all current projects:
  - Challenger 3
  - Panther KF51
  - Main Ground Combat System
  - Leopard 2 Upgrade\*
  - Leopard 3\*
  - European Defence Fund studies



# Our target in the field of main battle tanks

- Mid-term sales potential of €2bn p.a. -



# Securing tomorrow Increasing demand for high mobility

#### Tracked IFV:

- Lynx:
  - Serial production in Hungary
  - Final round in the XM30 (USA)
- Puma:
  - Addtl. Pumas for German Bundeswehr (2. lot)





#### **New 4x4 platform Caracal:**

 Contract with Germany, the Netherlands and Ukraine

#### Wheeled IFV:

- Heavy weapon carrier
- Boxer for German mobile gun-based air defence





# Our target in the field of IFV and 4x4

- Mid-term sales potential of €2bn p.a. -



#### Strategic acquisition in Romania opens new potential



- Strategic step: Rheinmetall acquires a 72.5% majority stake in Automecanica SRL, Mediaș/Romania
- Annual sales potential of ~ €300m
- "Rheinmetall Automecanica" is an excellent strategic fit to our Vehicle Systems division, with expected closing in Q2 2024
- Portfolio expansion includes truck bodies, trailers and integration of the existing service center for tactical vehicles







#### Our trucks form the logistical backbone of the Bundeswehr

- Capacity increase to 4,500 vehicles p.a. in Vienna
- Truck call-offs directly from the special fund
- Rheinmetall MAN User Nations Group counts 10 nations worldwide





# Our target in the field of logistics

- Mid-term sales potential of €1.5bn p.a. (excl. USA) -



## Rheinmetall is the European V-SHORAD system house

- Market breakthrough for the Skyranger: series order from Germany (€595m) and Austria (mid three-digit million euro amount)
- European Sky Shield Initiative with 21 user countries
- Skynex system in use in Ukraine; generally elementary system for missile and drone defence
- Major European air defence orders from Austria,
   Romania and Hungary at the end of 2023





# Our target in the field of Air Defence

- Mid-term sales potential of €2.5bn p.a. (incl. Ammo) -



#### Growing importance of digitization over the mid-term

- Digitization of land based operations (D-LBO)
- Digitization of the Hungarian armed forces
- Tactical wide area network (TAWAN)
- Great potential in the air force sector
- Major opportunities in civilian "white" IT in addition to military "green" IT (Rheinmetall Dermalog SensorTec)





# Our target in the field of digitization

- Mid-term sales potential of €2bn p.a. -



#### Breakthrough in domain air: strategic partnership for F-35

- Up to 400 center fuselages to be produced in our new production facility in Weeze, Germany
- Cooperation with Northrop Grumman and Lockheed Martin
- Rheinmetall among the top five F-35 subcontractors
- Door opener for the dimension "air"



# Our target in the field of aviation

- Sales potential of €1bn p.a. -



#### **Great potential in the American defence market**

- IFV: American Rheinmetall Vehicles in prototype phase 3 and 4 of the XM30 program
- Replacement of > 4,000 Bradley IFV
- Final award decision in 2027



- Qualification of the new HX3 truck model
- Delivery of >40,000 trucks planned
- Already three prototypes handed over
- Final award decision in 2026







#### Successfully reshaping our civil portfolio

#### **Piston Disposal**

- Signing of small bore pistons completes our disposal process
- Closing large bore pistons:Q1 '23
- Riken JV closed Q2 '23
- All Shriram shares sold beginning of Feb. '24
- Closing small bore pistons:expected by end of Q1 '24



Sensor and Actuators

Materials and Trade

**Power Systems** 



# TAKING RESPONSIBILITY IN A CHANGING WORLD

We serve our customers

We are investing in new capacities

We empower governments to protect their populations from war and violence

We develop technologies to protect society and for a sustainable development

Our mission.

Our commitment.

Our purpose.

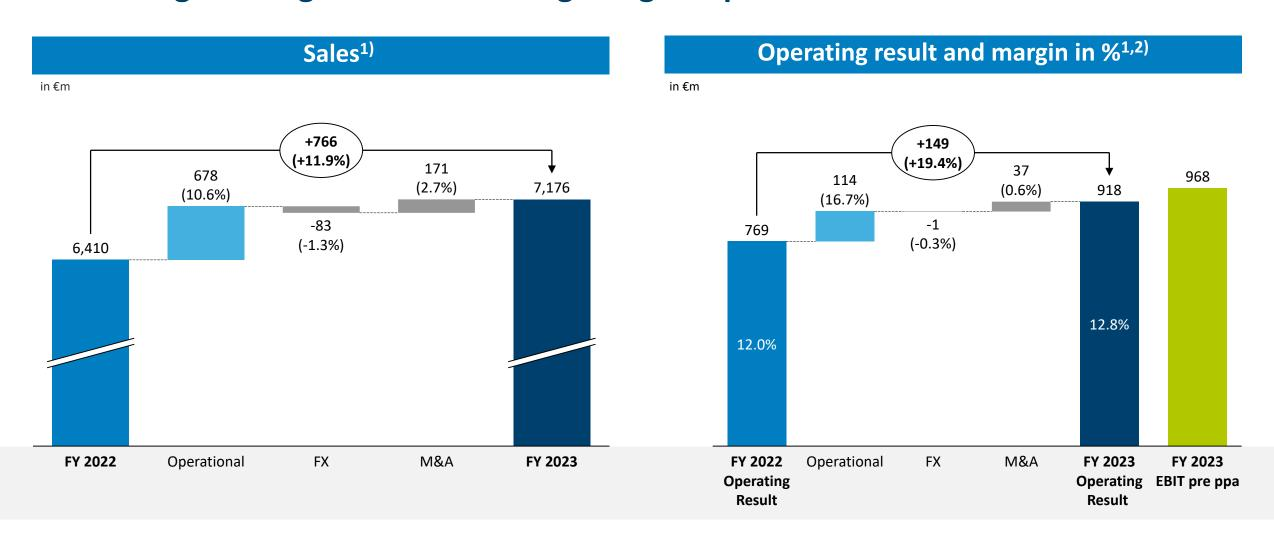






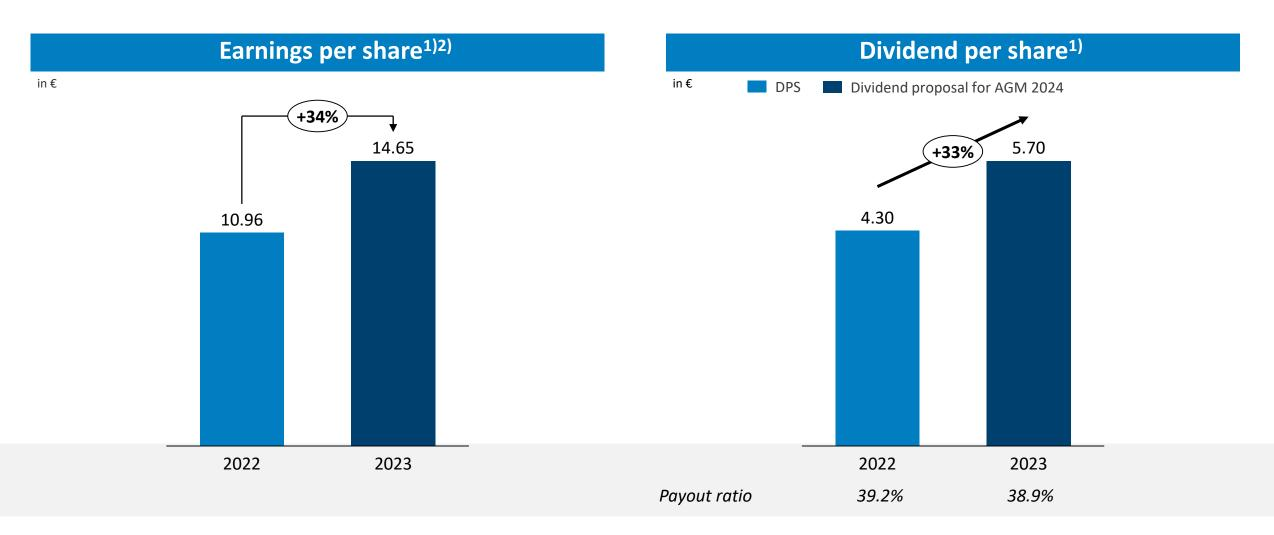
## Group Highlights: Key financial data

### Double-digit sales growth with strong margin expansion



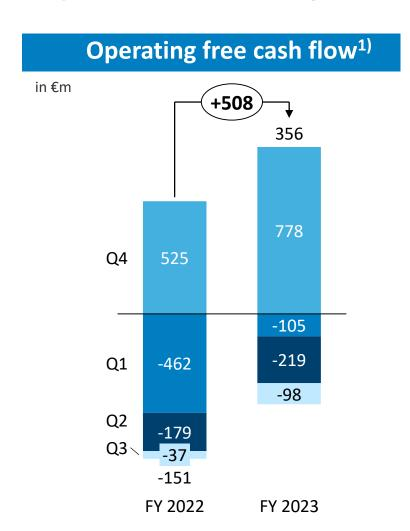


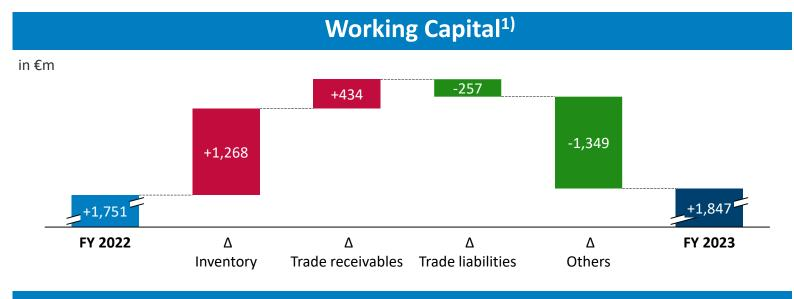
# Group Highlights: Key financial data **Dividend proposal on record high**





## Group Highlights: Key financial data Impressive Q4 cash generation





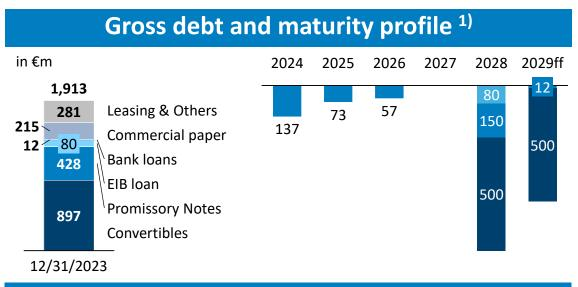
#### **Comments**

- Weapon and Ammunition and Vehicle Systems are the main drivers behind the inventory increase
- High inventory level to support 2024 growth
- Others mainly include customer prepayments

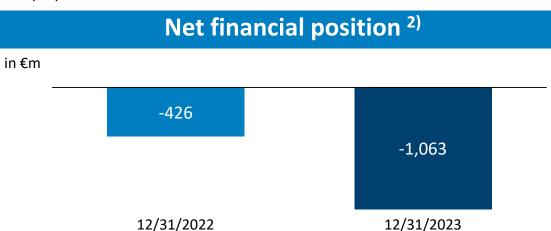


#### FY 2023: Balance Sheet

#### Balance sheet remains unleveraged and offers sufficient fire power



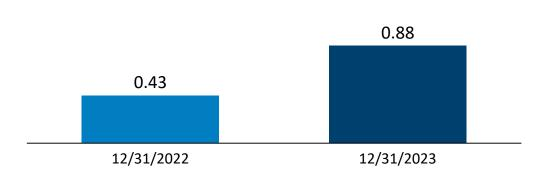




#### **Comments**

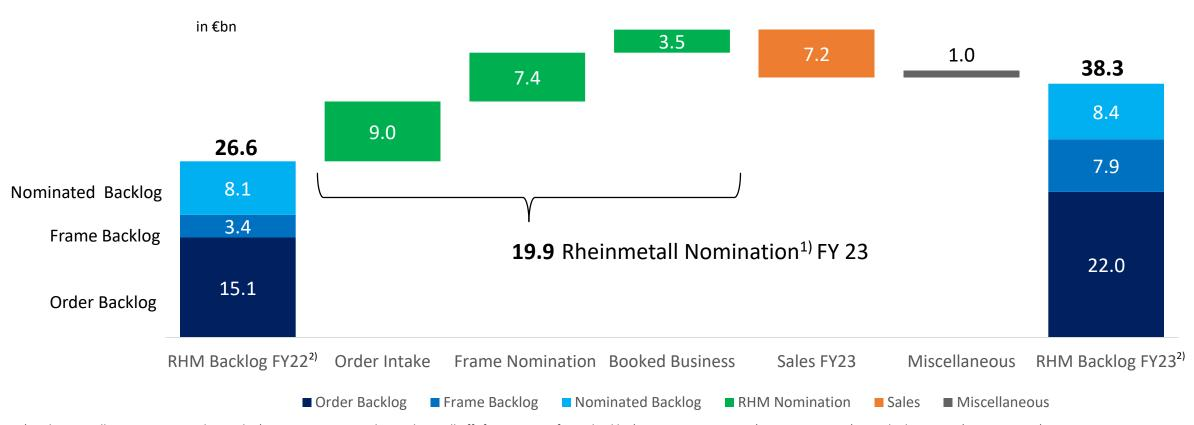
- Net Debt level reflects acquisition financing of Expal, positive EBITDA contribution of Expal considered since acquisition (08/2023)
- Cash position of €850m per end of Q4
- Undrawn cash credit lines of €1.1bn per end of Q4







#### Record RHM Nomination lifts RHM Backlog close to €40bn

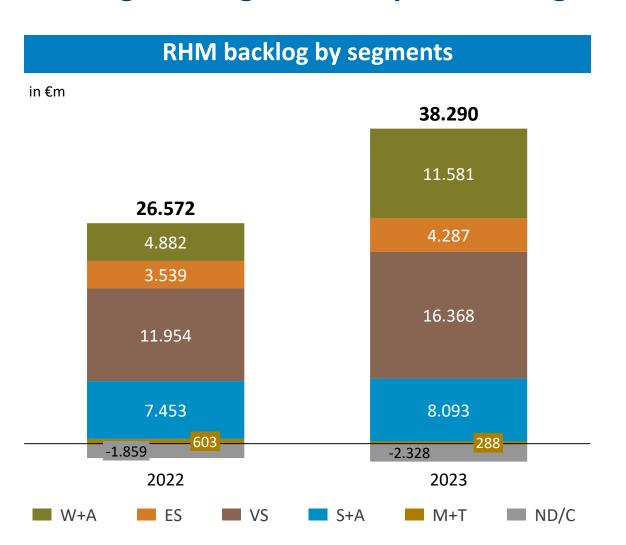


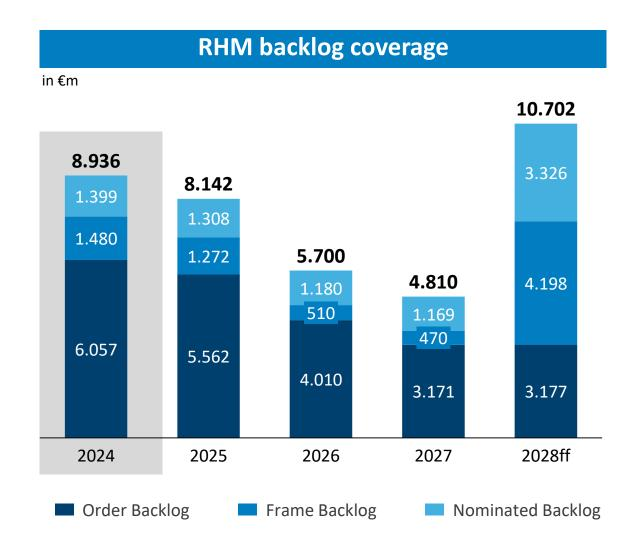
<sup>1)</sup> Rheinmetall Nomination = Order Intake (Div. W+A, ES, VS: Order intake – call offs from existing frame backlog) + Frame Nomination (Div. W+A, ES, VS:) + Booked Business (Div. S+A, M+T)

<sup>2)</sup> Rheinmetall Backlog = Order backlog (signed and fixed contracts) + Frame Backlog (signed frameworks incl. truck and ammunition framework agreements for several years) + Nominated backlog (inventory figure aligned to the annual sales planning S+A/M+T based on the nomination letters of the booked business)



#### Backlog coverage in 2024 provides high confidence







## FY 2023: Segments

# Defence segments push strong financial profile

in €m								
		Sales		Ope	Operating Result			gin
	2022	2023	delta	2022	2023	delta	2022	2023
Vehicle Systems	2,270	2,609	14.9%	261	324	24.1%	11.5%	12.4%
Weapon and Ammunition	1,359	1,756	29.2%	297	403	35.6%	21.9%	23.0%
Electronic Solutions	1,164	1,318	13.3%	121	150	23.7%	10.4%	11.4%
Sensors and Actuators	1,382	1,421	2.8%	95	69	-27.5%	6.8%	4.8%
Motorials and Trade	742	737	0.69/	66	66	0.40/	8.9%	8.9%
M aterials and Trade	142	131	-0.6%	00	66	-0.4%	0.9%	0.3%
Non-Divisional/Consolidation	-506	-666	-31.5%	-72	-94	-30.9%		
	0.415	- 4	44.00			49.461	10.05	40.05
Rheinmetall Group	6,410	7,176	11.9%	769	9 18	19.4%	12.0%	12.8%

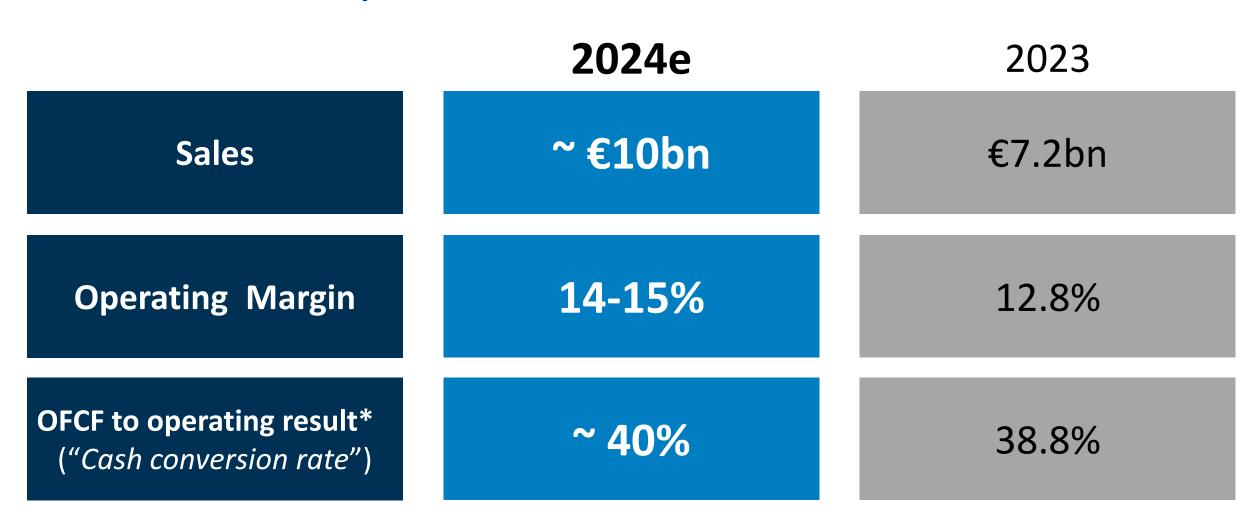






#### Outlook

## **Growth acceleration expected for 2024**







Q&A

Thank you for your attention!





#### **Next events and IR contacts**

# Financial calendar and next events



#### **Documents**



**Click or scan** 

#### **IR Contacts**

**Dirk Winkels,** Head of Investor Relations

Tel: +49 162 2688921

Email: dirk.winkels@rheinmetall.com

Anika Marker, Investor Relations Manager

Tel: +49 171 4174060

Email: anika.marker@rheinmetall.com

Carl-Philip Schniewind, Investor Relations Manager

Tel: +49 175 2453310

Email: carl-philip.schniewind@rheinmetall.com

Rosalinde Schulte, Investor Relations Assistant

Tel: +49 211 4734718

Email: <a href="mailto:rosalinde.schulte@rheinmetall.com">rosalinde.schulte@rheinmetall.com</a>







## **2024 Segment Guidance**

		2024	2023
Sales			
Group	€ million	sales growth to around €10 bn	7.176
Vehicle Systems	€ million	sales growth 45% to 50%	2.609
Weapon and Amunition	€ million	sales growth 55% to 65%	1.756
Electronic Solutions	€ million	sales growth 30% to 35%	1.318
Power Systems <sup>1</sup>		sales growth to around 5%	2.059
Operating result margin			
Group	%	operating result margin 14% to 15%	12.8
Vehicle Systems	%	operating result margin 12% to 13%	12.4
Weapon and Amunition	%	operating result margin 25% to 26%	23.0
Electronic Solutions	%	operating result margin 12% to 13%	11.4
Power Systems <sup>1</sup>		operating result margin around 7%	6.8
OFCF (in relation to operating result)			
Group	%	cash conversion rate around 40%	38.8

<sup>&</sup>lt;sup>1</sup> Pro forma: New Power Systems segment from 1 January 2024, in which the former Sensors and Actuators (S+A) and Materials and Trade (M+T) segments were combined)



## **Segment Reporting**

in €m	Sales		Operating Result			Margin		
	Q4 2022 <b>C</b>	4 2023	delta	Q4 2022 <b>Q</b>	4 2023	delta	Q4 2022 <b>(</b>	24 2023
Vehicle Systems	950	937	-1.3%	139	142	2.2%	14.6%	15.2%
Weapon and Ammunition	572	8 17	42.8%	188	241	28.2%	32.9%	29.5%
Electronic Solutions	462	498	7.8%	69	94	36.2%	15.0%	18.8%
Sensors and Actuators	337	364	8.2%	30	31	3.3%	8.8%	8.5%
M aterials and Trade	181	188	4.0%	22	25	13.6%	12.3%	8.5%
Non-Divisional/Consolidation	-181	-241	-33.1%	-10	3	130.0%		
Rheinmetall Group	2,321	2,564	10.5%	438	536	22.4%	18.9%	20.9%



## **Statement of financial position**

Statement of financial position of Rheinmetall Group as of December 31, 2023

€million	Notes	12/31/2023	12/31/2022
Assets			
Goodwill	(18)	1,125	483
Other intangible assets	(18)	952	338
Right- of- use assets	(19)	271	209
Property, plant and equipment	(20)	1,370	1,137
Investment property	(21)	22	24
Investments accounted for using the equity method 1	(22)	373	442
Other non-current assets	(24)	339	187
Deferred taxes	(16)	164	98
Non-current assets <sup>1</sup>		4,615	2,918
Inventories	(23)	3,244	1,976
Contract assets	(9)	516	362
Trade receivables	(9)	2,021	1,548
Other current assets	(24)	251	242
Income tax receivables		13	23
Securities held for trade	(25)	-	132
Cash and cash equivalents	(26)	850	545
Assets held for sale <sup>1</sup>	(8)	196	349
Current assets <sup>1</sup>		7,092	5,178
Total assets <sup>1</sup>		11,707	8,096

Note: ¹The figures for the previous year were restated as a result of the amended schedule for the disposal of and the retrospective at-equity valuation of the investment in Shriram Pistons & Rings Ltd.

#### Statement of financial position of Rheinmetall Group as of December 31, 2023

€million	Notes	12/31/2023	12/31/2022
Equity and liabilities			
Share capital		112	112
Capital reserves		676	566
Retained earnings <sup>1</sup>		2,533	2,147
Treasury shares		(5)	(6)
Rheinmetall AG shareholders' equity <sup>1</sup>		3,316	2,819
Non-controlling interests		327	271
Equity <sup>1</sup>	(27)	3,643	3,090
Provisions for pensions and similar obligations	(28)	562	484
Other non-current provisions	(29)	230	205
Non-current financial debts	(30)	1,503	517
Other non-current liabilities	(31)	51	56
Deferred taxes	(16)	260	78
Non-current liabilities		2,605	1,341
Other current provisions	(29)	690	674
Current financial debts	(30)	410	454
Contract liabilities	(9)	2,594	1,120
Trade liabilities		1,222	931
Other current liabilities	(31)	274	200
Income tax liabilities		108	67
Liabilities directly associated with assets held for sale	(8)	161	220
Current liabilities		5,459	3,665
Total equity and liabilities <sup>1</sup>		11,707	8,096



#### **Income Statement**

Income statement of the Rheinmetall Group for fiscal 2023

Income statement of the Rheinmetall Group for fiscal 2023			
€million	Notes	2023	2022
Sales	(9)	7,176	6,410
Changes in inventories and work performed by the enterprise and capitalized	(10)	696	153
Total operating performance		7,872	6,563
Other operating income	(11)	153	221
Cost of materials	(12)	3,935	3,183
Personnel costs	(13)	2,047	1,836
Amortization, depreciation and impairment	(14)	308	249
Other operating expenses	(15)	889	768
Result from investments accounted for using the equity method <sup>1</sup>		57	39
Other financial result		(6)	(48)
Earnings before interest and taxes (EBIT) <sup>1</sup>		897	738
Interest income		29	12
Interest expenses		111	32
Earnings before taxes (EBT) <sup>1</sup>		815	718
Income taxes	(16)	(185)	(183)
Earnings from continuing operations <sup>1</sup>		630	534
Earnings from discontinued operations		(44)	6
Earnings after taxes <sup>1</sup>		586	540
Of which:			
Non-controlling interests		51	66
Rheinmetall AG shareholders 1		535	474
Basic earnings per share 1	(17)	<u>€</u> 12.32	€10.94
Basic earnings per share from continuing operations <sup>1</sup>	()	€13.34	€10.80
Basic earnings per share from discontinued operations <sup>1</sup>		€(1.02)	€0.14
Basic earnings per share normaliscontinued operations		Q 1.02)	W. H
Diluted earnings per share 1	(17)	€12.07	€10.94
Diluted earnings per share from continuing operations <sup>1</sup>		€13.02	€10.80
Diluted earnings per share from discontinued operations 1		€(0.95)	€0.14

Note: <sup>1</sup> The figures for the previous year were restated as a result of the amended schedule for the disposal of and the retrospective at-equity valuation of the investment in Shriram Pistons & Rings Ltd.



#### **Cashflow Statement**

Statement of cash flows of Rheinmetall Group for fiscal 2023

Statement of cash flows of Rheinmetall Group for fiscal 2023		
<b>E</b> million	2023	2022
Eamings after taxes <sup>1</sup>	586	540
Amortization/depreciation/impairment of property, plant and equipment, intangible assets and investment property	308	249
Impairment/reversal of impairment of non-current assets of discontinued operations <sup>1</sup>	63	13
Allocation of CTA assets to secure pension and partial retirement obligations	(20)	(62)
Proceeds from reimbursements of pension payments made from CTA assets	8	-
Other changes in pension provisions	(48)	(18)
Income/expenses from disposals of non-current assets	(59)	(5)
Changes in other provisions	29	(9)
Changes in working capital	(217)	(507)
Changes in receivables, liabilities (without financial debt) and prepaid & deferred items	39	(39)
Pro rata income/loss from investments accounted for using the equity method <sup>1</sup>	(4)	(39)
Dividends received from investments accounted for using the equity method	29	17
Other non- cash expenses and income	28	33
Cash flow from operating activities <sup>2</sup>	743	174
Of which continuing operations	740	175
Of which discontinued operations	3	(1)
Investments in property, plant and equipment, intangible assets and investment property	(398)	(349)
Cash inflows/outflows from the disposal of property, plant and equipment, intangible assets and investment property	2	19
Cash inflows from disinvestments in consolidated companies and financial assets	155	2
Cash inflows/outflows for investments in consolidated companies and financial assets	(1,064)	(205)
Cash in-/outflows from/for securities held for trade	130	-

Statement of	cash flows	of Rheinmetall	Group for	fiscal 2023

€million	2023	2022
Cash flow from investing activities	(1,175)	(534)
Of which continuing operations	(1,224)	(512)
Of which discontinued operations	49	(22)
Dividende seid authy Dheirmatell A.C.	(187)	(143)
Dividends paid out by Rheinmetall AG  Other profit distributions	(3)	(6)
Increase in shares in consolidated subsidiaries	21	1
Borrowing of other financial debts	279	249
Repayment of other financial debts	(357)	(232)
Cash inflows from the issuance of convertible bonds - Addition to equity	113	-
Cash inflows from the issuance of convertible bonds - Fair value financial liability	887	-
Transaction costs for the issuance of convertible bonds	(7)	-
Cash flow from financing activities	746	(131)
Of which continuing operations	721	(65)
Of which discontinued operations	26	(66)
Changes in cash and cash equivalents	3 14	(491)
Changes in cash and cash equivalents due to exchange rates	(9)	1
Total change in cash and cash equivalents	305	(490)
Opening cash and cash equivalents January 1	568	1,058
Closing cash and cash equivalents December 31	873	568
Closing cash and cash equivalents December 31 from discontinued operations	23	23
Cash and cash equivalents as per consolidated statement of financial position December 31	850	545

Note: ¹The figures for the previous year were restated as a result of the amended schedule for the disposal of and the retrospective at-equity valuation of the investment in Shriram Pistons & Rings Ltd. ² Of which: Net interest of €-43m (previous year: €-11m), net income taxes of €-157m (previous year: €-154m



## Derivation of diluted earnings per share

#### Derivation of diluted earnings per share

	Continuing Operations	Discontinued Operations	2023	Continuing Operations	Discontinued Operations	2022
Earnings after taxes in € million - Rheinmetall AG shareholders¹	579	(44)	535	468	6	474
Adjustment for interest expense in respect of the convertible bond in € million	35		35	-	-	-
Tax effects on the adjustment for interest expense in respect of the convertible bond and on the effect on personnel expenses in € million	(10)	-	(10)	-	-	-
Diluted earnings after taxes in € million - Rheinmetall AG shareholders¹	603	(44)	559	468	6	474
Weighted number of shares in millions - basic		43.41			43.36	
Effect from the potential conversion of the convertible bond in millions		2.93			-	
Weighted number of shares in millions - diluted		46.34			43.36	
Basic earnings per share <sup>1</sup>	€ 13.34	€ (1.02)	€ 12.32	€ 10.80	€ 0.14	€ 10.94
Diluted earnings per share¹	€ 13.02	€ (0.95)	€ 12.07	€ 10.80	€ 0.14	€ 10.94

<sup>&</sup>lt;sup>1</sup>The figures for the previous year were restated as a result of the amended schedule for the disposal of and the retrospective at-equity valuation of the investment in Shriram Pistons & Rings Ltd.