PRIVATE EQUITY HOLDING AG

10th ANNUAL GENERAL MEETING 2007

Dr. Hans Baumgartner Chairman of the Board of Directors

Dr. Peter Derendinger CEO ALPHA Associates AG

Zug, June 19, 2007

AGENDA ITEMS AND PROPOSALS

- 1. Address of welcome
- 2. Presentation of the 2006/2007 Annual Report and the Statutory and Group Auditor's Reports
- 3. Approval of the Annual Report, the Annual Financial Statements and the Consolidated Financial Statements of the Financial Year 2006/2007; Application of the Accumulated Deficit
- 4. Discharge of the Board of Directors
- 5. Election of the Board of Directors
- 6. Election of the Statutory and Group Auditors
- 7. Resolution not to Reduce the Nominal Value per Share
- 8. Authorized Capital
- 9. Miscellaneous

AGENDA ITEM 1

1. Address of Welcome

TRAKTANDUM 2

2. Presentation of the 2006/2007 Annual Report and the Statutory and Group Auditor's Reports

ANNUAL REPORT 2006/2007 KEY FIGURES

EUR m	Financial Year 01.04.06- 31.03.07	Financial Year 01.4.05- 31.03.06
Comprehensive Income /(Loss)	73.6	(12.0)
Total Income	83.5	8.5
Impairment	(10.3)	(14.1)
Operating Expenses	(9.4)	(5.7)
Financial Expenses, net	-	(0.1)
EUR m	Per 31.03.07	Per 31.03.06
Total Assets	190.3	119.8
Total long-term assets	176.0	112.1
thereof Earn-Out	73.6	-
Total Liabilities	7.3	2.1
Total Shareholders' Equity	183.1	117.7
Unfunded Commitments	19.8	9.0

- Impairments on securities available for sale decreased from EUR 14.1m to EUR 10.3 m.
- Total long-term assets amounted to EUR 176m (previous year: EUR 112.1m); Earn-Out recorded on the balance sheet for the first time.
- After the AGM of June 28, 2006, 450'000 treasury shares were destroyed and the par value per share was reduced from CHF 10 to CHF 8. Share capital: CHF 32.4m.

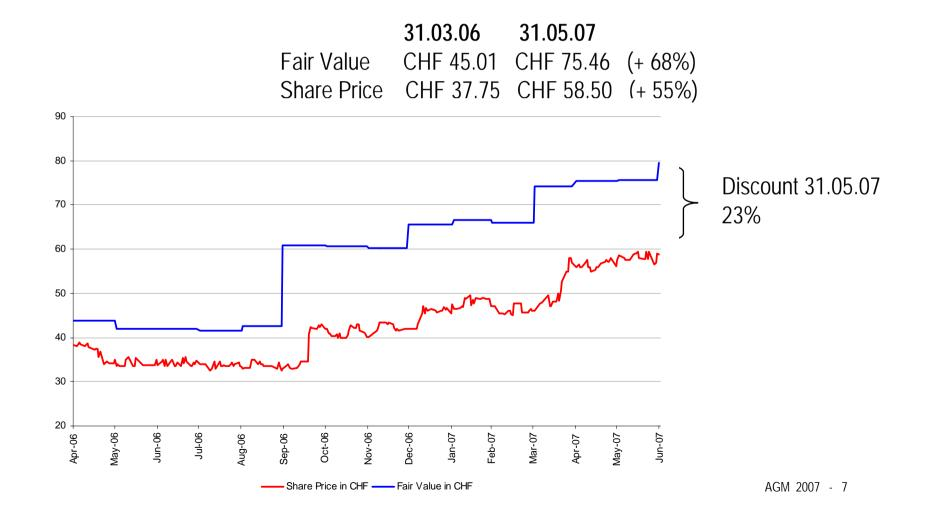
ANNUAL REPORT 2006/2007 EARN-OUT

EUR m	31.03.07	31.12.06	30.09.06	31.03.06
Value of Earn-Out	73.635	57.817	48.873	n/a
Earn-Out Payments received	6.740	-	-	-

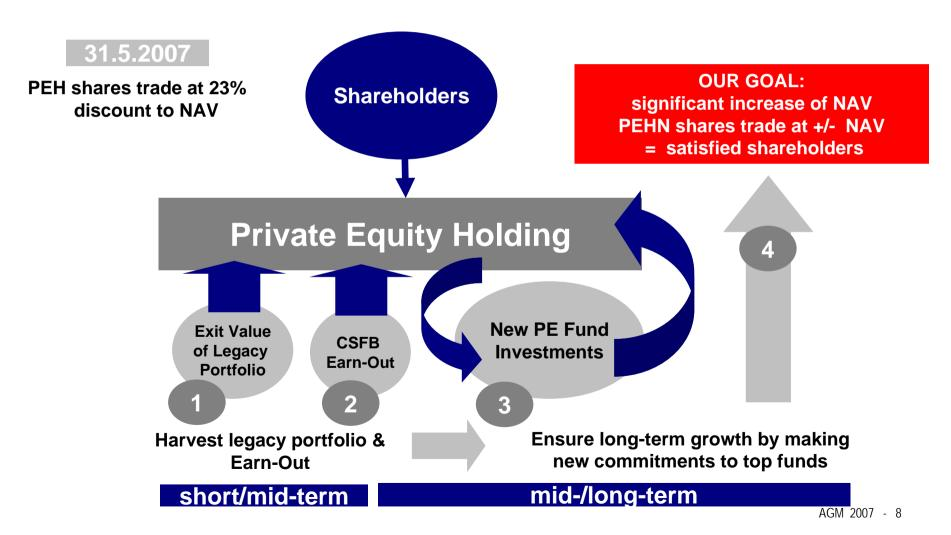
	< 1.15x	1.15-1.30x	1.30-1.50x	>1.50x
Earn-Out Hurdles as of 31.12.06 (EUR m)		254.464	287.030	330.451
PEH's Earn-Out Participation	0%	50%	75%	100%
Earn-Out Participation between Hurdles (EUR m)		16.28	32.57	unlimited

- As of March 31, 2007, the value of the Earn-Out on the "Portfolio A" on the balance sheet amounted to EUR 73.6 million. In Q1 2007, Private Equity Holding AG received an Earn-Out payment of EUR 6.7 million from CSFB Strategic Partner II Fund.
- The value of the Earn-Out is adjusted at the end of every quarter, next as of June 30, 2007.
- The value of the Earn-Out on the "Portfolio B" is currently nil.



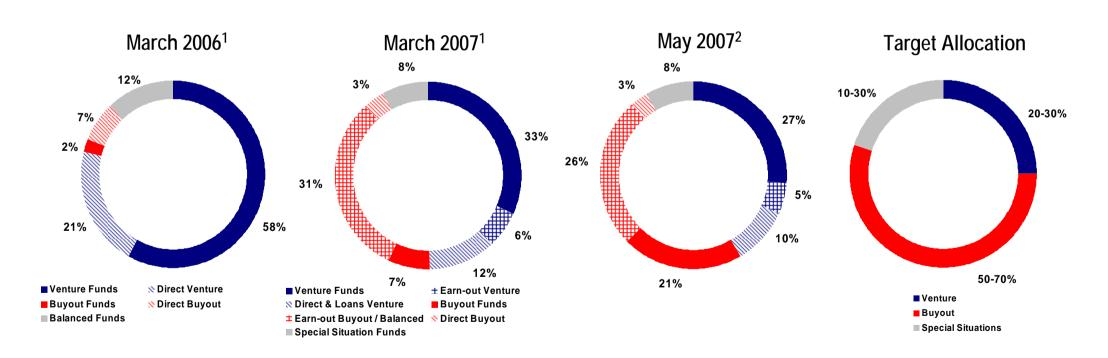


REDUCTION OF THE DISCOUNT THROUGH GROWTH



PORTFOLIO ASSET ALLOCATION

Portfolio Breakdown by Stage



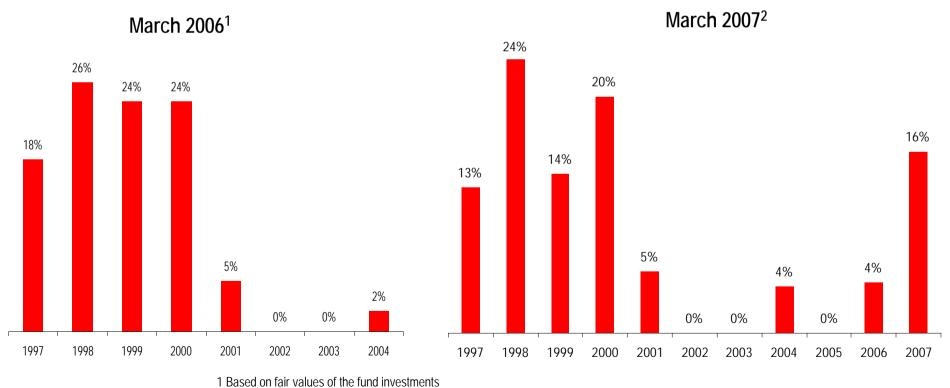
1 Based on fair values plus unfunded commitments

2 Based on fair values plus unfunded existing commitments plus unfunded NEW Commitments entered into after March 31, 2007

AGM 2007 - 9

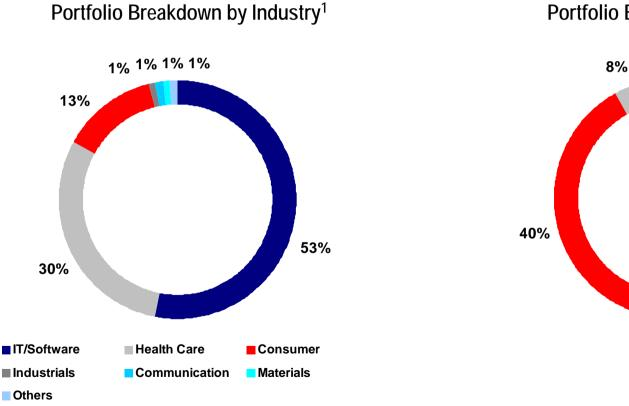
PORTFOLIO ASSET ALLOCATION

Portfolio Breakdown by Vintage Year



2 Based on fair values and unfunded commitments of the fund investments, excl. Earn-Out portfolio

PORTFOLIO ASSET ALLOCATION AS OF 31.03.07

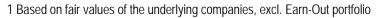


Portfolio Breakdown by Geography¹

Europe

USA

Israel



52%

INVESTMENT STRATEGY

- Consistent NAV-growth with the aim to significantly and sustainably reduce the discount (minimize difference between share price and fair value)
- New investments with relatively short-term upside potential (mitigation of so-called J-curve-effect)
- Decrease share of venture investments in the portfolio to 20-30%
- Increase buyout investments to 50-70%
- Special situations:10-30%, in particular "distressed"
- Geography: increased focus on Europe, including Central and Eastern Europe

FUND-INVESTMENTS since Q1 2007 (1)

- OCM Opportunities Fund VIIUSD 5.0 mOCM Opportunities Fund VIIbUSD 5.0 mstrategy: investments in distressed assetsUSD 5.0 m
- Deutsche Bank Secondary Opportunities Fund A USD 5.4 m Deutsche Bank Secondary Opportunities Fund C USD 9.3 m strategy: global secondary investments
- ALPHA CEE II EUR 15.0 m strategy: investments in top Private Equity funds in Central and Eastern Europe to achieve superior Private Equity returns
- Avista Capital Partners USD 10.0 m strategy: investments in US mid-market buyouts focusing on: energy, healthcare and media

FUND-INVESTMENTS since Q1 2007 (2)

- Institutional Venture Partners XII LP USD 5.0 m Leading West Coast Venture Capital fund Strategy: investments in venture growth firms (later stage)
 Industri Kapital 2007 EUR 10.0 m
 - One of the leading pan-European mid-market buyout groups Strategy: acquisition of control positions in Western European buyouts
- EAC (European Acquisition Capital Fund) II EUR 1.8 m Pan-European fund Strategy: investments in buyouts and development capital
 - PEH has exercised its pre-emptive right

3. Approval of the Annual Report, the Annual Financial Statements and the Consolidated Financial Statements of the Financial Year 2006/2007; Application of the Accumulated Deficit

The Board of Directors proposes that the annual report, the annual financial statements and the consolidated financial statements for 2006/2007 be approved and that the accumulated deficit of CHF 63.209 million be carried forward.

4. Discharge of the Board of Directors

The Board of Directors proposes that discharge be granted to the corporate bodies for their activities during the financial year 2006/2007.

5. Election of the Board of Directors

The period of office of the present Members of the Board of Directors expires by this Annual General Meeting. All the acting Members of the Board of Directors stand for re-election. The Board of Directors of Private Equity Holding AG proposes to elect **Dr. Hans Baumgartner**, **Dr. Hans Christoph Tanner** and **Stuart D. Frankel** to the Board of Directors for a term ending on the day of the 2008 Annual General Meeting.

6. Election of the Statutory and Group Auditors

The Board of Directors proposes that **PricewaterhouseCoopers AG** be reelected for a further one-year term of office as statutory and group auditors.

7. Resolution Not to Reduce the Nominal Value per Share

The Annual General Meeting held on June 28, 2006, authorized the Board of Directors to propose at the Annual General Meeting 2007 a share capital reduction of max. CHF 7.50 and therefore no new fund commitments or secondary transactions may be made. At the Extraordinary General Meeting on December 7, 2006, these restrictions were lifted. Thereafter, the Board of Directors was intensely occupied with the strategy of the company and mandated the manager, to restart the investment activity. Since January 1, 2007, the company has entered into new commitments for a total of EUR 56.5 million. The Board of Directors is convinced that the attractiveness of the company has been increased considerably by restarting the investment activity. Taking this fact into account, the Board of Directors abandons a share capital reduction.

8. Authorized Capital (1)

The Annual General Meeting held on August 26, 2003 authorized the Board of Directors to increase the company's share capital by a maximum of CHF 22,500,000 effective for the period up to August 25, 2005. The Board of Directors did not make any use of this authorization and the period has now expired. The Board of Directors proposes that the Annual General Meeting approve the creation of a new authorized capital, thereby giving the company the flexibility to react quickly at any time in the next two years to raise additional equity in the market if conditions are favorable. The main purpose of any increase in capital would be to further diversify the current portfolio. It therefore proposes that the Annual General Meeting approve the following amendment to Art. 3a of the by-laws:

8. Authorized Capital (2)

"1 The Board of Directors is hereby authorized to increase the company's share capital pursuant to Art. 3 of the by-laws by a maximum of CHF 16,000,000 through the issuance of a maximum of 2,000,000 shares of CHF 8 nominal value each, all to be fully paid up, such authorization to be effective until June 18, 2009. The increases may be underwritten or may be effected in partial amounts. The subscription price, the date on which the shares will rank for dividends and the kind of contribution shall be determined by the Board of Directors.

8. Authorized Capital (3)

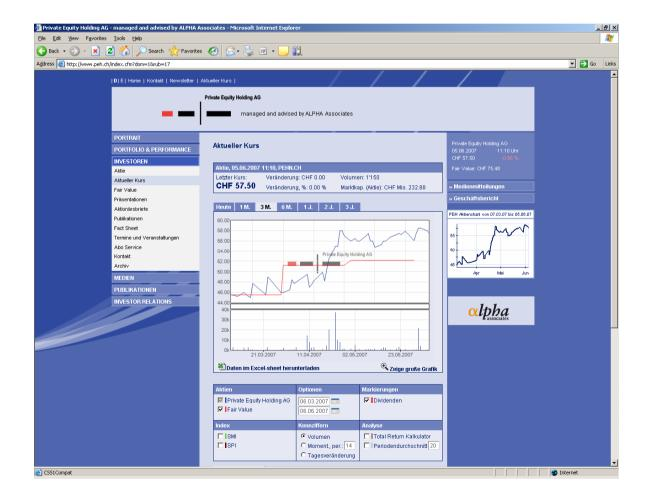
2 The Board of Directors is entitled to waive the preemptive rights of the shareholders and to allocate subscription rights to third parties, if the new registered shares are to be used by the company or a group company to acquire companies, company divisions or private equity portfolios. If, in connection with corporate acquisitions, the company assumes any obligations to convert warrants or convertible bonds into shares, then the Board of Directors is entitled to issue new shares waiving the preemptive rights of the shareholders in order to meet such obligations. Apart from these exceptions shareholders shall have preemptive rights.

3 Registered shares for which subscription rights have been granted but not exercised shall be sold in the market at current prices."

AGENDA ITEM 9

9. Miscellaneous

NEW WEB LAYOUT (1) Current Share Price / Fair Value



AGM 2007 - 24

NEW WEB LAYOUT(2) Online Annual Report

	🚈 Private Equity Holding AG - managed and advised by ALPI	Associates - Microsoft Internet Explor	rer									8 ×
Appendix () The proposed polytication of polytic	Ele Edit View Favorites Icols Help											#
Prior Regist Indication managed and additional by ALPHA Associations Prior Regist Prior Regist Prior Regist Prio Regist Prior Regist	🌀 Back 🔹 🕥 - 💌 😰 🐔 🔎 Search 🤸 Fave	us 🚱 🝰 - 🛬 🗷 - 🔜 🕯	11									
<page-header><section-header><section-header><section-header><section-header><section-header><section-header><section-header><section-header><section-header><section-header><section-header><section-header><section-header><section-header><section-header><section-header><text><text><text><text><text><text><text><text></text></text></text></text></text></text></text></text></section-header></section-header></section-header></section-header></section-header></section-header></section-header></section-header></section-header></section-header></section-header></section-header></section-header></section-header></section-header></section-header></page-header>	Address 🕘 http://www.peh.ch/static/annual_report/chairman_s_let	_on_the_financial_year_2006_2007.htm									🕶 🔁 Go	Links
India Description Perspace Perspace Persp	Private Equity Holding AG											
Investment of the first water is not of the first water is not of the first water business to data concretences in the first water, the first water business to data concretences in the first water, the first water business to data concretences in the first water, the first water business to data concretences in the first water, the first water business to data concretences in the first water business to data concretence in th		Chairman's Letter on the Fina	Chairman's Letter on the Financial Year 2006/2007						1 PDF			
Instructure of CPT Outcompare to the formation of the for	Key Figures	Dear Shareholders	Daar Charaboliare									
Charment N, Laffer on the Floridal Macager's Report on the Floridal Section of the Floridal Macager's Report on the Floridal State of the State on the State of the St	Price (in CHF)	Private Equity Holding is pleased to report a total comprehensive net gain of EUR 73.6 million for the financial year ending March 31, 2007.										
Mercagor's Regret on the Francel Selected Investments Character Regret Network Presents Selected Transcott Streaments Compare Roovermatic Selected Investments Compare Roovermatic Selected Investments Compare Roovermatic Selected Investments Microards (Selected Investments Compare Roovermatic Selected Investments Compare Roovermatic Selected Investments Compare Roovermatic Compare Rooverma		(CHF 74.14). The following table show	(CHF 74.14) The following table shows the development of the fair value, the share price and the discount (share price/fair value) per share									
Consolidated intended Statements Private Statements Private Equity Holding A/O China Wulker Wile Wile Price Trice Trise Trice Trise Trise Trise Trice Trice Trice Trice Trice Trice T												
$\frac{ \mathbf{k} }{ \mathbf{k} } = \frac{ \mathbf{k} \mathbf{k} } = \frac{ \mathbf{k} \mathbf{k} }}{ \mathbf{k} } = \frac{ \mathbf{k} $	Selected Investments	Date					Discount					
Hoding AO Corporation Governance 5. Your Review Motionation for Investors On Physical Equiption Ocess Window Observation Downloads Chose Window Description Downloads Chose Window Description Descrin an Additinform in oreline in escription	Private Equity Holding Group											
5Year Rindow 31.12.06 65.52 40.04 42.00 28.14 36% On Private Equity 31.02.06 65.62 40.04 42.00 28.14 36% One Private Equity 31.02.06 65.62 40.04 42.00 28.14 36% One Private Equity - The the state initiations in order to a pairs parase scalable investment dependence of EVA.14 45.66 46.00 28.33 38% Deventionadis - The Enternations in order to a low the Company's pairs parase scalable investment dependence of EVA.14 45.66 46.00 28.33 38% Deventionadis - The Enternations in order to a low the Company's pairs parase scalable investment dependence of EVA.14 45.66 46.00 28.33 38% - The Second cover to accompany's notifications in order to allow the Company's pairs parase scalable investment dependence of EVA.14 45.66 46.00 28.33 38% - The Second cover the Company's notifications in order to allow the company's notifications in order to allow the company's notifications in order to allow the company's notifications in order in old whether allow the investment of the company's notifications in order in order allow the investment of the company's not indice company in the protocol in converse if the company in the investment of the company in the investment allow the investment of the company in the investment		31.03	3.06 45.01	28.52	37.75	23.92	16%					
8. Your Review 110.0.07-7.1.14 45.6 6.00 28.3 38% 0. Physical Equity 0.01 31.0.07-7.7.1.14 45.6 6.00 28.3 38% 0. Physical Equity 0.01 7.1.14 45.6 6.00 28.3 38% 0. Physical Equity 0.01 7.1.14 45.6 6.00 28.3 38% 0. Downloads 0.01 7.1.14 45.6 6.00 28.3 38% 0.01 0.01 7.1.14 45.6 6.00 28.3 38% 0.01 0.01 0.01 7.1.14 45.6 6.00 28.3 38% 0.01		31.12	2.06 65.62	40.84	42.00	26.14	36%					
On Phylode Equaly 31.03.01* 74.74 45.00 0.00 26.33 35% Or Phylode Equaly -* The threader is provider of EUK 41 are threader to these performance for the second performance of EUK 41 are threader to these performance for the second performance of EUK 41 are threader to these performance for the second performance of EUK 41 are threader to the second performance for the second performance of EUK 41 are threader to the second performance of EUK 41 are threader to the second performance of EUK 41 are threader to the second performance of the second performance of EUK 41 are threader to the second performance of the second performance performance of the second performance of t			2.00 03.02	40.04	42.00	20.14	30%					
Octary of Terms * The branching regulate of EUA 13 per date for loase performance. Devinitionals * The branching regulate of EUA 13 per date for loase performance. Conser Window * The branching regulate of EUA 13 per date for loase performance. Conser Window * The branching regulate of EUA 13 per date for loase performance. Conser Window * The branching regulate of EUA 13 per date for loase performance. Conser Window * The branching regulate of the Compary's adjust per date and window per date and per		31.0	3.07- 74.14	45.66	46.00	28.33	38%					
Description		t Testa	is unlike includes a movision of	EUR 143 and	sienen fra future	e nastarrance i	laas.					
Other (e.g., Dimessed Funds) 10-30% Venture 20-30% of fund investments with relatively short-tome upside potential, in order to the investment program. Over the last monthle, the Company has made also new fund investments, which are described on page 8 of this report. Over the last monthle, the Company has made also new fund investments, which are described on page 8 of this report.	Downloads	and decided to fit the investment redictions in order to allow the company to again pursue sublate investment opportunities. The Board of Directors and ALPIA A societies, the Company's shorts and manage, here started to incelment a insorteming own that steepy. The utilitate abjection of the Company's another strategy is to improve the quality and network postfolio and because the free value greatment consistently. Consisting strategy is to improve the quality and network postfolio and because the free the strategy of the discourt has disclaring growth should use the results of the postfolio and because the value merits are used and the two wale per strate. Since the end of the transcis year, the block the result of the discourt has disclaring and the discourt has disclared to an other strates of the discourt has disclared to an other strates and the stratest wale per strate. Since the end of the transcis year, the block the stratest of the discourt has disclared to an other stratest and the stratest of the discourt has disclared to an other stratest and the stratest and the stratest and the stratest of the discourt has disclared to an other stratest and the str										
turn, ALPHA Associates agreed to defer the powner of any performance		Other (e.g. Distressed	Venture 20-30%	of fund mitigate the inve Over th which i in order the impi manage	I investment in the J-curv estment pro- ve last mont are describ- in to secure lementation ement agree	ts with relat e effect on gram. hs, the Com ed on page continuity in of the new ement was	ively short-term the portfolio in c pany has made 8 of this report. the management investment strated	upside potential, in order onnection with the resta six new fund investmen it of the existing portfolio tegy, the term of the system to March 31, 20	rto rtof ts, oand D12. In		net	·
								J J	, j	j j 🔮 me	1904	



Thank you very much for your attention.