

Key Business Highlights

Strong Performance



Strong growth: 5 yrs¹ revenue CAGR of ~20%



>500% growth in market capitalization (5 yrs)



High cash generation: >80%



Global footprint: US 5 yrs¹ revenue CAGR of

>45%

Customer Focus



4.0mUsers around the world



>95%
Customer retention

Huge Market Potential



~50%
Recurring revenues



High profitability: Sustainable 25 – 27% EBITDA margin while investing in growth



€ 8bnAEC Market opportunity



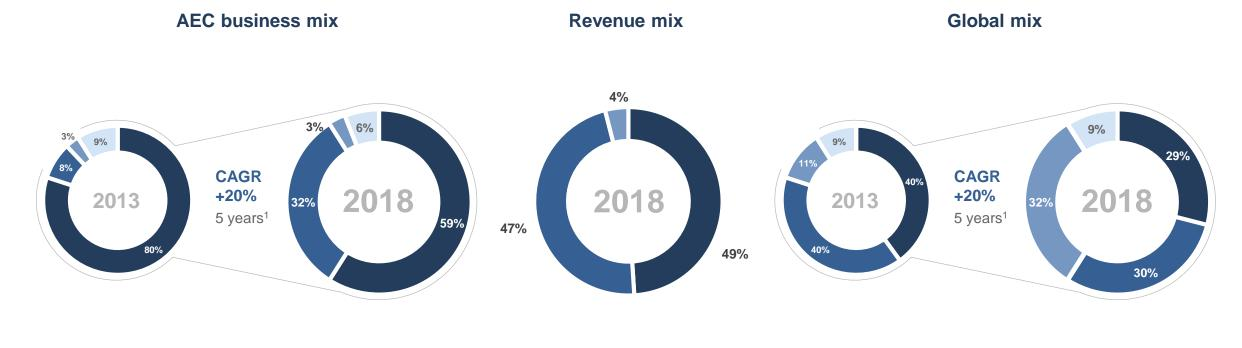
€ 20bnBuilding management market opportunity



€ 5bn Media market opportunity

¹ 2013 – 2018(e)

Diversified Portfolio is Positioned to Provide Strong Growth



- Design
- Build
- Manage
- Media

- Recurring revenues Build

 Maintenance and rental models such as subscription, SaaS
- Software licenses
- Consulting & Hardware

- Germany
- Europe (w/o Germany)
- Americas
- Asia/Pacific

¹ 2013 – 2018(e)

Why We are Successful – A Unique Approach Similar to German Mittelstand



NEMETSCHEK GROUP

Highly specialized small or midsized companies

Long-term focus

Holding 5x as many patents per employee as major corporations

37% of all employees have regular customer contact (only 7% in major corporations)

Almost 50% of all small world market leaders are German

Going to market with 16 strong, entrepreneurial brands (5–100m €)

Every brand is a world leader in its discipline

Our brands are pioneers in Building Information Modeling

All brands are developing their solutions in close cooperation with the customers

No 1 AEC software provider in Europe, one of the largest worldwide





Customer focused



Internationally successful

NEMETSCHEK Covers the Complete AEC Value Chain

Architecture | Engineering | Construction



GRAPHISOFT.























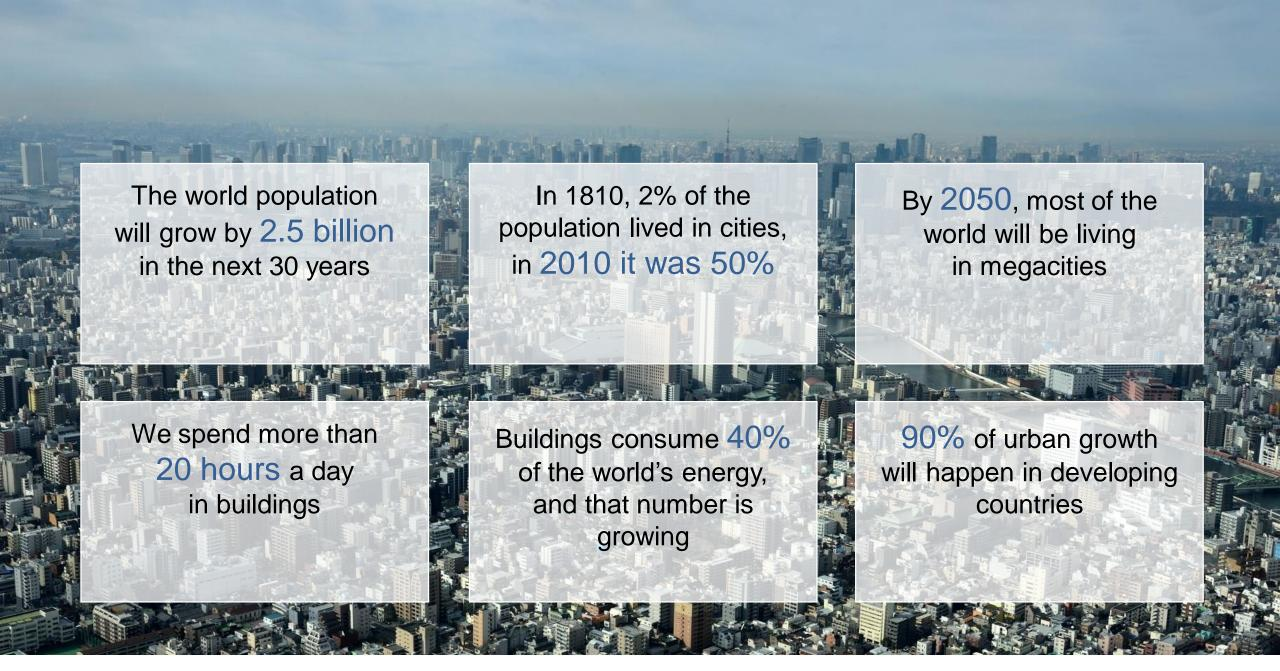













Challenges in Construction Industry



However at least 20% is waste













~10%

~30%

~40%

~90%

~40%

materials are wasted

of construction is rework

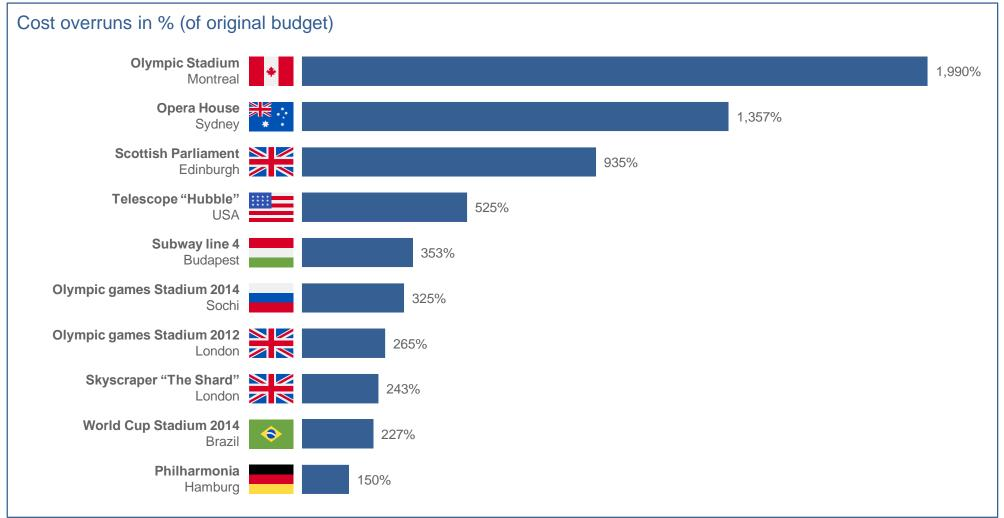
of projects are over budget

of projects are late

of jobsite work is unproductive

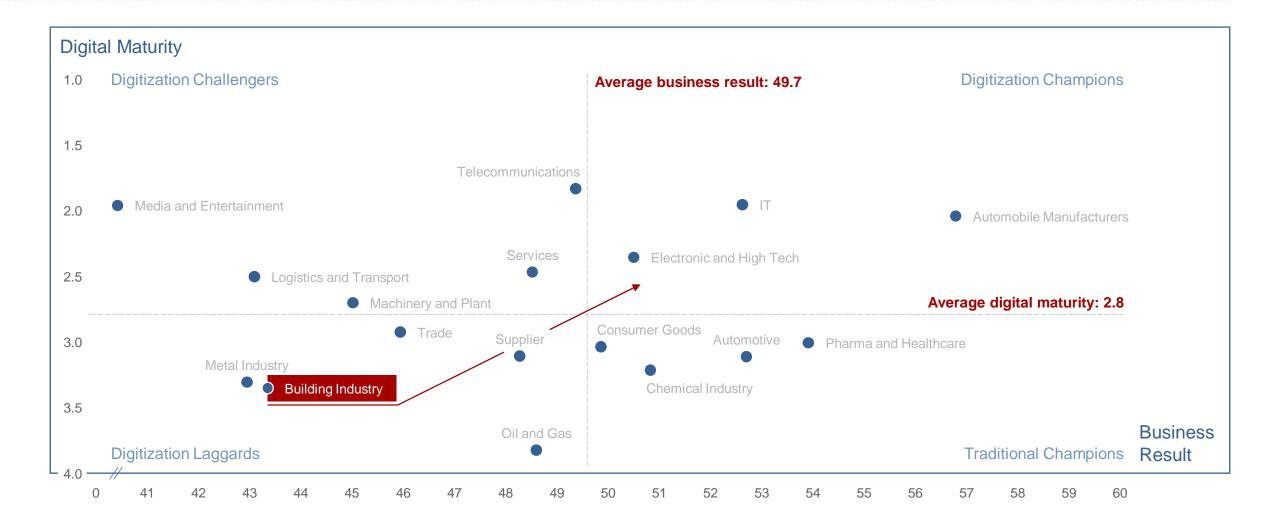
Mostly due to Ineffective Communication, Planning and Collaboration

High Inefficiency in Construction Projects





Huge Digitalization Potential for AEC



Source: Top500 study 2017, Accenture analysis

What is BIM? There Are Different BIM Levels

Level 0:

CAD is used as a drawing board, no collaboration

Level 1:

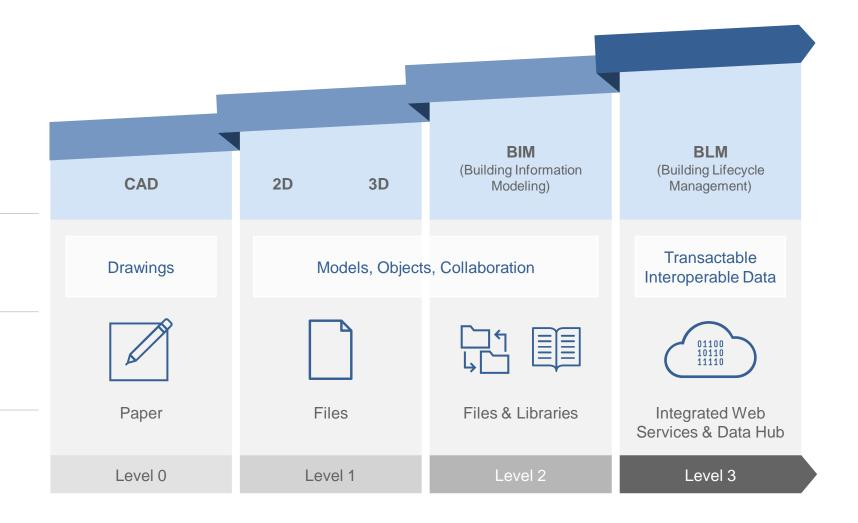
Mix of 2D and 3D work principles, no exchange of models

Level 2:

All planning partners work in 3D, but do not work on a shared model

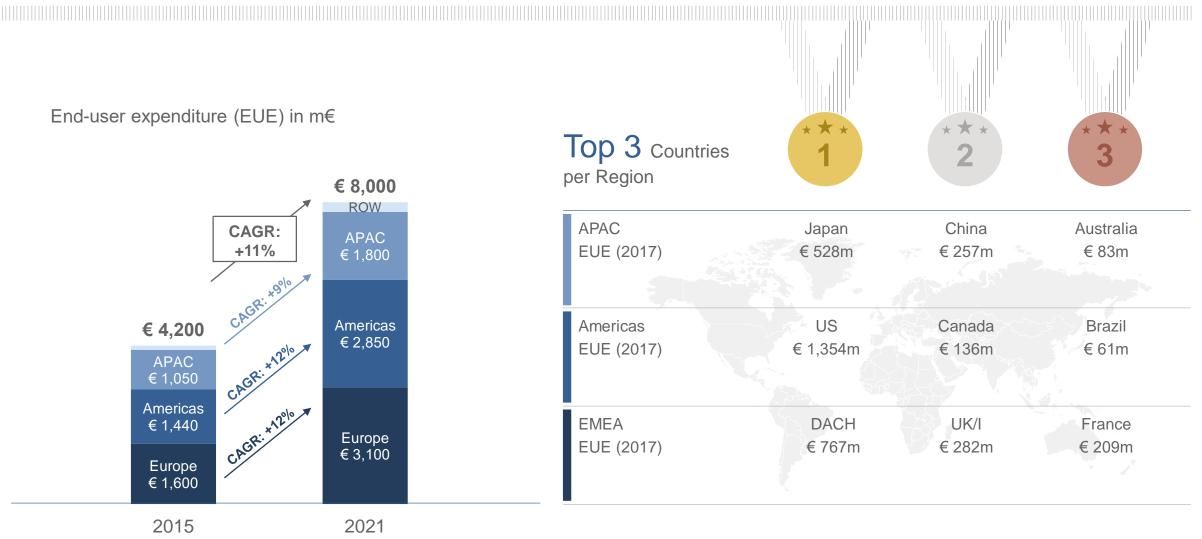
Level 3:

Full collaboration between all disciplines using a shared model



Source: Based on "The BIM Maturity Model by Mark Bew and Mervyn Richards adapted to reflect BLM's relationship to Level 3"

Huge Market Potential: The AEC BIM Software Market Will Grow to € 8 billion in 2021

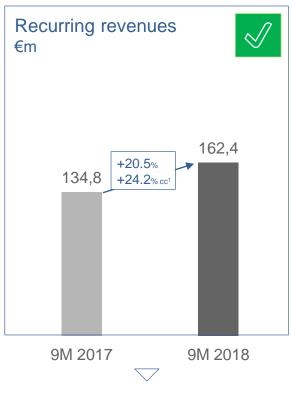


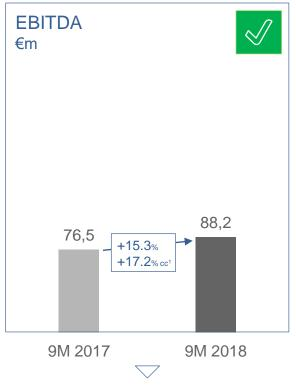
Source: Cambashi BIM Design Observatory and internal research



Top key figures 9M 2018: On the way to achieving the guidance and a next record year









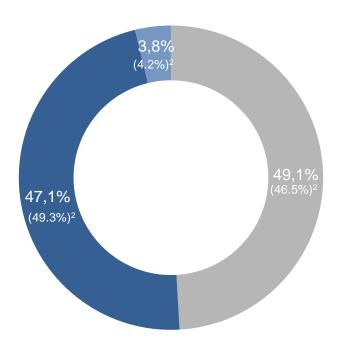
- Continued double-digit growth
- Currency headwind (in total: € 11.1m) came from H1 2018
- Organic growth of 12.4% (+16.1% cc¹)

- High EBITDA margin: 26.7% (previous year: 26.4%)
- Upper end of expected corridor of 25-27%
- Strong operative performance led to the strong increase in EPS
- Tax rate with 26.0% slightly above previous year (25.7%)

¹ Constant currency

Growth driver recurring revenues: Smooth transition towards subscription ongoing

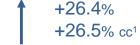




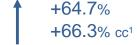


Q3 2018

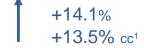
Recurring revenues you



Subscription you

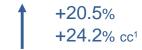


Software licenses you



9M 2018

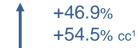
Recurring revenues yoy



9M 2018 comments

Above average growth to € 162.4m

Subscription you



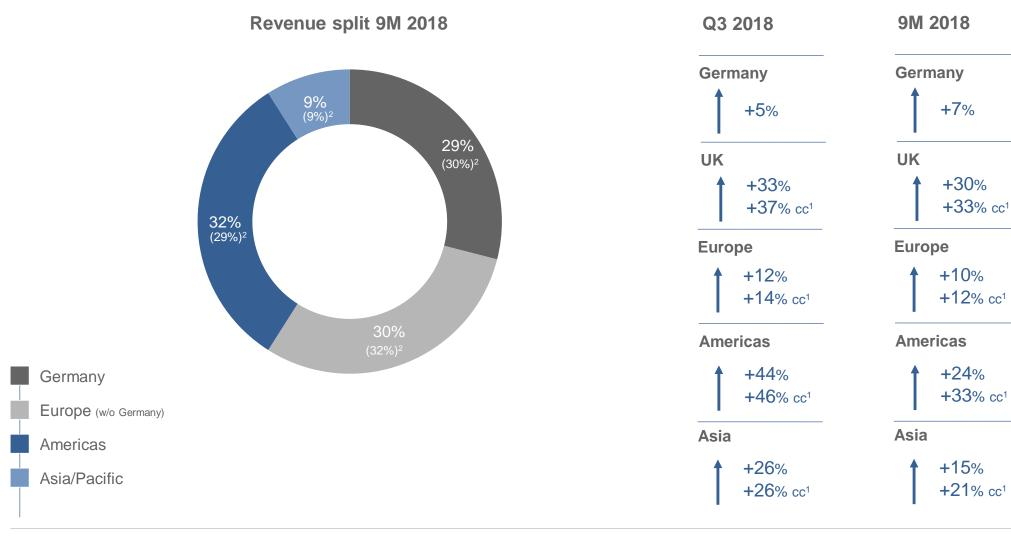
Strong growth to € 14.5m (previous year: € 9.9m)

Strategic change of business model towards subscriptions

Software licenses you

- Double-digit growth in Q2 and Q3
- 9-month figures of € 155.8m in line with expectations

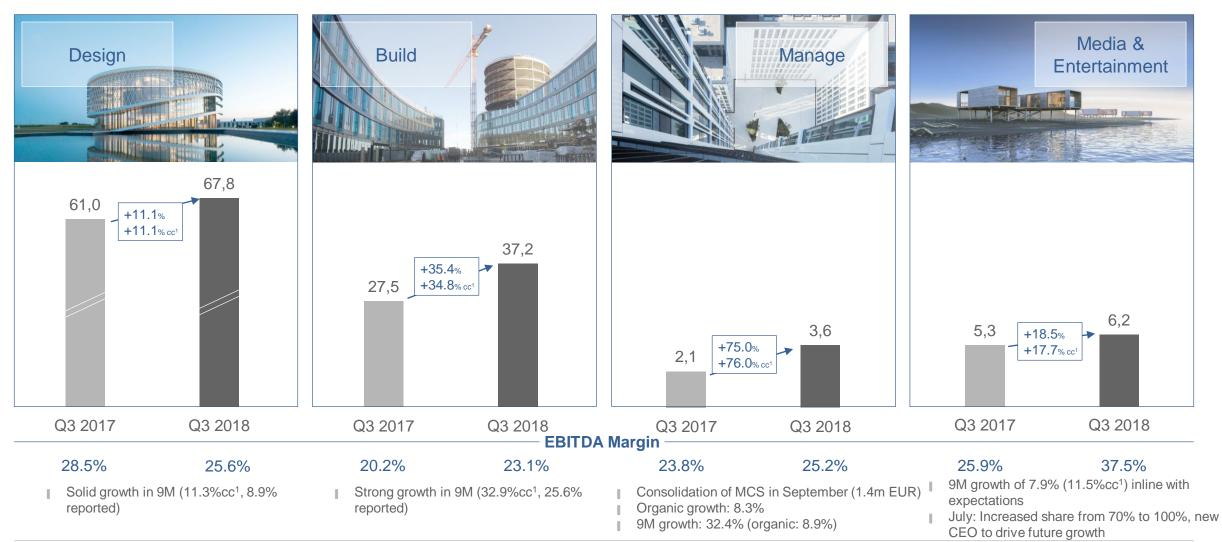
Internationalization is key: US is strongest growing market



Company Presentation

Segment overview: Build segment is key growth driver

Revenues in €m



Company Presentation

¹ Constant currency

NEMETSCHEK GROUP



Our Strategy to Exploit Market Potential: Organic Growth and Acquisitions



Clear Organic Strategy: Three Pillars to Sustain Double-Digit Organic Growth



Key drivers & fields of investments

1

Internationalization



Next-generation products & solutions



Operational excellence



Taking advantage of market leaderships

Strong US brands support US market entry for European brands and vice versa

Focus on markets with biggest potential

USA followed by Europe and Asia



Architecture & structural engineering

| Targeting large customers by merging superior disciplinespecific products into total BIMworkflow solutions

Collaboration

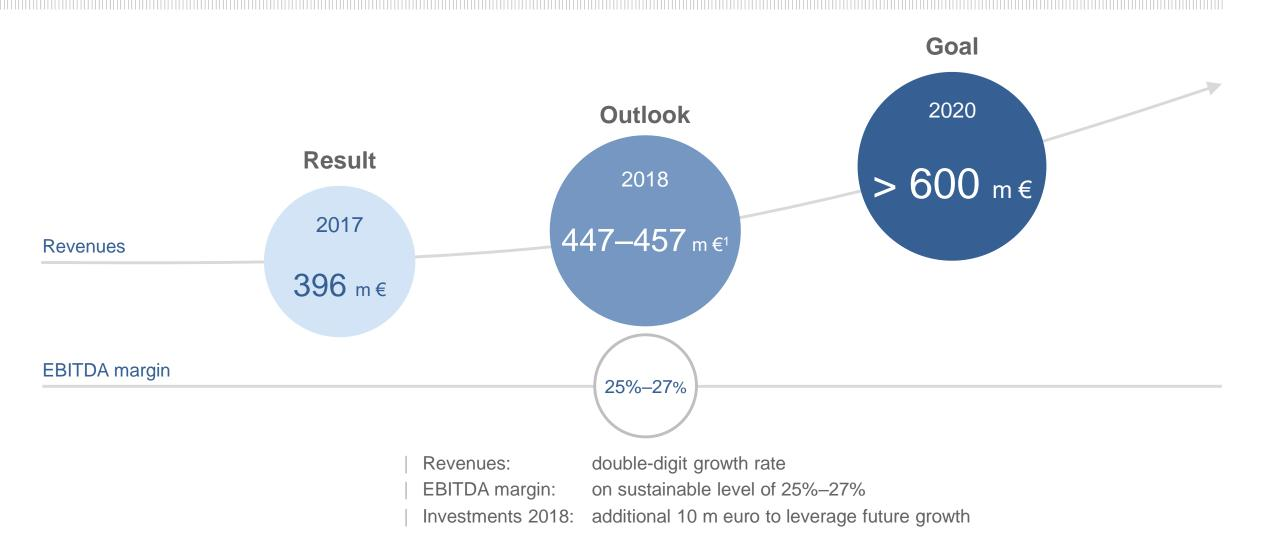
- Development of a groupwide Common Data Environment (CDE)
- Huge market potential: Collaboration market size of >€1 bn with a midteens growth rate



Increase efficiency

Implementation of a groupwide harmonized core application infrastructure to leverage process efficiency

Mid-term goal 2020: Secure future double-digit growth while maintaining a high EBITDA margin



¹ The revenue outlook is based on planned exchange rate of 1.18 EUR/USD



Each of the presentations today will contain forward-looking statements about our strategies, products, future results, performance or achievements, financial, operational and otherwise, including statements about our strategic priorities, guidance and our mid-term goal, our M&A strategy, and our capital allocation initiatives. These statements reflect management's current expectations, estimates and assumptions based on the information currently available to us. These forward-looking statements are not guarantees of future performance and involve significant risks, uncertainties and other factors that may cause our actual results, performance or achievements to be materially different from results, performance or achievements expressed or implied by the forward-looking statements contained in these presentations.

Nemetschek undertakes no obligation to publicly update or revise any forward looking statements. All forward looking statements are subject to various risks and uncertainties that could cause actual results to differ materially from expectations. Readers are cautioned not to place undue reliance on these forward looking statements, which speak only as of their dates.

