

INVESTOR PRESENTATION

UNICREDIT KEPLER CHEUVREUX GERMAN CORPORATE CONFERENCE FRANKFURT, 20-21 JANUARY 2020



Disclaimer

BY VIEWING THIS PRESENTATION, YOU AGREE TO BE BOUND BY THE FOLLOWING TERMS AND CONDITIONS REGARDING THE INFORMATION DISCLOSED IN THIS PRESENTATION. THIS PRESENTATION HAS BEEN PREPARED BY INSTONE REAL ESTATE GROUP AG (THE "COMPANY", TOGETHER WITH ITS SUBSIDIARIES, "INSTONE").

For the purposes of this notice, "presentation" means this document, its contents or any part of it. This presentation does not, and is not intended to, constitute or form part of, and should not be construed as, an offer to sell, or a solicitation of an offer to purchase, subscribe for or otherwise acquire, any securities of the Company, nor shall it or any part of it form the basis of or be relied upon in connection with or act as any inducement to enter into any contract or commitment or investment decision whatsoever. This presentation is neither an advertisement nor a prospectus and recipients should not purchase, subscribe for or otherwise acquire any securities of the Company. This presentation is made available on the express understanding that it does not contain all information that may be required to evaluate, and will not be used by the attendees / recipients in connection with, the purchase of, or investment in, any securities of the Company. This presentation is accordingly not intended to form the basis of any investment decision and does not constitute or contain any recommendation by the Company, its shareholders or any other party.

The information and opinions contained in this presentation are provided as at the date of this presentation, are subject to change without notice and do not purport to contain all information that may be required to evaluate the Company. The information in this presentation is in draft form and has not been independently verified. Parts of the financial information in this presentation are preliminary and unaudited. Certain financial information (including percentages) in this presentation has been rounded according to established commercial standards. As a result, the aggregate amounts (sum totals or sub totals or differences or if numbers are put in relation) may not correspond in all cases to the aggregated amounts of the underlying (unrounded) figures appearing elsewhere in this presentation. No reliance may or should be placed for any purpose whatsoever on the information contained in this presentation or on its completeness, accuracy or fairness. None of the Company, its shareholders, or any other party accepts any responsibility whatsoever for the contents of this presentation or warranty, express or implied, is made by any such person in relation to the contents of this presentation. The information in this presentation is of a preliminary and abbreviated nature and may be subject to updating, revision and amendment, and such information which may become apparent or to provide you with any additional information. Recipients should not construe the contents of this presentation as legal, tax, regulatory, fiancial or accounting advice and are urged to consult with their own advisers in relation to such matters. In particular, no representation or warranty is given as to the achievement or reasonableness of, and no representation as othe future.

This presentation may contains forward looking statements. These forward-looking statements can be identified by the use of forward-looking terminology, including the terms "believes," "estimates," "anticipates," "expects," "intends," "may," "will" or "should" or, in each case, their negative, or other variations or comparable terminology. These forward-looking statements include all matters that are not historical facts. They appear in a number of places throughout this presentation and include statements regarding our intentions, beliefs or current expectations concerning, among other things, our prospects, growth, strategies, the industry in which Instone operates and potential or ongoing acquisitions or sales. By their nature, forward-looking statements involve risks and uncertainties because they relate to events and depend on circumstances that may or may not occur in the future. Forward-looking statements are not guarantees of future performance and that the development of our prospects, growth, strategies, the industry in which Instone operates, and the effect of acquisitions or sales on Instone may differ materially from those made in or suggested by the forward-looking statements contained in this presentation. In addition, even if the development of Instone's prospects, growth, strategies and the industry in which Instone operates may not be indicative of our results, liquidity or financial position or of results or developments in subsequent with the forward-looking statements contained in this presentation, those developments may not be indicative of our results, liquidity or financial position or of results or developments in subsequent periods not covered by this presentation. Nothing that is contained in this presentation constitutes or should be treated as an admission concerning the financial position of the Company and/or Instone.



Table of Contents

01 | Instone Overview

- 02 | Portfolio Review
- 03 | Strategic Initiative "Affordable Housing"
- 04 | 9M 2019 Financial Performance
- 05 | Outlook
- 06 | Appendix



2019 Key Achievements

Operational achievements	 Volume of new permits of €1,017m and increased project portfolio of €5.6bn exp. sales volume as of Nov 2019 Successfully concluded financing measures of around €400m to support long-term business growth Corporate acquisition of residential development platform in northern Bavaria Positive 9M 2019 business development – Construction launched for 9 projects (~ €333m exp. sales volume); €315m of concluded sales contracts
Financial performance (9M 2019)	 Adjusted revenues increased by 36% to €302.4m (previous year: €222.5m) Adjusted gross profit margin of 32.7% (previous year: 26.8%) Adjusted EBIT significantly up to €56.7m (previous year: €20.6m) Adjusted Net Income substantially improved to €46.7m (previous year: -€1.7m)
Outlook	 16/09/19: FY 2019 outlook significantly increased taking into consideration new large project in Frankfurt/Main 26/11/19 (Q3 reporting): FY 2019 outlook and medium-term guidance confirmed



Instone is a Leading Residential Developer in Germany



Proven track record

>28 years Management

experience

Since shares and states of the second states of

~1,000 units Sold on average per annum between '15-'18 First mover in building up a nationwide residential developer platform in Germany

Focus on developing modern, urban, multi-family, residential buildings

Established operating platform with **ability to achieve further scale gains**

Attractive project portfolio and identified acquisition opportunities underpinning strong and profitable growth

Prudent approach to risk management Proprietary and tailored management information system

Diligent site selection criteria leading to attractive and consistent returns

Nationwide platform

8 branches + HQ

Present in all key German metropolitan regions

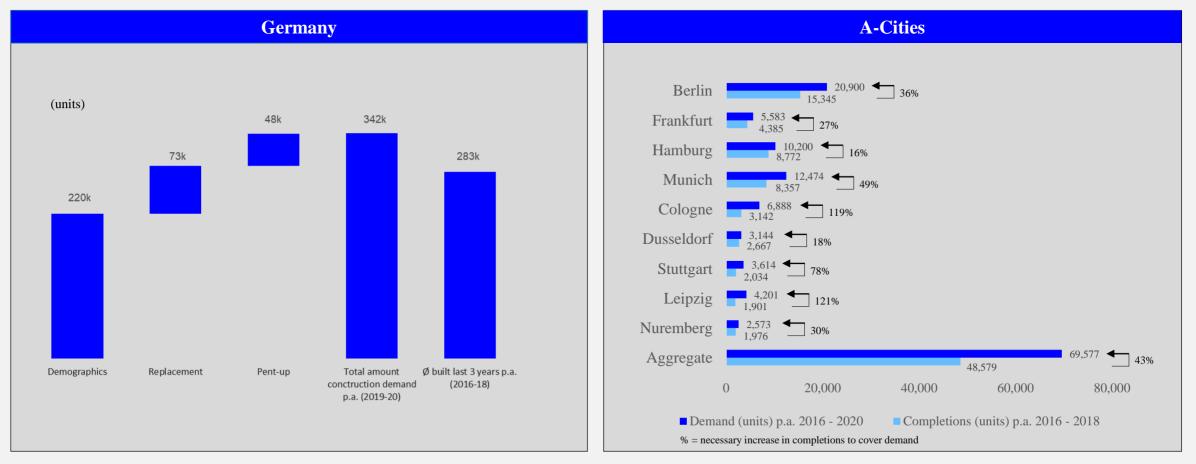
362 Employees (as of 30/09/2019)

Strong project portfolio

~€5.6bn Expected sales volume of project portfolio as of 11/2019 >€1bn Expected sales volume of approved projects p.a. in 2018 and 2019



Persistent Supply Demand Imbalance for Residential Units in Germany





Significant Growth



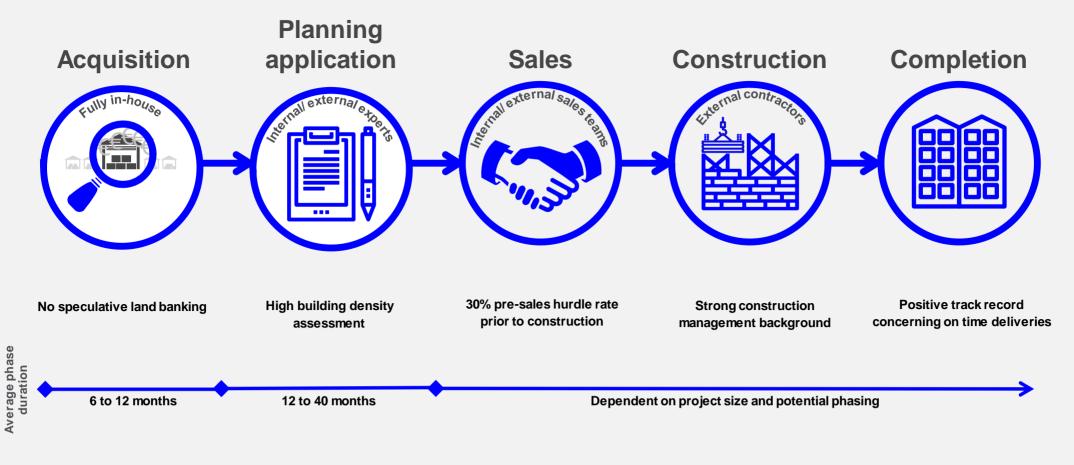
Source: Company information.

7

- (1) Based on expected sales volume for fully developed projects as of 31 December 2014
- (2) Based on expected sales volume for fully developed projects as of 31 December 2016
- (3) Based on expected sales volume for ongoing projects when fully developed as of November 2019



Rigorous Control over the Entire Development Process





Selected Projects



Hamburg ("Amanda") ~€91m GDV; ~167 units



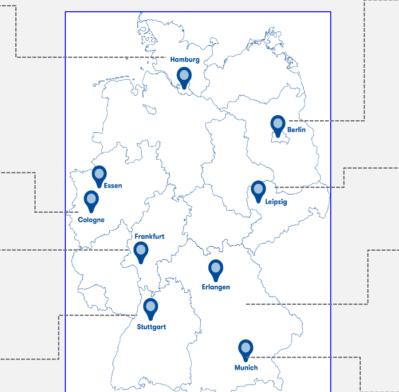
Frankfurt/Main ("Marie") ~€210m GDV; ~239 units



Bonn ("Schumanns Höhe") ~€68m GDV; ~186 units



Herrenberg ("Schwarzwaldstr.") ~€48m GDV; ~117 units





Leipzig ("Heeresbäckerei") ~€122m GDV; ~345 units



Munich ("Therese") ~€136m GDV; ~118 units



Berlin ("Luisenpark") ~€236m GDV; ~560 units



Regensburg ("Marina Bricks") ~€29m GDV; ~50 units





Table of Contents

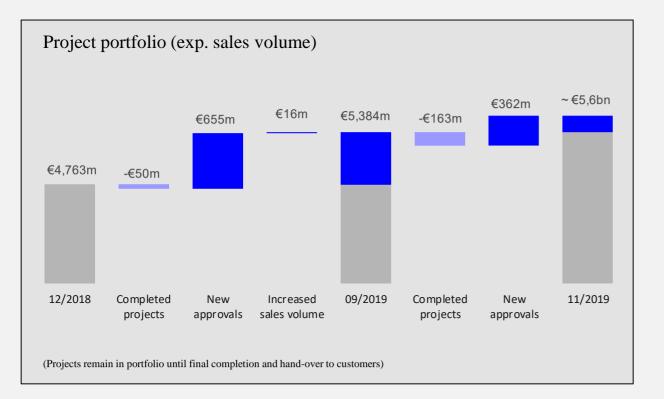
01 | Instone Overview

02 | Portfolio Review

- 03 | Strategic Initiative "Affordable Housing"
- 04 | 9M 2019 Financial Performance
- 05 | Outlook
- 06 | Appendix



Development of Project Portfolio



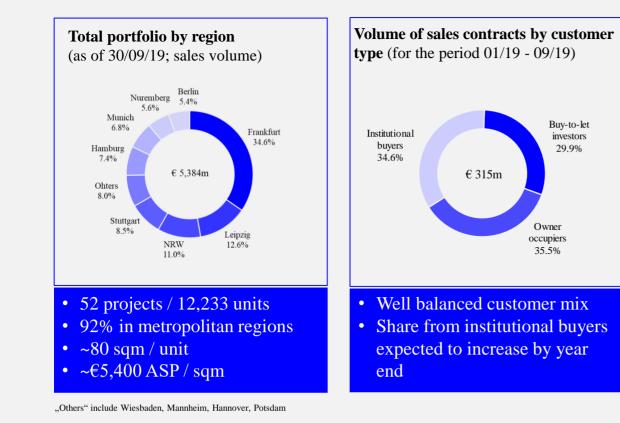
• As of 11/2019 approved new projects with total $\in 1,017$ m expected sales volume

New projects (as of 11/2019):

Project	Exp. sales volume	Exp. Units	
Hamburg / Rothenburgsort	€182m	716	
Herrenberg III / Schäferlinde	€56m	141	
Leipzig / Rosa-Luxemburg-Strasse	€116m	330	
Nuremberg / Seetor	€103m	199	
Nuremberg / Schopenhauerstrasse	€65m	101	
Nuremberg / Stephanstrasse	€65m	461	
Regensburg / Marina Bricks	€29m	50	
Rosenheim / Bahnhofsareal Nord	€22m	151 32	
Erlangen / Kitzmann	€19m		
Subtotal as of 09/19	€655m	2,181	
Bamberg	€73m	227	
Augsburg	€51m	102	
Nuremberg	€49m	101	
Mönchengladbach	€105m	303	
Essen	€68m	212	
Leipzig	€16m	75	
Total as of 11/19	€1,017m	3,201	

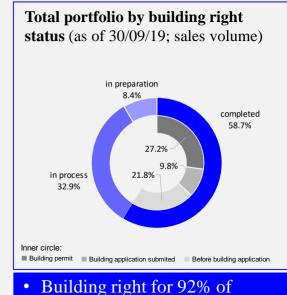


Project Portfolio (as of 30/09/2019)



Total portfolio by development status (as of 30/09/19: sales volume) under construction 26.7% 21.6% 5.0% 1.8% 3.3% pre construction 5.1% pre sale 68.2% Inner circle: Sold Unsold 1) thereof 5.5% of delivered volume of the project portfolio

- €1.7bn sales volume (32% of portfolio) in marketing process
- Thereof €1.3bn (74%) already sold



 Building right for 92% of portfolio completed or in process



Table of Contents

- **01** | Instone Overview
- 02 | Portfolio Review
- **03** | Strategic Initiative "Affordable Housing"
- 04 | 9M 2019 Financial Performance
- 05 | Outlook
- 06 | Appendix



Strategic Initiative "Affordable Housing"

- Instone has spent a considerable amount of time and management focus to develop next to our highly successful core business a differentiated "affordable product"
 - Modular planning: move from prototyping to standardization
 - Introduce lean management and construction processes
 - Avoid costly underground construction, e.g. parking
 - Minimize client optionality
 - Benefit from digital distribution channel
 - Focus on increasingly attractive B and C locations
- The product is expected to be available at price points substantially below our current €5,400 / sqm and is therefore addressing clients between social housing and the classic Instone product
 - ✓ Substantially expand Instone's total addressable market
 - ✓ Introduce more scalable product with significant mid- to long-term growth potential
 - ✓ Improve Instone's economics for "social housing" sections in our traditional product
 - ✓ Attractive margin and return on capital



Table of Contents

- **01** | Instone Overview
- 02 | Portfolio Review
- 03 | Strategic Initiative "Affordable Housing"
- **04** | 9M 2019 Financial Performance
- 05 | Outlook
- 06 | Appendix



9M 2019 Results of Operations

Results of Operations (€m, adj.*)						
	9M 2019	9M 2018	Delta			
Revenues	302.4	222.5	35.9%			
Project cost	-203.5	-162.7	25.1%			
Gross profit	98.9	59.7	65.7%			
Margin	32.7%	26.8%				
Platform cost	-42.2	-39.1	7.9%			
EBIT	56.7	20.6	275%			
Margin	18,8%	9.3%				
Financial Result	-7.3	-6.7	9.0%			
EBT	49.4	13.8	357%			
Margin	16.3%	6.2				
Taxes	-2.7	-15.5	-82.6%			
Tax rate	5.5%	112%				
Net income	46.7	-1.7	>100%			

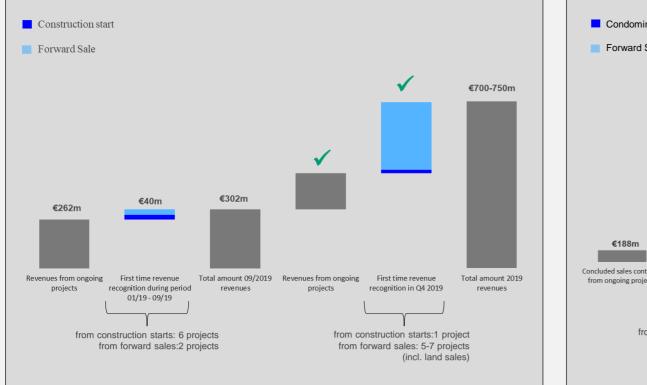
• Gross profit margin of 32.7% reflects exceptionally high share of revenue contribution from high margin projects in first nine month 2019

€m	9M 2019	9M 2018
EBIT	46.3	8.3
рра	6.4	12.3
Non-recurring items	4.0	-
Adj. EBIT	56.7	20.6

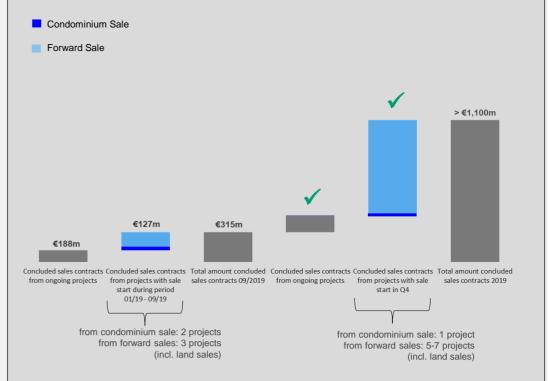
- 18.8% EBIT margin driven by strong gross margin and economies of scale
- Tax rate at 5.5% due to recognition of tax loss carryforwards (following approval of a domination and profit transfer agreement with a subsidiary)

*adjusted for ppa and non-recurring items





Revenue Recognition (illustrative) Volume of Sales Contracts (illustrative)



(Revenue recognition under Instone Group's adjusted results of operations, which is the basis of the Company's forecast, will continue to reflect share deals and asset deals in the same way, i.e. equivalent to the requirements stipulated in 17 IFRS 15 irrespective of an expected IFRS IC decision to exclude share deals from revenue recognition over time in accordance with IFRS 15)



Operating Cash Flow

In € million	9M 2019	9M 2018
EBITDA	59.7	21.0
Other non-cash items	-2.8	-2.8
Taxes paid	-10.2	-10.9
Change in working capital	-78.6^{1}	-35.1
thereof new land plot acquisition payments	-93.7	-28.5
Operating cash flow	-32.0	-27.8^{2}
Operating cash flow excl. investments	61.7	0.7

¹ without changes of business acquisition of S&P Stadtbau

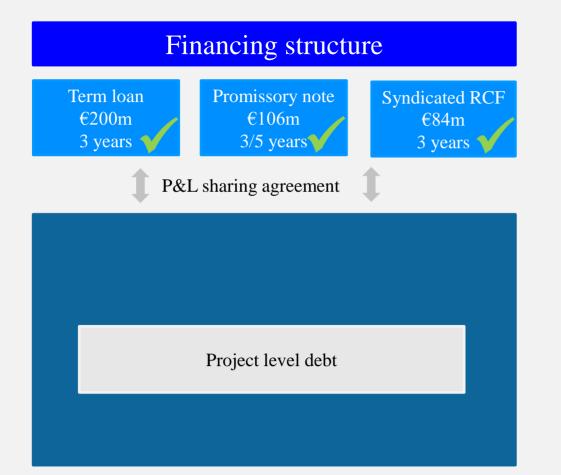
² without reimbursements of IPO costs from former shareholder

Leverage

In € million	9M 2019	FY 2018
Corporate debt	171.7	66.1
Project related debt	279.8	199.5
Financial debt	451.5	265.5
- Cash and cash equivalents	162.8	88.0
Net financial debt	288.7	177.5
		_
EBITDA (adjusted) (LTM)	88.9	50.2
Net debt/adjusted EBITDA	3.2x	3.5x
Gross corporate debt / adjusted EBITDA less project interest expenses	2.2x	1.6x



Financing Structure Provides Basis for Growth



- Corporate level refinancing of around €400m secured
- Cost of debt and complexity of corporate level financing structure reduced
- New structure based on three financing instruments, arranged with diversified group of lenders
- Termed out corporate level debt maturities to between three and five years



Table of Contents

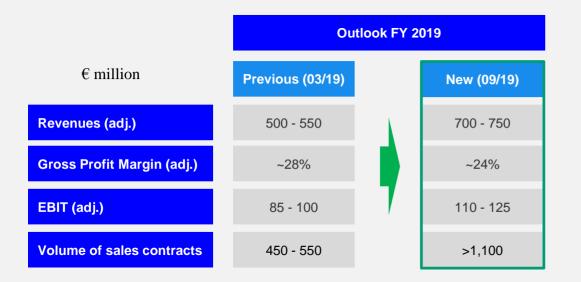
- **01** | Instone Overview
- 02 | Portfolio Review
- 03 | Strategic Initiative "Affordable Housing"
- 04 | 9M 2019 Financial Performance

05 | Outlook

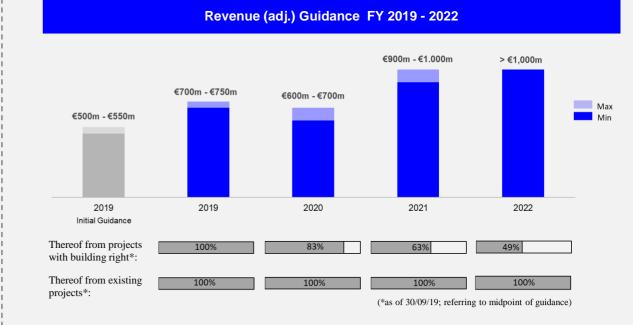
06 | Appendix



Confirmed FY 2019 Outlook and Midterm Revenue Guidance



- Increased FY 2019 outlook considering project "Westville"(Frankfurt/Main)
- Adj. gross margin of ~24% assumed to be lower than previous outlook due to forward sale of new large project in Frankfurt/Main. Not considering this project adj. gross margin of ~28% would have been confirmed.



• Midterm revenue guidance fully covered by existing projects

21 (Revenue recognition under Instone Group's adjusted results of operations, which is the basis of the Company's forecast, will continue to reflect share deals and asset deals in the same way, i.e. equivalent to the requirements stipulated in IFRS 15 irrespective of an expected IFRS IC decision to exclude share deals from revenue recognition over time in accordance with IFRS 15)



Table of Contents

- **01** | Instone Overview
- 02 | Portfolio Review
- 03 | Strategic Initiative "Affordable Housing"
- 04 | 9M 2019 Financial Performance
- 05 | Outlook

06 | Appendix

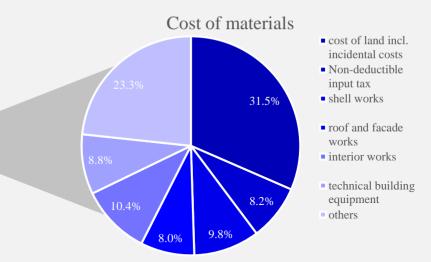


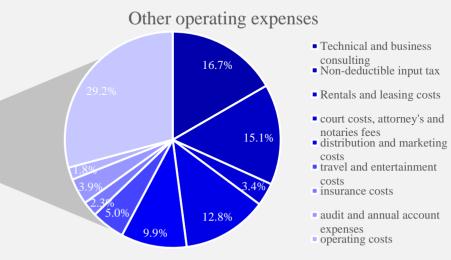
Project Cost

Platform Cost

9M 2019	€k
Cost of materials	-286,251
Changes in inventories	+87,344
Indirect sales cost	-1,778
Capitalized interest on changes in inventories	-2,804
Total project cost	-203,490

9M 2019	€k
Personnel expenses	-25,412
Other operating income	+2,388
Other operating expenses	-24,918
Indirect sales cost	+1,778
Non-Recurring Costs ¹	+3,976
Total platform cost	-42,188





¹ including transaction costs from business acquisition and acquisition costs resulting from effects in previous years



Income statement (reported)

In €m	9M 2019	9M 2018 ¹
1 Total revenue	296.4	210.2
Changes in inventories	86.8	24.5
, and the second s	383.2	234.7
Other operating income	2.4	1.3
2 Cost of materials	-286.1	-185.2
3 Staff costs	-25.4	-22.6
Other operating expenses	-22.0	-18.7
Depreciation and amortization	-3.0	-0.4
Earnings from operative activities	49.1	9.1
Income from associated affiliates	0.0	-2.2
Other net income from investments	0.0	2.1
Finance income	1.4	1.0
4 Finance costs	-11.8	-8.4
Changes of securities classified as financial assets	0.2	-0.1
EBT (reported)	39.0	1.6
5 Income taxes	-0.6	-11.6
Net income (reported)	38.5	-10.0

Commentary

- 1 For the nine months to 30 September 2019, the Instone Group significantly increased its year on year revenues to €296.4 million (previous year: €210.2 million). New sales contracts concluded in the nine-months to September 2019 as well as construction progress related to projects in revenue recognition led to a year on year increase in revenues of €86.2 million versus the previous year period.
- 2 Cost of materials increased to €286.1 million (previous year: €185.2 million) reflecting land price payments in relation to new as well as previously secured projects and increased construction activities.
- 3 Staff costs in the first nine month of 2019 amounted to €25.4 million (previous year: €22,6 million) reflecting the increase in FTEs to 293.0 (previous year: 258.6).
- 4 The increase of financing costs compared to the same period of last year, is related to the increase in gross debt.
- 5 Income taxes for the first nine months of the current year are about €-0.6 million (previous year: €-11.6 million). The favorable development and corresponding IFRS tax rate reflects the first time recognition of tax loss carry-forwards in fiscal year 2019.

¹ Previous year's figure adjusted



Condensed balance sheet

	In €m	30/09/2019	FY 2018
	Non-current assets	21.3	2.8
6	Inventories	547.8	404.4
7	Contract assets	156.6	158.5
	Other receivables	26.6	33.0
	Cash and cash equivalents	162.8	88.0
	Current assets	893.8	683.8
	Total assets	915.2	686.6
	Total equity	285.8	246.7
8	Financial liabilities	321.7	177.7
	Other provisions and liabilities	17.3	8.5
	Deferred tax liabilities	34.9	32.2
	Non-current liabilities	373.9	218.4
	Financial liabilities	129.8	87.8
9	Trade payables	73.6	78.3
	Other provisions and liabilities	52.1	55.1
	Current liabilities	255.5	482.7
	Total equity and liabilities	915.2	686.6

Commentary

- 6 As at 30 September 2019, inventories increased to €547.8 million (31 December 2018: €404.4 million) construction progress as well as land acquisitions. Approximately €70.1 of inventories are related to the first time consolidation of the activities acquired from S&P Stadtbau.
 - Gross contract assets decreased slightly to €459.9 million (31 December 2018: €466.9 million), reflecting deliveries of completed projects. Advance payments received from customers amounted to €310.0 million (31 December 2018: €318.1 million). Capitalised direct sales costs fell to €6.8 million (31 December 2018: €9.7 million). The balance of these items resulted in a moderate reduction in (net) contract assets to €156.7 million (31 December 2018: €158.5 million).

8 Short and Long-term financial liabilities increased to €451.5 million as at 30 September 2019 (31 December 2018: €265.6 million) reflecting new land acquisitions and financing of construction progress in our ongoing projects.

9 Trade payables decreased to €73.6 million (31 December 2018: €78.3 million).



Condensed cash flow statement

	In €m		
		9M 2019	9M 2018 ¹
	Consolidated earnings	38.5	-10.0
	Other non-cash income and expenses	7.2	33.5
	Decrease / increase of inventories, contract assets, trade receivables and other assets	-60.3	197.5
	Increase / decrease of contract liabilities, trade payables and other liabilities	-7.2	-208.4
	Income taxes paid	-10.2	-10.9
0	Cash flow from operating activities	-32.0	1.7
1	Cash flow from investing activities	-33.7	2.1
	Free cash flow	-65.7	3.8
	Increase of issued capital incl. contributions to capital reserves	0.0	150.5
	Increase from other neutral changes in equity	0.0	-9.1
	Repayment of shareholder loans / Payout to non-controlling interests	0.0	-28.3
	Cash proceeds from borrowings	392.7	49.4
	Cash repayments of borrowings	-246.4	-82.7
	Interest paid	-5.9	-4.3
2	Cash flow from financing activities	140.5	75.7
	Cash change	74.8	79.5
	Cash and cash equivalents at the beginning of the period	88.0	73.6
	Cash and cash equivalents at the end of the period	162.8	153.2

Commentary

- Operating cash flow for the nine months to 30 September 2019 amounted to €- 32.0 million (previous year: €1.7 million). The number includes approximately €93.7 million in relation to land acquisition payments including for our "City Prague", Stuttgart, "Rote Kaserne", Potsdam, "Garden City", Dortmund, "Wiesbaden-Delkenheim", "Friedberger Landstraße" and "Idsteiner Straße", both Frankurt a.M. , "Kösliner Weg", Hamburg, "Rothensburgsort", Hamburg, "Schäferlinde", Herrenberg projects.
- Investing cash flow is mainly influenced by outflows of €31.8 million for our acquisition of S&P Stadtbau
- Cash flow from financing activities for the first nine months of 2019 amounted to €140.5 million (previous year: €75.7 million). The figure reflects new financings of €392.7 million and repayments for terminated loans of €246.4 million.

¹ Previous year's figure adjusted



Project Portfolio Key Figures

In € million	Q3 19	Q2 19	Q1 19	Q4 18	Q3 18	Q2 18	Q1 18
Volume of sales contracts	183.1	69.0	62.8	206.2	104.2	120.0	30.0
Project Portfolio (as of)	5,384.1	5,091.7	4,790.2	4,763.2	3,620.3	3,589.1	3,408.5
thereof already sold (as of)	1,261.1	1,128.7	1,061.1	998.2	971.9	867.8	779.9

In units	Q3 19	Q2 19	Q1 19	Q4 18	Q3 18	Q2 18	Q1 18
Volume of sales contracts	380	120	170	459	245	273	56
Project Portfolio (as of)	12,233	11,628	11,041	11,041	8,924	8,863	8,355
thereof already sold (as of)	2,944	2,684	2,564	2,395	2,283	2,038	1,849

(Unless otherwise stated, the figures are quarterly values)



9M 2019 – Revenue Contribution (Top Projects)

Project	City	Adj. Revenues (€m)
Quartier Stallschreiber Strasse / Luisenpark	Berlin	68.2
Wohnen am Kurpark / Wilhelm IX	Wiesbaden	40.3
Marienkrankenhaus	Frankfurt/Main	34.5
Heeresbäckerei	Leipzig	30.5
City Prag – Wohnen im Theaterviertel	Stuttgart	24.6
Franklin	Mannheim	18.4
Niederkasseler Lohweg	Dusseldorf	18.4
Sebastianstrasse / Schumanns Höhe	Bonn	15.1
Rebstock	Frankfurt/Main	14.9
west.side	Bonn	12.4
Others		25.1
Total		302.4



9M 2019 – Volume of Concluded Sales Contracts (Top Projects)

Project	City	Volume (€m)	Units
Niederkasseler Lohweg	Dusseldorf	NA^1	221
Quartier Stallschreiber Strasse / Luisenpark	Berlin	55.1	100
Marienkrankenhaus	Frankfurt/Main	40.5	42
Sebastianstrasse / Schumanns Höhe	Bonn	26.6	61
Wohnen am Kurpark / Wilhelms IX	Wiesbaden	23.4	34
Schulterblatt	Hamburg	15.3	67
Theaterfabrik	Leipzig	14.7	50
Schwarzwaldstrasse	Herrenberg	14.7	36
Kantstrasse 55-57 (property)	Leipzig	11.5	4
Marina Bricks	Regensburg	10.0	20
Others		103.1 ²	35
Total		314.9	670

¹ The parties to the contract have agreed not to disclose the purchase price. ² Figure includes volume from project "Niederkasseler Lohweg".



9M 2019 – Construction Launches

Project	City	Exp. Sales Volume (€m)	Units
City-Prag – Wohnen im Theaterviertel	Stuttgart	~110	~250
Sebastianstrasse / Schumanns Höhe	Bonn	~68	~185
Schwarzwaldstrasse	Herrenberg	~48	~115
West.side	Bonn	~35	~115
Marina Bricks	Regensburg	~29	~50
Theaterfabrik	Leipzig	~20	~75
Marie (social housing part)	Frankfurt/Main	~11	~55
Friedrich-Ebert-Strasse	Leipzig	~10	~15
Fregestrasse	Leipzig	~2	~5
Total		~333	~865



Sales Offer as of 30/09/19 (Top Projects)

Project	City	Sales volume (€m)	Units
Marienkrankenhaus	Frankfurt	109.9	92
Beethovenpark	Augsburg	101.4	309
Schulterblatt "Amanda"	Hamburg	77.2	100
Quartier Stallschreiber Strasse / Luisenpark	Berlin	33.6	40
Schwarzwaldstrasse	Herrenberg	33.5	78
Others		~94.4	137
Total		~450.0	756



Project Portfolio as of 30/09/19 (projects >€30m sales volume, representing total: ~€5.1bn)

Project	Location	Sales volume (expected)	Land plot acquired	Building right obtained	Sales started	Construction started
Hamburg						
Schulterblatt "Amanda"	Hamburg	94 Mio. €		•	•	
Kösliner Weg	Norderstedt-Garstedt	102 Mio. €	•			
Sportplatz Bult	Hannover	120 Mio. €				
Rothenburgsort	Hamburg	182 Mio. €	•			
Berlin						
Quartier Stallschreiber Straße / Luisenpark	Berlin	236 Mio. €		•		•
Wendenschlossstr.	Berlin	55 Mio. €		•		
Rote Kaserne West	Potsdam	49 Mio. €	•	•		
NRW						
Sebastianstraße / Schumanns Höhe	Bonn	69 Mio.€		•		•
Niederkasseler Lohweg	Dusseldorf	NA	•		•	
Dusseldorf Unterbach / Wohnen am Hochfeld	Dusseldorf	157 Mio. €				
west.side	Bonn	186 Mio. €		•	•	
Gartenstadtquartier	Dortmund	100 Mio.€				

32 | a) Status as of 30.09.2019

b) Semi-filled circle means that the milestone has yet been achieved for sections of the project (land plot acquisition, start of sales or construction). Concerning the building right the semi-filled circle means that the zoning process has been initiated. No circle for "land plot acquired" means that the land has not yet been purchased but secured by contract.



Project Portfolio as of 30/09/19 (projects >€30m sales volume, representing total: ~€5.1bn)

Project	Location	Sales volume (expected)	Land plot acquired	Building right obtained	Sales started	Construction started
Rhine-Main		(onpotted)		Obtained	Started	Started
Wiesbaden-Delkenheim, Lange Seegewann	Wiesbaden	92 Mio.€		•		
Siemens-Areal	Frankfurt am Main	546 Mio.€	•	0		
Marienkrankenhaus	Frankfurt am Main	210 Mio.€	•	•		•
Rebstock	Frankfurt am Main	50 Mio. €	•	•	•	•
Friedberger Landstraße	Frankfurt am Main	324 Mio. €		•		
Elisabethenareal	Frankfurt am Main	58 Mio. €				
Wohnen am Kurpark / Wilhelms IX	Wiesbaden	103 Mio. €		•		•
Steinbacher Hohl	Frankfurt am Main	42 Mio. €		•		
Gallus	Frankfurt am Main	41 Mio. €		•		
Westville	Frankfurt am Main	592 Mio. €		•		
Leipzig						
Heeresbäckerei	Leipzig	122 Mio. €	•	•	•	•
Semmelweisstraße	Leipzig	73 Mio. €		•		
Parkresidenz	Leipzig	250 Mio. €				
Rosa-Luxemburg-Straße	Leipzig	114 Mio. €		•		

33 | a) Status as of 30.09.2019

b) Semi-filled circle means that the milestone has yet been achieved for sections of the project (land plot acquisition, start of sales or construction). Concerning the building right the semi-filled circle means that the zoning process has been initiated. No circle for "land plot acquired" means that the land has not yet been purchased but secured by contract.



Project Portfolio as of 30/09/19 (projects >€30m sales volume, representing total: ~€5.1bn)

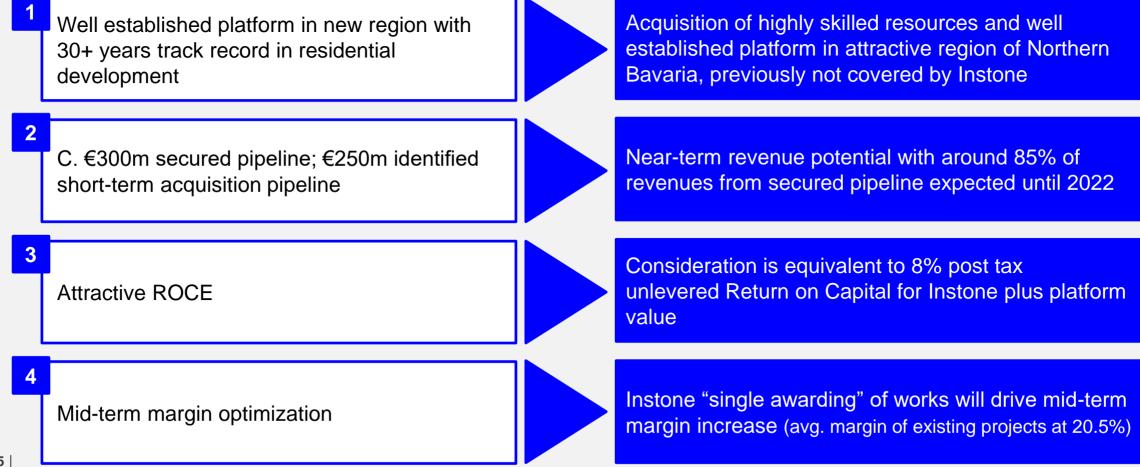
Project	Location	Sales volume (expected)	Land plot acquired	Building right obtained	Sales started	Constructio started
Baden-Wurttemberg						
City-Prag - Wohnen im Theaterviertel	Stuttgart	126 Mio. €	•	•	•	•
Franklin	Mannheim	69 Mio. €	•		•	•
Schwarzwaldstraße	Herrenberg	48 Mio. €	•		•	•
S`LEDERER	Schorndorf	87 Mio. €	•	•		
Neckartalterrassen	Rottenburg	140 Mio. €	•	•		
Schäferlinde	Herrenberg	56 Mio. €	•			
Bavaria South						
Therese	Munich	136 Mio.€	•	•		•
Ottobrunner Straße 90/92	Munich	83 Mio. €	•			
Beethovenpark	Augsburg	147 Mio. €	•	•	•	
Bavaria North						
Schopenhauerstraße	Nuremberg	65 Mio.€	•	•		
Stephanstraße	Nuremberg	65 Mio.€	•			

34 | a) Status as of 30.09.2019

b) Semi-filled circle means that the milestone has yet been achieved for sections of the project (land plot acquisition, start of sales or construction). Concerning the building right the semi-filled circle means that the zoning process has been initiated. No circle for "land plot acquired" means that the land has not yet been purchased but secured by contract.



Acquisition of S&P Stadtbau (Transaction Highlights and Rationale)





Summary Transaction Terms and Financing (Acquisition of S&P Stadtbau)

Total consideration of €74m for all outstanding equity and financial debt and including all transaction costs

- €4m consideration for the platform
- €67.5m consideration for acquired projects; equivalent to 8% post tax unlevered return on capital for Instone
- €2.5m transaction cost

Agreed earn-out for additional pre-identified 4 projects

- Consideration will be equivalent to 8% unlevered return on capital for Instone
- Earn-out limited to projects actually delivered within 7 months post closing (closing expected for end of August)

Cooperation agreement with Sontowski & Partner Group targeting joint development of mixed use quarters where Instone will cover the residential development part

Transaction will not require external financing

- c €40m of project level debt expected to remain in place; terms in line with other Instone project level financing agreements
- c €34m of total to be paid from cash at hand based on recent corporate level debt financings
- Transaction results in pro-forma post acquisition leverage as of Q2 2019 of 3.5x Net Debt to LTM adjusted EBITDA



37

Rent regulation: Proposals of Federal Government & Berlin Senat

Federal Government	Berlin Senat (proposal for Berlin only)	
<u>Mietpreisbremse</u>	Mietendeckel "Rent cap"	Proposed time table:
 The "Mietpreisbremse" shall be extended by 5 years until 2025 The period under review for the determination of the "Mietspiegel" (basis for "Mietpreisbremse") shall be extended from currently 4 to 6 years In case of re-letting the new rent may still exceed the "Mietspiegel" by max. 10% Overpaid rent can be reclaimed by the tenant retroactively for a period of 2.5 years after conclusion of the rental contract New built apartments remain exempt from the "Mietpreisbremse" (incl. apartments being used and leased for the first time after 1 Oct 2014) Federal Government targeting rapid parliamentary implementation of the new regulations (by YE 2019) 	 Properties built after Jan 1, 2014 and subsidised/rent-controlled properties are excempt from rent cap, excemption includes any re-lettings Rents for multi-family properties will be frozen at levels as of 18/06/19 for a period of 5 years Rent caps will be calculated on the basis of the 2013 "Mietspiegel" plus 13.5% reflecting the increase of household income since then Different rent caps apply subject to year of construction-and quality. The rent ceiling range will be €6.45-9.80/sqm/month. Frozen in-place rents will be subject to an annual inflation-based increase of 1.3% from 2022 onwards Sitting tenants can apply for rent reduction if current rents are exceeding relevant rent ceilings by more than 20%. Rent reduction to the level of 20% above rent ceiling will only be implemented 9 months after the new law has been in place. New letting rent cannot exceed the relevant rent cap Rent increases after modernisation works (related to climate protection or barrier-free access) will be allowed up to an amount of €1.00/sqm without prior approval. Approval will be required for modernisation where rent increases will exceed €1.00/sqm (Berlin might provide subsidies for higher investments) Berlin CDU/CSU Group announces lawsuit against Mietendeckel due to constitutional concerns 	DateEvent18 JunSenate approved key elements of proposed law31 AugDraft law available18 OctSenate approved final version of law31 Oct -Berlin parliament debates draft20 DecParliament approves law15 JanFormal meeting of the housing commission in Berlin30 JanSecond reading of draft bill in Berlin house of representatives and formal executionFeb-MarImplementation of new lawThereafterFast track constitutional review will be put for yote by CDU

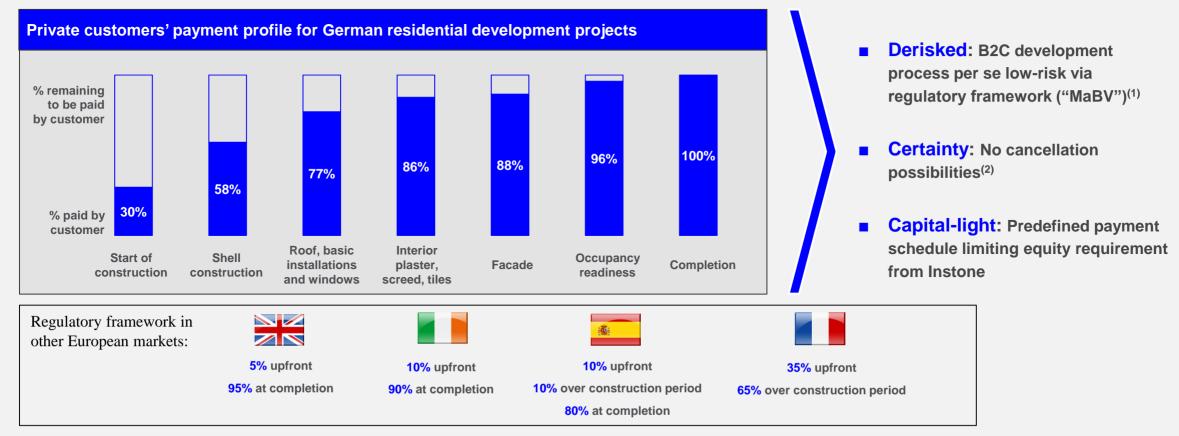


Assessment of Instone Customer Sensitivity

	Owner occupiers	Institutional buyers	Buy to let investors
Relevance	 Will continue to be the largest single source of sales for Instone Affordability remains strong and with compelling ownership vs rent economics 	 Municipal and state owned property companies key buyers of rent restricted units Pension funds and insurance companies active buyers of Instone projects to cover regular payment obligations 	 Historically focused on Instones listed property projects considering significant tax benefits In addition, strong and consistent interest to buy small to medium sized new build appartments
Key benfits for Instone	 Attractive customer group and still on average prepared to pay a premium over institutional buyers Huge pent-up demand and lack of comparable products in rental market Attractive financing environment 	 Pricing increasingly competitive In selective instances exceeding owner occupier sales prices for the right product and location Significant pressure to invest in yielding assets expected to accelerate in light of depressed rates environment 	 Additional source of demand with broader regional flexibility compared to owner occupiers Less focused on immediate yield Looking for save haven investment alternatives with mid- to long term capital appreciation potential Typical investment of €200,000 – 300,000 Significant share of repeat customers
Sensitivity to rent regutation	 Expected to be essentially insensitive to rent regulation More likely to increase demand to buy as rent regulation will reduce available product 	 Berlin currently uninvestable for most institutions Expected to further increase focus on new built versus standing properties outside of Berlin Appetite to invest (outside Berlin) remains unabated 	 Financing cost vs initial rental yield more relevant than rental regulation



Favourable Regulatory Framework in Germany – Construction costs covered by customers' regular payments

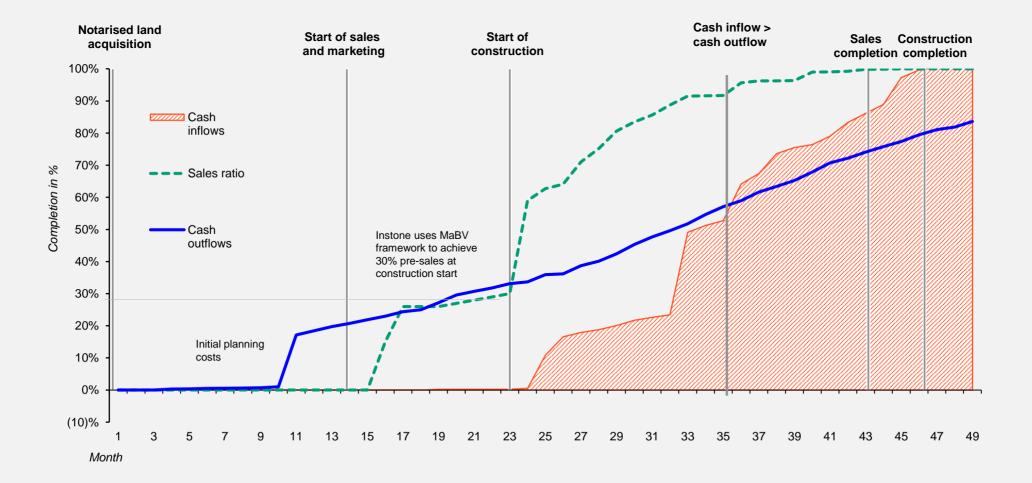


39 (1) MaBV - Real estate agent and commercial construction industry ordinance ("Makler- und Bauträgerverordnung")

(2) Unless significant delays occur and are not solved within a set reasonable deadline.

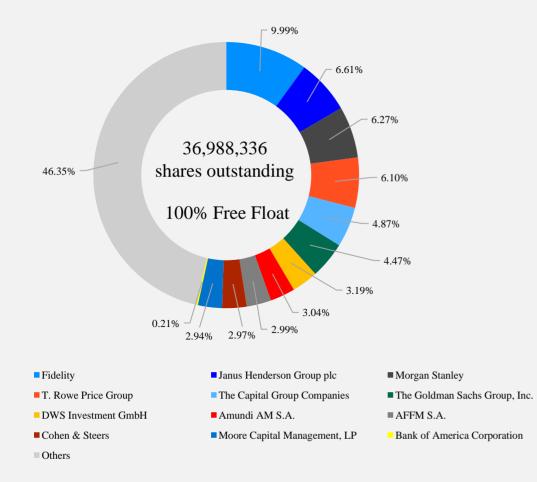


Typical Project Cash Flow Profile





Instone Shareholders:



Financial Calendar 2020:

19 March	Publication of annual report 2019
28 May	Publication of quarterly group statement as of 31/03/2020
9 June	Annual General Meeting, Essen
27 August	Publication of group interim report as of 30/06/2020
26 Nov	Publication of quarterly group statement as of 30/09/2020

Investor Relations Contact:

Thomas Eisenlohr (Head of Investor Relations) Instone Real Estate Group AG Grugaplatz 2-4, 45131 Essen T +49 201 45355-365 | F +49 201 45355-904 thomas.eisenlohr@instone.de investorrelations@instone.de www.instone.de