Fresenius Medical Care

Sanford C. Bernstein

8th Annual Strategic Decisions Conference
London, September 20, 2011



Safe Harbor Statement: This presentation includes certain forward-looking statements within the meaning of Section 27A of the U.S. Securities Act of 1933, as amended, and Section 21E of the U.S. Securities Act of 1934, as amended. Actual results could differ materially from those included in the forward-looking statements due to various risk factors and uncertainties, including changes in business, economic competitive conditions, regulatory reforms, foreign exchange rate fluctuations, uncertainties in litigation or investigative proceedings and the availability of financing. These and other risks and uncertainties are discussed in detail in Fresenius Medical Care AG & Co. KGaA's (FMC AG & Co. KGaA) reports filed with the Securities and Exchange Commission (SEC) and the German Exchange Commission (Deutsche Börse).

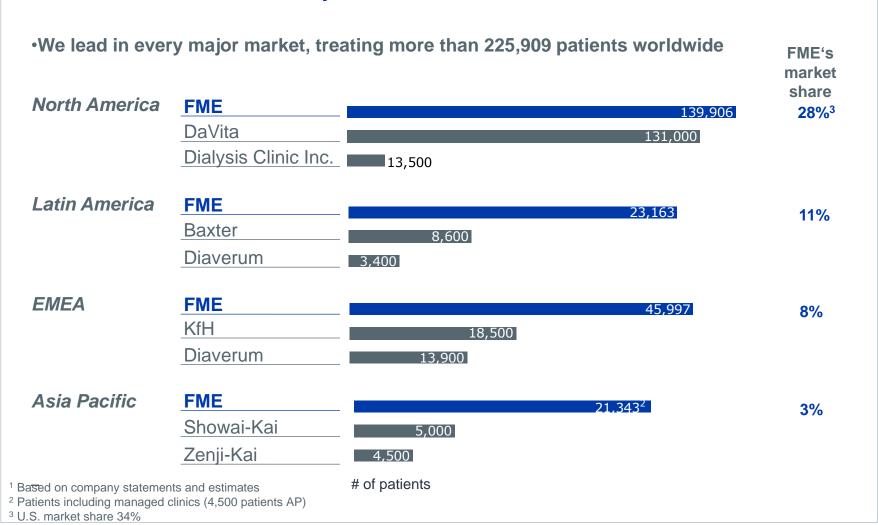


Q2 | Dialysis Services Global

	Clinics	Patients	Treatments (in millions)
► Total	2,838	225,909	16.5
Growth vs. June 30, 2010	+ 10%	+ 12%	+ 9%
North America	1,826	139,906	10.6
Growth vs. June 30, 2010	+ 2%	+ 4%	+ 4%
International	1,012	86,003	5.9
Europe	569	45,997	2.9
Latin America	200	23,163	1.8
Asia-Pacific	243	16,843	1.2



World Leader in Dialysis Services¹





Market Position by Major Product Groups 2010

	Rank 1	Rank 2
Dialyzers	FME	Gambro
Dialysis machines	FME	Gambro
Hemodialysis concentrates	FME	Fuso
Bloodlines	FME	Gambro
Peritoneal dialysis products	Baxter	FME

Dialyzers



Dialysis machines



Produced more than ~92,000,000 dialyzers in 2010



2011 | Sales and earning outlook confirmed

- Another record year to be expected
- ▶ For 2011 strong revenue growth and further earnings momentum expected

FY 2011
> 13,000
1,070 – 1,090
~ 5%
~ 1,900
< 3.0



2010 | 2011 – Product Launches













Vertical Integrated Care Provider **Integrated Care** Renal Therapy Drugs Products



Global Footprint Dialysis clinics Major Production Sites North America: 1,826 clinics Europe: 569 clinics Asia-Pacific: 295 clinics1 Latin America: 200 clinics **Headquarters**

St. Wendel

Germany

Schweinfurt

Germany

Ogden

U.S.

Guadalajara

Mexico

Reynosa

Mexico

L' Arbresle

France



Walnut

Creek

U.S.

Cremona

Italy

JiangSu

China

Buzen 4

Japan

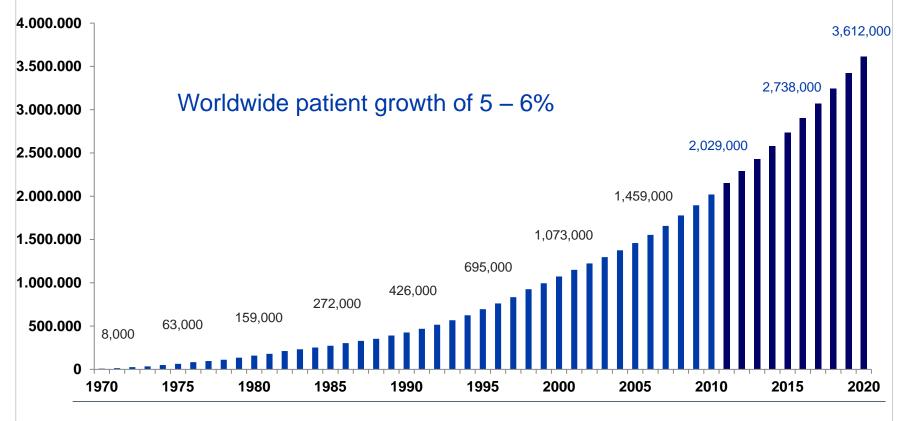
Inukai

Japan

¹ Clinics including managed clinics

Development of Dialysis Patient Population

2020: Estimates suggest an increase to nearly 4 million dialysis patients





Market Opportunity by Region with Integrated Care \$90.0 \$85.0 \$80.0 \$68.0 \$28.0 \$70.0 ■ Asia-Pacific \$60.0 \$22.0 \$4.0 Latin America \$50.0 \$3.0 ■ Europe \$25.0 \$40.0 \$35.0 \$20.0 North America \$30.0 \$11.5 **Dialysis Products &** \$1.0 **Services** \$20.0 \$ 27 B \$10.0 \$28.0 \$23.0 \$10.0 \$12.5 \$0.0 In billions 2000 2010 2015



New Clinic - Renal Services Center

Doubling the Patients treated by a "Clinic"

<u>HD</u>

Renal Services Center

PD

Home Hemo

Dialysis 3X / Week



Dialysis Clinic

3X / Week + Nocturnal



PD

- CAPD
- APD
- Wearable Kidney



Assisted Dialysis 3 – 5 X / Week



Just like Home







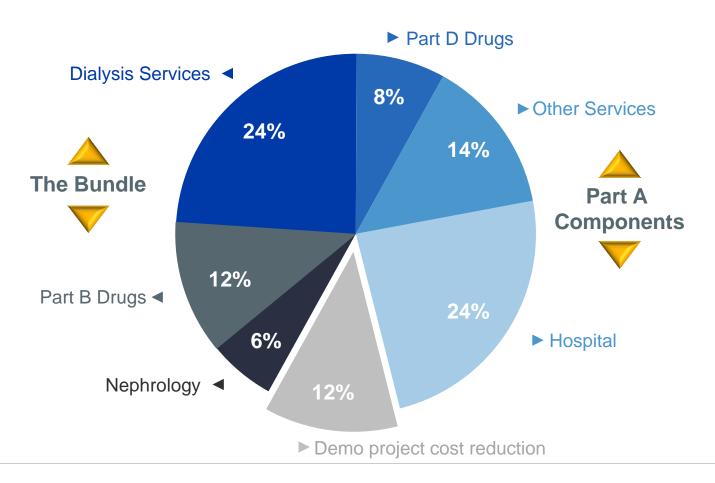
Areas to Improve Dialysis Outcomes ► Anemia Hydration **◄** Bone Mineral **◄** ▶ New Dialysis Therapies Metabolism Online Hemodiafiltration Nocturnal Clinic Dialysis RightCare at the Nutrition & ◀ Beginning and on Return Inflammation RightStart®



RightReturn[®]

Global Strategy: Integrated Care Model

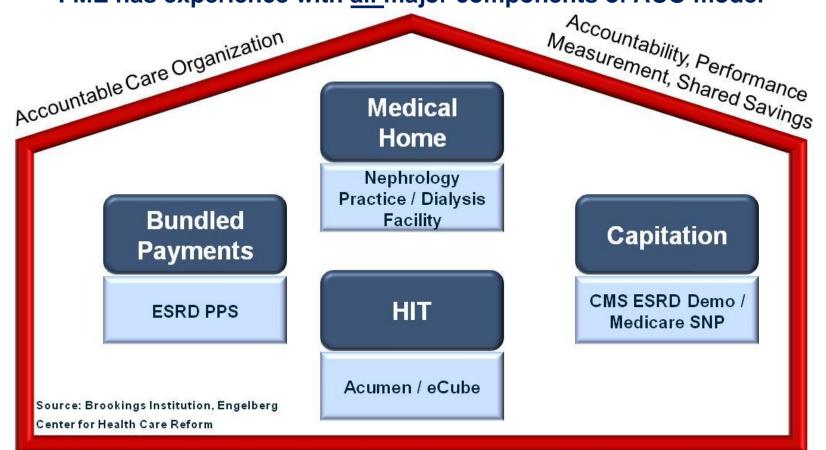
ESRD Demonstration Project / FME Cost Model





Accountable Care Organizations (ACOS)







Summary

Fresenius Medical Care is well Positioned to Influence the Future of Dialysis to the Benefit of all Stakeholders



CREATING A FUTURE WORTH LIVING. FOR PEOPLE. WORLDWIDE. EVERY DAY.

Thank you very much for your attention!



Contacts



Fresenius Medical Care

Investor Relations

Else-Kröner-Str. 1

61352 Bad Homburg v.d.H.

Ticker: FME or FMS (NYSE)

- WKN: 578 580

- ISIN: DE00057858002

▶ Oliver Maier Head of Investor Relations and Corporate Communications

Tel: +49 (0) 6172 – 609 – 2601 Email: Oliver.Maier@fmc-ag.com

▶ Gerrit Jost

Tel: +49 (0) 6172 - 609 - 5216Email: <u>Gerrit.Jost@fmc-ag.com</u>

► Terry Morris

Tel: +1800 - 948 - 2538Email: $\underline{\text{Terry.Morris@fmc-na.com}}$



Financial Calendar*

Fresenius Medical Care

•02.11.2011	Report on 1 st – 3 rd quarter 2011
-------------	--

•21.02.2012 Report on Fiscal Year 2011

•03.05.2012 Report on 1st quarter 2012

•10.05.2012 Annual General Meeting, Frankfurt/Main

•01.08.2012 Report on 1st half 2012

•31.10.2012 Report on 1st – 3rd quarter 2012

^{*} Please notice that these dates might be subject to change



Fresenius Medical Care

Sanford C. Bernstein

8th Annual Strategic Decisions Conference
London, September 20, 2011

