

Investor Call on 9M 2023 figures

November 14, 2023

Jörg Tewes (CEO) and Jan-Dirk Henrich (CFO)





Jörg Tewes, CEO



Jan-Dirk Henrich, CFO/COO

Topics for today

- 1. Business Performance 9M 2023
- 2. Financial Results 9M 2023
- 3. Outlook full year 2023
- 4. Q&A

Exasol

Disclaimer

This presentation contains future-oriented, forward-looking statements ("Forward-looking Statements"), estimates, opinions, projections and forecasts representing the current assessments and views with respect to anticipated future performance of Exasol AG. These assessments, views and Forward-looking Statements are subject to changes. There are uncertain conditions that are for the most part difficult to predict and are beyond the control of Exasol AG. Exasol AG is not under any obligation to publish any information resulting in changes in framework conditions or to publish revised information.

The information in this presentation as well as the Forward-looking Statements are of preliminary and abbreviated nature and may be subject to updating, revision and amendment, and such information may change materially. Neither Exasol AG nor any of its directors, officers, employees, agents or affiliates undertakes or is under any duty to update this presentation or to correct any inaccuracies in any such information which may become apparent or to provide any additional information.

The Forward-looking Statements can be identified by the use of forward-looking terminology, including the terms "believes", "estimates", "anticipates", "expects", "intends", "aims", "plans", "predicts", "may", "will" or "should" or, in each case, their negative, or other variations or comparable terminology. These Forward-looking Statements include all matters that are not historical facts. They appear in a number of places throughout this presentation and include statements regarding Exasol's intentions, beliefs or current expectations concerning, among other things, Exasol's prospects, growth, strategies, the industry in which it operates and potential or ongoing acquisitions. By their nature, Forward-looking Statements involve significant risks and uncertainties, because they relate to events and depend on circumstances that may or may not occur in the future. Forward-looking Statements should not be read as guarantees of future performance or results and will not necessarily be accurate indications of whether or not such results will be achieved.

Summary of key points

FINANCIALS 9M 2023

(unaudited)

ARR: 37.0 m€ (+10%)

Revenue: 26.3 m€ (+6%)

Adj. EBITDA: -4.1 m€ (9M 2022: -8.7 m€)

Liquid Funds: 14.7 m€ (Dec 31, 2022: 12.7 m€)

- ARR up 10% compared to the same figure twelve months ago
- Major contract renewal with OTTO signed beginning of October – ARR contribution in Q4
- Refining market positioning of products with the start of "Espresso"-Campaign Nov. 13th
- EBITDA loss reduced by 53%
- Later than expected contract starts led to lower earnings contribution in 2023 – catch-up in 2024
- Liquid funds on a healthy level despite delayed cash-in from some 2023 contracts
- Outlook for 2023 adjusted

Outlook 2023 (adjusted)

ARR

40.0 to 42.0 m€ (previously: 42.5 to 44.0 m€)

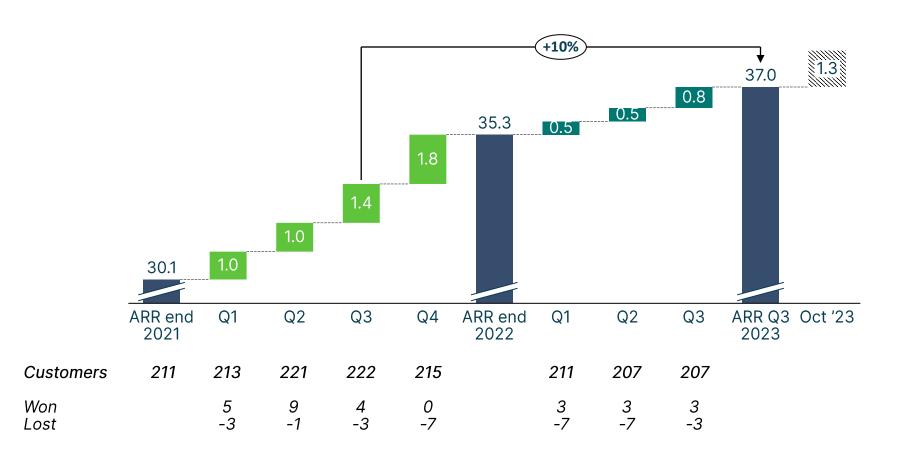
Adj. EBITDA -5.5 to -4.5 m€ (previously: -3.0 to -1.0 m€)

Liquid Funds 11.0 to 13.0 m€ (previously: 15.8 to 17.8 m€)



Quarterly ARR development since end 2021

In EUR million at const. Q4 2022 FX rates, in percent, # of customers



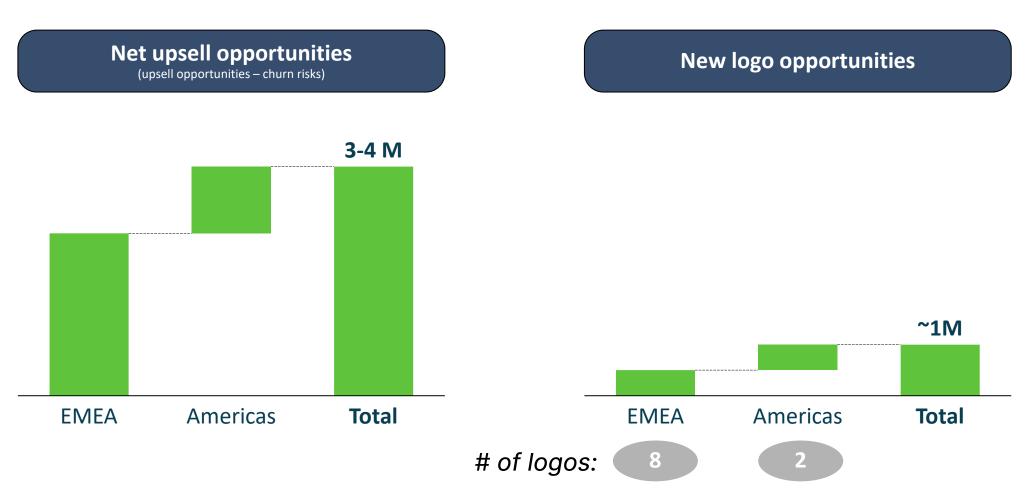
Comments

- In Q3 growth momentum compared to the first half of the year increased significantly.
- As in previous quarter, several larger deals slipped and closed in October with additional net growth of 1.3m EUR
- Net upselling still dominant growth driver YTD, in line with historical pattern
- 3 new customers gained with total 0.2m EUR ARR
- Customer churn reduced compared to elevated level of previous 3 quarters



Current Pipeline Q4 23

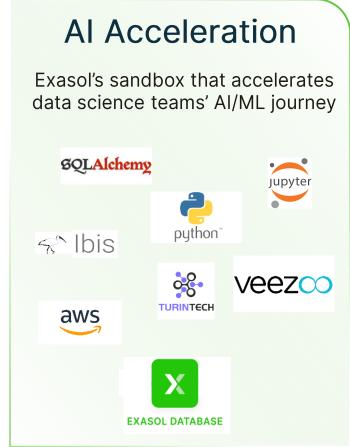
In EUR million, unweighted pipeline values






Three distinct product lines for focused market entry







Introducing Exasol Espresso, the next-gen, in-memory analytics database that's faster than anything else on the market.

Designed for speed from the ground up, Espresso brings an in-memory, columnar database, Massively Parallel Processing (MPP) architecture and auto-tuning to turbocharge even the most complex queries and deliver better insights at blazing speed.

Espresso transforms Business Intelligence into *Better Insights*.

Faster

Seamlessly connect Espresso with your existing data system to instantly switch on near real-time better insights.

Enable higher volumes and more complex queries to get to the insights *faster*.

Deeper

Empower more of your team to run and interact with simultaneous and sequential queries.

Get insights that go *deeper* - no matter the scale.

Cheaper

Achieve **over 300% ROI** through reduced licensing, implementation, maintenance and training costs.

Experience unmatched priceperformance ratio, with up to 80% improved performance resulting in savings of up to seven figures.

Espresso consists of...

Exasol

Exasol database used to offload and to accelerate the workload of BI/Reporting tools.



Data Virtuality Pipes (optional) is a SaaS tool which can easily replicate data between databases and is used to copy data from a customer's data warehouse to the Exasol database.

veez

Veezoo (optional) is a SaaS BI tool which lets the user query data within the Exasol database by simply asking questions in natural language.

All three components can be used with each Espresso deployment option.



Financial Results 9M 2023





ARR development end Q3 2023 – Global

In EUR million at const. Q4 2022 FX rates, in percent, # of customers



Comments

- Gross ARR retention rate at 116% (vs. 121% in PY)
- Net ARR retention rate at 108% (109% w/o XO) (vs. 116% in PY)
- ARR churn rate at 8% (7% w/o XO) (vs. 4% in PY)
- Customer churn rate at 11% (10% w/o XO) (vs. 5% in PY)

Russia XO: 2 churned customers with total 40k ARR + 300k downsell



ARR development by region

In EUR million

EMEA Central



Comments

- Net ARR retention rate at 108%
- ARR churn rate at 6%

EMEA North & EM



Comments

- Net ARR retention rate at 95%
- ARR churn rate at 15%

Americas



Comments

- Net ARR retention rate at 120%
- ARR churn rate at 8%



P&L 2023/22 by quarter

In EUR million, in percent

Unaudited figures

Revenue	
- thereof recurring revenue	
- thereof non-recurring revenue	
Gross Profit (adj.)	
Personnel expenses (adj.)	
Training and Recruiting	
Marketing	
IT infrastructure	
Others (adj.)	
Total Costs (adj.)	
EBITDA (adj.)	

Q3 2023	Q3 2022	Change
8.5	8.7	-2%
8.5	8.0	+6%
0.0	0.7	-100%
8.1	8.2	-1%
-6.6**	-7.1	-6%
-0.2	-0.2	-14%
-0.5	-1.8	-72%
-0.6	-0.4	43%
-1.0	-1.5	-34%
-8.9	-10.9	-19%
-0.7	-2.7	-73%

9M 2023	9M 2022	Change
26.3	24.8	+6%
25.4	23.1	+10%
0.9	1.7	-47%
25.7*	23.2	+11%
-21.5**	-21.7	-1%
-0.3	-0.5	-33%
-2.4	-5.0	-51%
-1.8	-1.0	+79%
-3.8	-3.8	0%
-29.9	-31.9	-6%
-4.1	-8.7	-53%

 $^{^{*}}$ incl. 0.9m EUR other operating income from the ex-post granting of R&D subsidies by ministry of finance for FY2020/21

^{**} incl. restructuring expenses of 0.1m/0.5m/0.1m EUR in Q1/Q2/Q3 respectively, i.e., 0.7m EUR total in 9M 2023

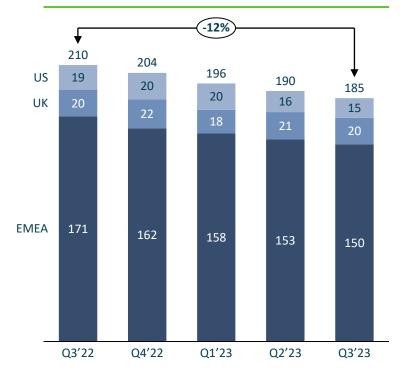


Headcount development by quarter In # of people

By function



By region



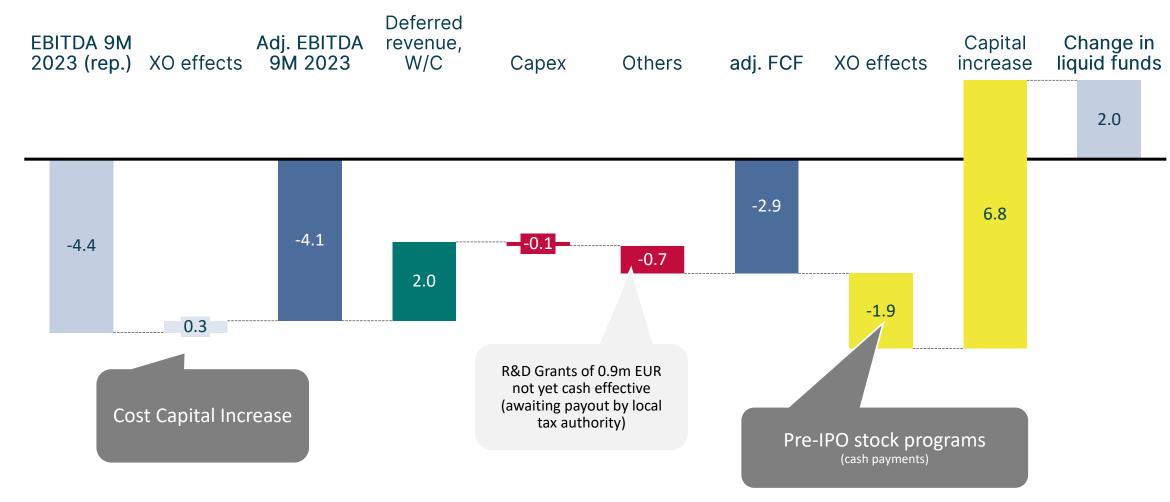
Comments

- Major efficiency improvement as we were able to increase ARR and reduce headcount at the same time
- Current headcount is below the average headcount of around 200 planned for 2023



EBITDA to cashflow reconciliation 9M 2023

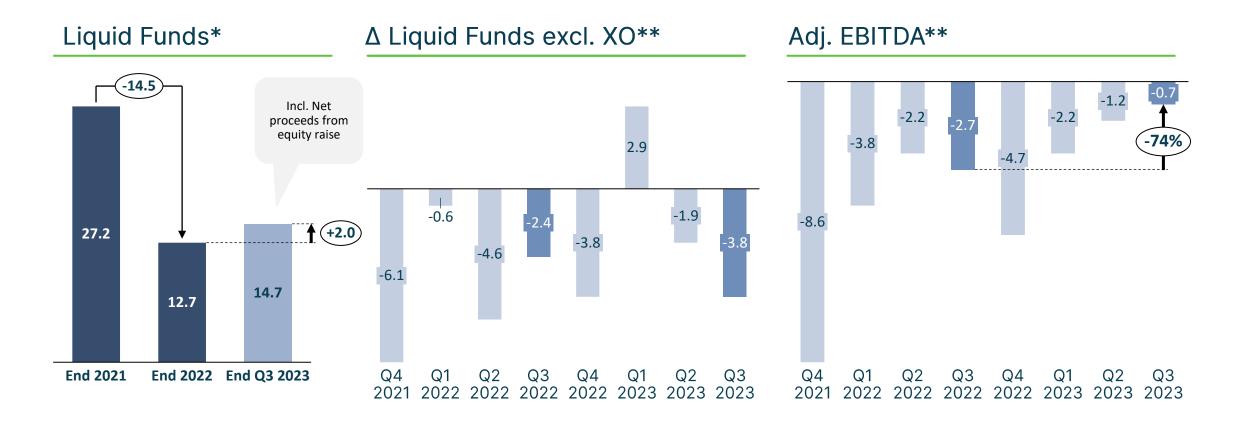
In EUR million



Exasol

Liquid Funds and adj. EBITDA

In EUR million




^{*} incl. short term financial assets

^{**} excl. non-recurring effects from pre-IPO stock programs and excl. effects from capital increase in June/July 2023



2023 Outlook





Adjusted Financial Outlook 2023



^{*} Average Annual Revenue (Subscriptions) / Average Annual Consumption (Consumption based pricing)

^{**} Excluding effects from pre IPO stock programs



Financial calendar

2023	November 14	Q3 '23 trading update (Webcast & Roadshow)
	November 27/28	EK-Forum (Frankfurt)
	February 8	HIT Conference (Hamburg)
	February 21	FY '23 preliminary results (Webcast & Roadshow)
May 7 May June 20 August 14 November 13	May 7	FY '23 & Q1 '24 trading update (Webcast & Roadshow)
	May	Spring Conference (Frankfurt)
	Annual General Meeting	
	August 14	H1 '24 report (Webcast & Roadshow)
	November 13	Q3 '24 trading update (Webcast & Roadshow)
	November	EK-Forum (Frankfurt)



Q&A





Thank you

