

HEMBLA AB

Valuation summary 2019-12-31



TABLE OF CONTENTS

1	IN	nstruction	1
2	Sl	UPPORTING INFORMATION	1
	2.1	General	1
3	DI	DISCLAIMER	3
4	С	COMMON VALUATIONS CONDITIONS	4
	4.1	Introduction	4
	4.2	Market value definition and its application	4
	4.3	Inflation	4
	4.4	Rental development	4
	4.5	Operating and maintenance costs	4
	4.6	Exit yield and discount rate	6
5	V	ALUATION METHODOLOGY	7
	5.1	Developed properties	7
	5.2	Undeveloped properties	7
6	Μ	1A RKET	9
	6.1	Economic background	9
	6.2	Transaction market	9
	6.3	Outlook for 2020	11
	6.4	Residential property transactions	12
	6.5	Vacancies residential properties	13
7	P	ORTFOLIO SUMMARY	16
Α	PPE	ENDICES	
С	OMF	PARABLE TRANSACTIONSA	ppendix 1
\sim		ED AT TEDMS AND CONDITIONS	nnondiy 2



1 INSTRUCTION

Savills Sweden AB ("Savills"), has been instructed by Hembla AB (also "the client") to perform desktop valuations on Hembla AB's property portfolio. The date of valuation is 2019-12-31.

The purpose is to describe the market value of the current objects as well as other valuation parameters. The assignment has been carried out in accordance with international valuation standards (IVS).

2 SUPPORTING INFORMATION

2.1 General

The valuations are based upon the following information:

 <u>Valuation information</u> – For all valuation objects the valuations are based upon an up to date tenant list with detailed information on rents regarding residential, commercial and parking premises.

Savills has together with Hembla discussed and decided an estimation of a general rental increases as an average for the whole property portfolio. The predicted increase is set to 2.0 % and in general the new rents for year 2020 are expected to be in effect from 1st January.

The client has also provided Savills with a summary of ongoing and planned renovations of flats. The summary details included investment, current rent, rent after renovations and date for when the new rent takes effect. For properties with ongoing or planned renovations, rents have been adjusted manually and the estimated investment has been added to the cash flow calculations for 2020.

Furthermore, the client has provided a summary of ongoing larger investments and project descriptions. In those cases where the projects entail a future rent increase at completion, the market rent has been increased with the estimated amount from the project description. Projects which will decrease operating costs has been taking in to account when assessing operating and maintenance costs. Stated investment amounts have been added to the cash flow calculations for 2020.

The basis for normalised operating and maintenance costs has been historical costs for 2017-2018 per valuation object as well as budget for 2019 provided by the client. Exceptions are the properties that have been acquired during 2019.

 Market information – Estimates of development regarding rents, vacancy levels, and yield levels for the individual and geographic market segments as per the date of valuation.



The most recent date of inspection for the subject properties within the various sub-portfolios are listed in the table below.

Sub-portfolio	Latest date of inspection
Västerås	2017 Q4
Tranås	2019 Q4
Köping	2019 Q1
Arboga	2019 Q3
Katrineholm	2018 Q4
Norrköping	2019 Q1
Strängnäs	2017 Q2
Eskilstuna	2017 Q3 - 2019 Q1
Uppsala	2017 Q4 - 2018 Q3
Märsta	2017 Q4
Bro	2017 Q4
Södertälje	2017 Q4 - 2018 Q3
Alby	2019 Q1
Nynäshamn	2017 Q4
Jordbro	2017 Q3 - 2017 Q4
Vårby/Vårberg	2017 Q4 - 2019 Q1
Flemingsberg	2019 Q1
Sollentuna	2019 Q1
Bromsten/Rinkeby	2017 Q3 - 2019 Q2
Kista/Husby	2019 Q1



3 DISCLAIMER

Hembla AB has provided the information and material on which the valuations described in this report are based.

If in any case information provided, orally or in writing, should prove incomplete, incorrect or in any other way irrelevant, the valuation/s based on this information is/are voided. In such instances Savills is not to be held responsible vis-à-vis the client or any other party for any potential legal, financial or tax-related consequences stemming from the reliance upon or use of the appraised values.

No allowance has been made in our valuations for the costs of realisation, any liability for tax that might arise in the event of disposal or deemed disposal or the existence of any mortgage or any similar financial encumbrance over the properties.

Savills', as well as the individual valuers', responsibility is limited solely to the use described in "1. Instruction" above. For other applicable conditions please see "General conditions" in Appendix 3.



4 COMMON VALUATIONS CONDITIONS

4.1 Introduction

This section details the principles and assumptions that are generally applied as a basis for the valuation work.

4.2 Market value definition and its application

The valuations aim to, for each individual valuation object, assess the market value as per the date of valuation 2019-12-31. From this follows that summaries of assessed market values for the entire or part of the entire portfolio cannot be equated with assessed likely sales price to one single buyer at one point in time.

The accepted definition of market value in Sweden is "the probable transaction price on the general property market" ("sannolikt pris vid försäljning på den allmänna fastighetsmarknaden"). This abbreviated definition is assumed to be comprised in as well as lead to the same valuation result as application of the IVSC (International Valuation Standards Committee) definition:

Market Value is the estimated amount for which an asset or liability should exchange on the date of valuation between a willing buyer and a willing seller in an arm's length transaction, after proper marketing where the parties had each acted knowledgeably, prudently, and without compulsion.

4.3 Inflation

The inflation assumptions used as basis for the valuations is 2.0% in accordance with the Swedish central bank's inflationary target.

4.4 Rental development

The general yearly rental development is assumed to follow the assumed inflation rate of 2%.

4.5 Operating and maintenance costs

Assessment of operating and maintenance costs is made with support from historical costs per individual object.

For properties that have not been under Hembla's management throughout the whole period the operating and maintenance costs are based on Savills' statistics and experience in combination with any material provided from the previous owner or their proxies at the time of transaction.

Reported costs exclude property tax and any leasehold fees. An approximate distribution of operating and maintenance costs per sub-portfolio is presented in the table below.



Sub-portfolio Total		Tariff-based costs	Repair and continuous maintenance	Insurance and administration	Periodic maintenance	
Västerås	441 - 485	205 - 235	75 - 85	50	90 - 110	
Tranås	199 - 475	45 -240	40 - 100	50	20 - 100	
Köping	373 - 472	120 - 220	95 - 105	50	80 - 115	
Arboga	417 - 464	175 - 220	95 - 105	50	70 - 85	
Katrineholm	340 -717	150 - 400	50 - 75	50	50 - 180	
Norrköping	419 - 502	180 - 280	75 - 110	50	25 - 125	
Strängnäs	343 - 435	110 - 230	70 - 75	50	60 - 100	
Eskilstuna	351 - 512	75 - 250	70 - 90	50	45 - 150	
Uppsala	432 - 507	205 - 275	70 - 110	50	85 - 115	
Märsta	435 - 457	185 - 210	75 - 85	50	110 - 114	
Bro	481 - 641	110 - 400	75 - 85	50	110 - 250	
Södertälje	448 - 508	220 - 300	85 -110	50	60 - 120	
Alby	496	205	125	50	115	
Nynäshamn	342 - 500	95 - 280	75 - 85	50	75 - 120	
Jordbro	418 - 546	190 - 310	70 - 100	50	95 - 120	
Vårby/Vårberg	407 - 528	160 - 285	80 - 90	50	70 - 110	
Flemingsberg	461 - 518	255 - 305	75 - 90	50	45 - 85	
Sollentuna	480	240	100 50		90	
Bromsten/Rinkeby	442 - 546	170 - 300	75 - 150	50	50 - 130	
Kista/Husby	417 - 538	160 - 290	85 - 100	50	70 - 100	

Property costs varies greatly depending on the age, type, condition, location etc. of the property. For the valuations we have assessed a total cost for each property with the historical costs as basis. In addition to this we consider costs for similar properties and official statistics such as REPAB, which is published by Aareon. Average costs according to REPAB are shown in brackets below.

Tariff-based costs consist of costs of heating (50 -140 SEK/sqm), electricity (5 - 30 SEK/sqm), water and sewage (30 - 50 SEK/sqm) and garbage (5 - 30 SEK/sqm).

Repair and continuous maintenance is performed to correct a fault so that the failed equipment, machine, or system can be restored to an operational condition (20 - 50 SEK/sqm). It also includes services such as snow clearance, cleaning, gardening etc. (40 – 100 SEK/sqm).

Insurance and administration consist of property insurance, personnel costs, office expenses etc. (30 – 80 SEK/sqm).

Periodic maintenance or planned maintenance is scheduled maintenance with a longer periodicity than a year and aim to ensure that an item of equipment is operating correctly and to therefore avoid any unscheduled breakdown and downtime. Examples of planned maintenance are changing roofs, façade, windows, ventilation system etc. (130 – 270 SEK/sqm). Most property companies carry out big parts of their maintenance work as investments since the maintenance work let the property owners increase the rents according to the Swedish rental system. For the valuations we assume that the planned maintenance work only retains the current condition and that no rents are increased because of the said work. Therefor we assume a lower cost than the statistics from REPAB.



4.6 Exit yield and discount rate

The markets requirements for the total rate of return in real estate investments (discount rate) can be explained by the principle:

Discount rate = risk-free rate of return + inflation rate + risk premium

The exit yields are normally assessed based on the required rate of return derived from listed sales in the current submarket. In cases where sales have been analysed based on assessed net operating income (NOI) and fully rented, an adjustment is needed with the long-term vacancy rate applied to the NOI in the cash flows.



5 VALUATION METHODOLOGY

5.1 Developed properties

The value appraisal of developed properties is based on a discounted cash flow analysis, meaning that the asset value is based on the present value of the forecast cash flow as well as the residual value over a certain calculation period, normally five years. Cash flow analyses with a time period greater than five years are used in those instances where it has been deemed appropriate in regards to long-term leases. The assumptions regarding future cash flows proceed from an analysis of:

- · Current and past rents and costs
- Future development of the market/vicinity
- The general market conditions and market position of the properties
- Current terms and conditions of the leases
- · Market-based rental conditions at the end of the lease period
- Operating and maintenance costs in similar facilities in comparison with those in the particular facilities
- · Approved and planned investments and tenant improvements

Ongoing or planned investments and larger maintenance projects, where Hembla AB has provided information on remaining and budgeted investment amounts, are considered in the cash flow analysis for the coming year. No further analyses as to the feasibility of the scopes or the stated investments have been conducted by Savills.

The net operating income during the calculation period arising from the analysis plus a residual value at the end of the calculation period is then discounted using a computed rate of interest. Based on market surveys and the aforementioned experience of the market, the value-influencing parameters used in the valuation correspond to Savills's interpretation of how a potential buyer in the market would reason. Thus the sum of the net discounted operating income and residual value may be viewed as an expression of market value. It must be observed that forecasts of cash flows and the long-term change in the value of the target properties constitute nothing more than part of the value assessment and shall not in any way be taken as a commitment to future outcomes.

The value assessment is also based on the analysis of sold properties. The result of this analysis gives guidance regarding the required net return on the assigned properties.

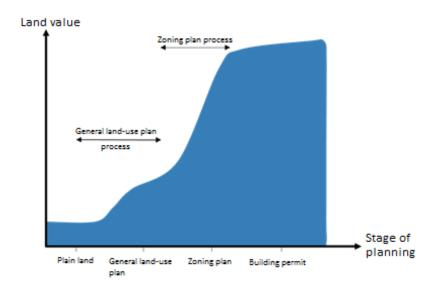
5.2 Undeveloped properties

The value of a property can be derived from its future cash-flows. There are however some special considerations when valuing premises that are yet to be constructed. Firstly the future cash-flow from new premises, in form of rent or transaction price, must be enough to make up for invested capital and some reasonable yield in order for the construction of the premises to be justified. The value of the land depends on how much new area that might be constructed and varies according with how far the



planning process has progressed.

If no municipal (or county) plan exists there is little to no expected additional value to the land. If there is a general plan for land use and an interest from the municipality to develop the land further, a future expected value might be added to the original value of the land. When the process of a new zoning plan is initiated the future expected value of the land often increases rapidly. When a building permit is obtained the value of the building rights has reached its maximum value.



Building rights might be thought of as the options of the property market and are often bought for a price that may be assessed today but under the special condition that a zoning plan will be in place when the buyer is to occupy the premises. When assessing the price one takes into account the extra risk that comes from the planning process, the risk that comes from market volatility, and the uncertainty regarding the time-frame of the project.

At the early stages of the planning process the added risk is great, but it diminishes the closer to a finished zoning plan the municipality comes. Thus the expected value rises.

Valuation appraisal regarding undeveloped properties (including contaminated and value add properties) are performed as assessments of the value of new development, with cost regarding decontamination and development considered. The assessments are based on the current conditions regarding city planning and observed price levels in transactions of undeveloped properties/building rights.

For the valuations, Hembla has supplied information regarding possible and existing building rights on their properties. The information includes the size of the building right, named property, type of building planned, type of tenure and status for the detailed development plan.



6 MARKET

6.1 Economic background

The Swedish central bank, Riksbanken, decided following their meeting in December, as previous prognoses indicated, to increase the key rate by 25 bps to 0%. The bank stated that they anticipate the key rate to remain unchanged until 2022. Analytics and the market predicted a hike in December, there are however disagreements as to whether the timing of the hike was correct. Economic experts and analysts believe, and have publicly stated, that the dampened economy and a rising unemployment rate will lead to a weaker inflation rather than stabilizing at 2 %. The Riksbank justified its increase with the fact that the economy, after being in a phase of high growth and development, is now moving towards a more normal economic position.

The European Central Bank (ECB) decided during their December meeting to continue to maintain European rates. The meeting, the first with Christine Lagarde as president, was followed by a statement of forward continued steady rate levels or even possibly lower until the inflation target is met. At the moment, the main refinancing rate is unchanged at 0.0%. The marginal lending facility rate and the deposit facility rate remain at -0.4% and -0.5% respectively. Net purchases of government bonds of EUR 20 billion will also continue as before.

The American central bank, the Federal Reserve (FED), informed of a stationary rate in December. Thus, the rate, represented as an interval, was unchanged at 1.50 - 1.75%. The announcement was expected by the market, the decision unanimous, and it was motivated by a strong labour market and a somewhat increased activity in the economy. The announcement was in line with previous announcement made by Jerome Powell, president of FED. It was also established that households' expenditure has been increasing faster than previously awaited, a slower growth has been seen in the country's export and less investments are being made in American industries.

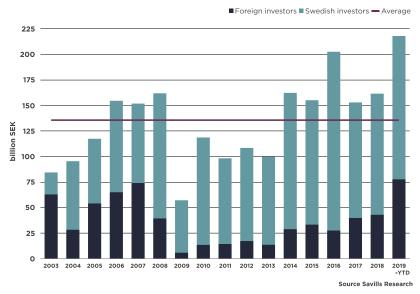
Earlier this summer, the Swedish Financial Supervisory Authority ("FI") announced that Swedish banks' exposure towards commercial real estate companies was high and that increased capital requirements should be formulated. Due to the exposure, FI concluded through stress tests that hikes in interest rates could lead to elevated credit risks. In November these requirements were further discussed and through FI's monthly stability report, a proposition was drafted and sent out for referral. Previous legislation did not allow the banks' risk weights to be lower than 23 %, taking no consideration as to whether the loans are aimed towards the commercial sector or residential sector. The new proposal suggests that the banks' risk weight demands should be differentiated between sectors. The differentiation suggested is a minimum cap of 35 % for commercial property loans and 25 % for residential property loans. It remains to be seen how the proposal will be received by the market and whether the requirements will be implemented.

6.2 Transaction market

As 2019 has ended, the accumulated transaction volume demonstrates a record year. A year of large portfolio transactions and major company acquisitions with large volumes has resulted in an accumulated transaction volume of underlying property values of SEK 218 billion. The result was a year with amounting volumes that has never previously been observed.

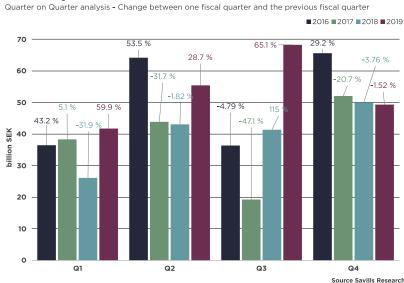


Transaction Volumes



Savills recorded 569 individual transactions in 2019 with an average transactions size of approximately SEK 384 million. In 2019 there were 42 transactions that revealed an acquisition price surpassing SEK 1 billion. International buyers have during the past three years shown an increasing interest for the Swedish real estate market and were more than eager to invest in the Swedish market in 2019. International players have acquired assets in in several different segments with especially large transactions in both the logistics segment and residential segment. Looking at quarterly investment volumes Q4 of 2019 showcase a similar transaction market to the two previous years. The difference is that fewer transactions were made, although with higher average volumes. Accumulated transaction volume of Q4 2019 amounted to SEK 49.3 billion.

Quarterly Investment Volumes



Residential properties have during the past several years been highly sought-after assets on the transaction market. Investors' interest for the segment continued to be strong in 2019 with several transactions going beyond the SEK 1 billion mark. Interest in forward-funding deals has been high, as approximately 21.2% of all transaction volume is attributed to these kinds of transactions. A total of



SEK 79 billion has been traded in, of which 42.4% is derived from Vonovia's purchase of all shares in Swedish housing company Hembla, for an estimated property volume and underlying property value of SEK 33.5 billion.

Yields in most segments continue to see historically low levels, which has been the effect of good access to both loaned capital and equity, lack of alternative investments that can match the risk-adjusted return on properties and a demand for certain properties that far exceeds the supply. As international and institutional capital have emerged in the Swedish market with good fundamental conditions, it has been harder for local and more traditional actors to win bidding processes. The international actors see possibilities in the Swedish market due to a weak Swedish crown and higher yields, compared to other European markets.

The residential segment has been the subject of great interest from investors for a long period of time. A significant housing deficit and close to non-existing vacancies has resulted from this interest, and the segment is deemed near risk free. Past years' yield compression has continued in 2019, and with an increasing interest from well-financed foreign investors, the competition grows even stronger. Investors' appetite for "Million Programme" with low rent levels and beneficial rent improvement potential remains very strong. Savills has observed transactions taking place below 3 %, and yields are not expected to be maintained on low levels for some time to come. Transactions regarding forward founding projects have been observed in the interval 4.00- 4.75%, which has been the case for some time now.

6.3 Outlook for 2020

In a market with a weakened economy, predicted to persist in 2020, fundamental forces like key rates affecting the property market continue to show positive signals of a good year in 2020. Identified risks ahead are connected with today's global political developments and the uncertainty which follows. One example is the on-going trade war and civil unrest and protests that are disrupting markets. The weak Swedish crown, which has been a driving force for international investors, is expected to see a strengthening in 2020. However, favourable yields are still considered to continue to bring international investors to the Swedish property market.

The weakened economy is partly reflected in lowered demands of labour and decreased production in various sectors. Additionally, there is pessimism both from households and Swedish industry according to the Economic Tendency Survey from the National Institute of Economic Research. Inflation and growth is expected to be somewhat suppressed in 2020 and the number of bankruptcies is again at relatable levels to 2011-2012. At the same time, the number of newly started companies declined during 2018 and 2019, which could see a reversing trend if the capital contribution requirement for shareholder companies is reduced to SEK 25,000. With this in mind, the valuation of contracts and choice of tenant should become even more important.

The property market has traditionally been financed by bank loans. In recent years (2017-2019), a larger share of financing has been achieved through new issues of corporate bonds. Approximately a third of all debt from publicly listed property companies stems from issued bonds (excluding hybrid bonds). Even if growth of total bonds has decreased in 2019 relative to earlier years, the total volume



is expected to see a rise in corporate bonds in property companies' balance sheets. This will probably see another push due to new capital requirements of the banking sector.

The interest in forward funding projects that characterized 2019 is expected to persist into 2020. However, a problem that has arisen is purchased land intended for condominiums. Now, the land, intended to be developed as rental units, risks an incapacity to profit due to massive write-downs. Following this, investors have to take into account risks of the developers' balance sheets and their capacity/ability to develop said project. It is also expected that municipals will start selling out parts of their housing stock to finance construction of residential units and other welfare projects. A few municipalities have announced that they are open to larger sales of municipal housing by 2020. For example, Uppsala, Trelleborg, Örebro, Södertälje and Kiruna municipality have all announced their willingness to sell. Most recently, Eskilstuna, Ängelholm and Sollentuna have sold municipality housing to private residential actors. The market is still reserved regarding the investment support for rental apartments and student housing, and how or whether it could be used or including in calculations after the government's streamlining of the subsidy.

6.4 Residential property transactions

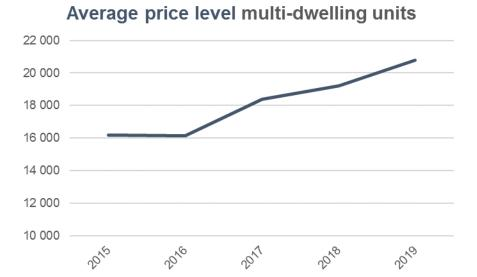
Listed below is a selection of the transactions that have taken place since October 2019. In appendix 2 is the complete selection of transactions presented.

- The biggest transaction during the period was carried out in the beginning of October when Samhällsbyggnadsbolaget (SBB) acquired a portfolio of 41 properties located in the southern and south eastern part of Sweden in mostly small municipalities. The properties contain a total of 1 560 apartments of which 670 are located in Växjö and 426 in Ronneby. The price was 1.5 billion SEK and the yield is estimated to 4.5 %.
- Gladsheim attained a portfolio of 86 apartments in Eskilstuna from Mesta Bygg at the end of October. The price is estimated to about 179 MSEK and the yield level to 3.4 %.
- Another big transaction in Eskilstuna was closed during the fourth quarter when Willhem acquired a forward funding project with a total of 15 109 sqm. The buildings are expected to be completed by 2022-2023 and the agreed price is 617 MSEK.
- In mid-November Amasten purchased a residential portfolio in Norrköping from Subnova. The
 properties contain a total of 347 apartments with a yearly rent of 34.7 MSEK. The price of 426
 MSEK gives an estimated yield level of 4.4%.
- At the end of the year Sollentunahem, owned by Sollentuna municipality, sold a portfolio of 538
 apartments located in Rotebro and Rotsunda. The sale was the first stage for the company
 selling a total of 2 000 apartments. The agreed price was 805 MSEK and the buyer was John
 Mattson. The estimated yield is around 3.0%.

The last few years have seen a steady increase in the demand for residential properties, with a resulting decrease in yields and rise in prices. A compilation of completed residential property transactions from Savills transaction database shows in 150-200 completed transactions per year with prices exceeding

25 MSEK. The compilation shows an estimated yearly increase of 9% of price levels since 2016, see table below.





6.5 Vacancies residential properties

Every other year, Statistics Sweden conducts a survey concerning apartment vacancy level in Sweden. The results for 2019 will, according to Statistics Sweden, be published on January 23, 2020, why these are not included in the compilation below.

In total, approximately 19,000 apartments were vacant in September 2017, which represent 1.3% of the total 1.5 million apartments in public housing. This number is the lowest since 1990. Approximately 6,400 of these unlet apartments were available for immediate leasing. The presence of unlet apartments in public housing has decreased by almost 2,400 apartments since the previous survey in 2015. The majority of the unlet apartments, 7 out of 10, are located in municipalities with fewer than 75,000 inhabitants. In public housing, the largest proportion of vacant apartments was in Sorsele (7.1%), followed by Malå with 6.3%.

The municipality with the largest number of vacant apartments in public housing is Stockholm, where there were 151 vacant apartments, which represents 0.2% of the total number. The second-highest number of vacant apartments was in Malmö municipality, with 78 vacant apartments, representing 0.4% of the total. The third largest number of vacant apartments can be found in Botkyrka, where 0.6%, 68 apartments, were vacant.

The table below shows the average vacancy rate for different ownership categories under the respective year for the country as a whole (Source: Swedish Statistics).

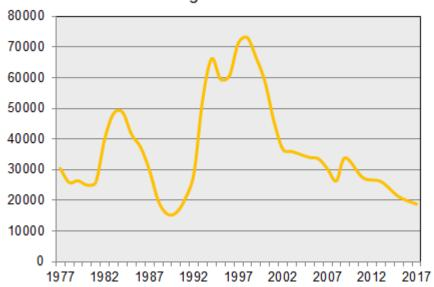
Ownership	2009	2011	2013	2015	2017
Municipal housing companies	1,3 %	0,9 %	0,8 %	0,4 %	0,3 %
Private owners	2,1 %	1,3 %	1,1 %	0,6 %	0,6 %



Total 1,7 % 1,1 % 0,9 % 0,5 % 0,4 %

Apartments available for rent in multi-dwelling units, public and private:

Number of unlet dwellings 1977-2017



Source: Swedish statistics



For the valuations we have assumed different long-term residential vacancy levels depending on location and the valuation object itself. The assumptions for Hemblas' valuations see table below.

Sub-portfolio	Long-term vacancy
Västerås	0,6 - 1,0
Tranås	1,3 - 10,0
Köping	3,9 - 8,5
Arboga	3,5 - 23,3
Katrineholm	1,0 - 10,0
Norrköping	0,3 - 2,1
Strängnäs	0,4 - 4,6
Eskilstuna	0,2 - 2,6
Uppsala	1,4 - 1,8
Märsta	1,3 - 2,4
Bro	1,5 - 6,4
Södertälje	0,3 - 5,0
Alby	0,5
Nynäshamn	0,9 - 7,0
Jordbro	0,9 - 3,4
Vårby/Vårberg	0,6 - 2,1
Flemingsberg	0,7 - 3,5
Sollentuna	2,1
Bromsten/Rinkeby	0,9 - 6,0
Kista/Husby	1,0 - 1,6



7 PORTFOLIO SUMMARY

The sum of the assessed market values for the portfolio in question amounts to:

SEK 33,642,201,000

Distribution for each geographical sub-market cash flow property can be seen in the table below.

Sub-portfolio	Number of objects	Lettable	Marke	t Value	Est. Op. & Maint.	Exit yield %	
Sub-portiono	ivalliber of objects	area, sqm	MSEK	SEK/sqm	Costs, SEK/sqm		
Västerås	4	54 226	922	17 003	471	3,51	
Tranås	27	69 937	758	10 839	400	5,29	
Köping	7	35 062	431	12 270	426	4,93	
Arboga	8	47 836	534	11 177	442	4,65	
Katrineholm	17	61 323	1 044	17 012	438	4,43	
Norrköping	13	173 771	3 316	19 081	471	3,78	
Strängnäs	6	35 472	702	19 810	413	3,96	
Eskilstuna	32	143 853	2 942	20 463	442	3,66	
Uppsala	5	75 484	1 579	20 928	492	3,73	
Märsta	2	57 937	1 094	18 883	446	3,79	
Bro	3	43 685	857	19 610	498	3,51	
Södertälje	26	248 000	6 132	24 722	492	3,36	
Alby	1	96 118	1 928	20 079	496	3,00	
Nynäshamn	6	22 676	481	21 229	439	3,83	
Jordbro	7	157 956	3 216	20 366	482	3,69	
Vårby/Vårberg	7	66 858	1 280	19 130	489	3,16	
Flemingsberg	3	40 571	838	20 655	478	3,24	
Sollentuna	1	34 066	698	20 489	480	4,03	
Bromsten/Rinkeby	14	111 542	2 278	20 398	480	3,12	
Kista/Husby	6	111 240	2 612	23 471	486	3,03	
Sum /average	195	1 687 614	33 642	19 935	470	3,58	

Stockholm, 2020-01-22 Savills Sweden AB Stockholm, 2020-01-22 Savills Sweden AB

Lars Rickardson
AUKTORISERAD
FASTIGHETSVÄRDERARE

Karin Zakariasson, MRICS AUKTORISERAD FASTIGHETSVÄRDERARE

SAMHÄLLSBYGGARNA

SAMHÄLLSBYGGARNA



Valuation report 2019-12-31 Appendix 1, page 1

COMPARABLE TRANSACTIONS – October – December 2019

No	. Date	Property	Municipality	Buyer	Seller	Area	P	rice	Exit	Comment
140	. Date	Тюрену	Manicipanty	Dayer	ocher	[sqm]		[SEK/sqm]	Yield	Comment
1	2019-12-23	Residential Developments - Skogsflyet & Haga	Norrköping, Sundsvall	Trenum (Balder / AP3)	SHH Bostad	10 988	400	36 403		Forward funding
2	2019-12-23	Residential Portfolio	Sollentuna	John Mattson	Sollentunahem	37 200	805	21 640		r orward randing
3	2019-12-20	Arvid 1, Kristallen 1-3, Sandhammaren 4, Servitutet 2		Samhällsbyggnadsbolaget	KKB Fastighet	26 600	545	20 489	3,75%	
4	2019-12-19	Taket 2	Växjö	K-Fastigheter	C4 Hus	2 900	80	27 586	4.60%	
5	2019-12-18	Galgyreten 3:7 & 3:8	Enköping	K2A	Andersson Company	4 060	160	39 409	,	
6	2019-12-18	Residential Development	Eskilstuna	Willhem	, macroson company	15 109	617	40 837	0,0070	Forward funding
7	2019-12-16	Viljan 1	Eskilstuna	Gladsheim	Mathias Brus Fastigheter	3 600	86	23 889	3,40%	
8	2019-12-12	Residential Portfolio	Landskrona	SIG Invest	g	3 618	51	14 096	4.50%	Million Programme
9	2019-12-09	Residential Portfolio	Hörby, Jönköping	Svenska Bostadsfonden		20 000	250	12 500	,	3
10	2019-12-09	Soluppgången 1	Växjö	K2A	Skanska	4 800	160	33 333	4,40%	Forward funding
11	2019-11-15	Residential Portfolio	Norrköping	Amasten	Subnova	30 703	426	13 875	4,40%	Million Programme
12	2019-11-01	Traktören 6 & 7	Sollentuna	Housing Co-op	Sollentunahem	15 674	265	16 907	,	Million Programme
13	2019-10-30	Residential Portfolio	Eskilstuna	Gladsheim	Mesta Bygg	7 338	179	24 394	3,40%	· ·
14	2019-10-17	Residential Portfolio	Karlskoga	Gladsheim	Blibro	7 800	51	6 538	5,80%	
15	2019-10-15	Gennaker	Västerås	NREP	Bonava	8 486	355	41 834	4,10%	Forward funding
16	2019-10-02	Residential Portfolio	Växjö, Ronneby, Helsingborg, etc.	Samhällsbyggnadsbolaget	Amasten	114 750	1 501	13 076	4,50%	· ·
17	2019-10-01	Dadeln 3	Kungsbacka	Stena	Private	6 400	120	18 750	3,00%	Million Programme
			-							_
					Min	2 900	51,0	6 538	3,0%	
					Max	114 750	1 500,5	41 834	5,8%	
					Average	18 825	355,9	23 856	4,2%	
					Median	8 486	250,0	21 640	4,4%	
					*Estimated transaction price		230,0	21 0 10	., 170	

^{*}Estimated transaction price

Valuation report

GENERAL TERMS AND CONDITIONS

GENERAL TERMS AND CONDITIONS FOR VALUATION REPORTS

These General Terms and Conditions have been produced jointly by CBRE Sweden AB, Cushman & Wakefield Sweden AB, Forum Fastighetsekonomi AB, FS Fastighetsetrategi AB, Newsec Advice AB, Savills Sweden AB and Svefa AB. They have been drafted based on generally accepted principles regarding valuations, which are produced by Samhällsbyggarna (Swedish professionals for the built environment) Property Valuation Section and are intended for use by registered valuers at Samhāllsbyggarna. The terms and conditions shall apply as of I December 2010 for valuations of whole and parts of properties, site leasehold rights, buildings on non-freehold land and similar valuation services in Sweden. The following shall apply unless otherwise stated in the valuation report:

- Scope of the valuation report
 The object of the valuation covers, in the valuation report, the real property or the equivalent stated, with appurtenant rights and obligations in the form of easements, rights of way, community association and other rights or obligations stated in extracts from the Land Register (Sw. Fastighetsregistret/ The Real Property Register) pertaining to the object of the valuation.
- 1.2 The valuation report also covers, where applicable, fixtures and fittings of the property and fixtures and fittings of the building relating to the object of the valuation, however not industrial fixtures and fittings to an extent other than as set forth in the
- 1.3 Registered rights in respect of the property have been verified by means of an extract from the Land Register. Since the information obtained from the Land Register has been assumed to be accurate and complete, no further investigation has been conducted of the legal relations and rights of use. Legal relations beyond those set forth in the Land Register have only been taken into account to the extent information thereon has been provided in writing by the client/owner or his representative. Other than as set forth in extracts from the Land Register and information provided by the client/owner or his representative, it has been assumed that the object of the valuation is not encumbered by any unregistered easements, right of use agreements or any other agreements which limit, in any respect, the property owner's right to use the property and that the object of the valuation is not encumbered by onerous expenses, fees or other encumbrances. It has also been assumed that the object of the valuation is, in no respect, the subject of a dispute.

Assumptions for the valuation report

- 2.1 The information included in the valuation report has been obtained from sources which are deemed to be reliable. All information obtained from the client/owner or his representative and any holders of rights of use has been assumed to be accurate. The information has only been verified through a general assessment of reasonableness. In addition, it has been assumed that no information of relevance to the valuation opinion has been omitted by the client/owner or his representative.
- 2.2 The land areas which form the basis of the valuation have been obtained from the client/owner or his representative. The valuer has relied on these land areas and has not measured them on site or on drawings, but the areas have been verified by means of an assessment of reasonableness. The areas have been assumed to be measured in accordance with the "Swedish Standards" applicable from time to time.
- 2.3 As regards tenancies and leasehold conditions relating to land or other rights of use, the valuation opinion has, where applicable, been based on applicable leases of property and leases of land, and other rights of use agreements. Copies of these, or other documents, indicating relevant terms and conditions have been obtained from the client/owner or his representative.
- 2.4 It has been assumed that the object of the valuation complies with all requisite requirements from public authorities and terms and conditions applicable to the property, such as plans, etc., and has obtained all requisite permits from public authorities for its use in the manner stated in the report.

Environmental matters

3.1 The valuation opinion is conditional on land or buildings relating to the object of the valuation not being in need of an environmental clean-up and there being no form of environmental encumbrance.

3.2 In light of the provisions of 3.1, the valuer shall not be liable for any loss incurred by the client or a third party as a consequence of the inaccuracy of the valuation opinion due to the object of the valuation being in need of an environmental clean-up or there being any form of environmental encumbrance.

Inspection, technical condition

- 4.1 The physical condition of the facilities (buildings, etc.) as described in the report is based on an overall ocular inspection. The inspection conducted has not been of such a nature as to satisfy the seller's duty of disclosure or the buyer's duty to investigate pursuant to Chapter 4, Section 19 of the Land Law Code (Sw. Jordabalken SFS 1970:994/Code of Land Laws). The object of the valuation is assumed to be in a condition and to be of the standard which the ocular inspection indicated at the time of the inspection.
- 4.2 The valuer assumes no liability whatsoever for any latent defects or circumstances which are not obvious on the property, under the ground or in the building and which might affect the value. No liability is assumed for:
 - any matter which would require specialist expertise or special knowledge to discover;
 - · the functionality (freedom from defects) and/or the condition of fixtures of buildings, mechanical equipment, pipes or electrical components.

- 5.1 Any claims for damages arising from proven loss arising from any error in the valuation report must be made within one year from the date of the valuation (the date on which the valuation is signed).
- 5.2 The maximum amount of damages which may be payable for proven loss arising from an error in the valuation report is 25 times the price base amount at the date of the valuation.

Validity of the valuation report

- 6.1 Depending on whether the factors influencing the market value of the object of the valuation change, the valuation opinion referred to in the report is only valid at the date of the valuation subject to the assumptions and reservations set forth in the report.
- 6.2 Future incoming payments and outgoing payments and growth in value as declared in the report, where applicable, have been made based on a scenario which, in the opinion of the valuer, reflects the future projections of the property market. The valuation opinion does not constitute any undertaking as regards actual future growth in cash flow and growth in value.

Use of the valuation report

- 7.1 The content of the valuation report and its appendices is the property of the client and shall be used in its entirety for the purpose set forth in the report.
- 7.2 Where the valuation report is used for legal matters, the valuer shall only be liable for direct and indirect loss which may effect the client provided that the report is used in accordance with 7.1. The valuer shall have no liability whatsoever for any loss incurred by any third party as a consequence of such third party having used the valuation report or information provided therein.
- 7.3 Prior to the valuation report or parts thereof being reproduced or referred to in any other written document, the valuation company must approve the content and the manner in which the report is to be referred to.