THE INTERNATIONAL PROPERTY SPECIALIST

Cheuvreux 7th German Corporate Conference Frankfurt am Main, January 2008



Business segments – Major activities

Aareal Bank

The international property specialist

Structured Property Financing

- International presence in 15 European countries, the US and Singapore – International real estate financing in more than 25 countries
- Additional industry experts in hotel, shopping centre and logistics
- Typical deal size: > € 20 mn
- Total back book: ~ € 24 bn

Consulting / Services

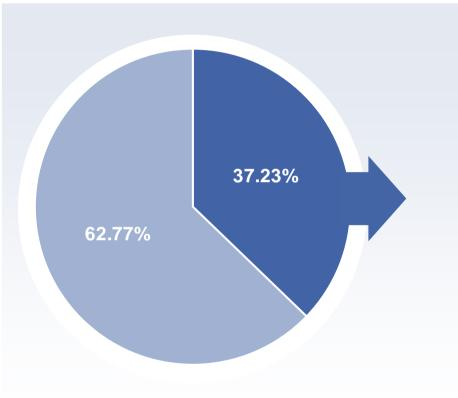
to the institutional housing industry

- Market-leading European ITsystems for the management of residential and commercial property
- Market-leading integrated payment transaction systems
- Key client base: Large size property owners / managers
- Key market: Germany



Shareholder structure

Aareal Holding Verwaltungsgesellschaft mbH



- 8.94% Bayerische Beamten Lebensversicherung a.G.
- 8.94% Schweizerische Lebensversicherungsund Rentenanstalt
- 6.68% Versorgungsanstalt des Bundes und der Länder
- 6.06% Bankhaus Lampe KG
- 5.25% Deutscher Ring Beteiligungs-Holding
- 1.36% Condor Lebensversicherung

Free float

Aareal Holding Verwaltungsgesellschaft mbH



Structured Property Financing



The Aareal Bank Network







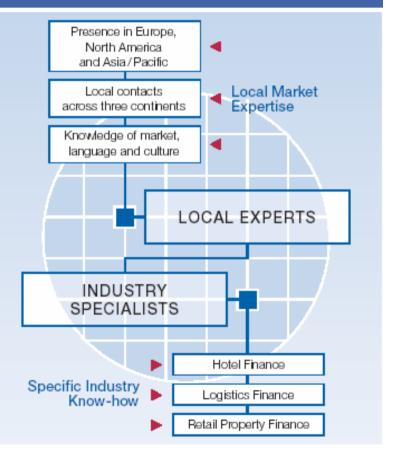
in 15 European countries, the US and Singapore – International Property Financing in more than 25 countries



Aareal Bank – One of the leading international specialists in structured property financing

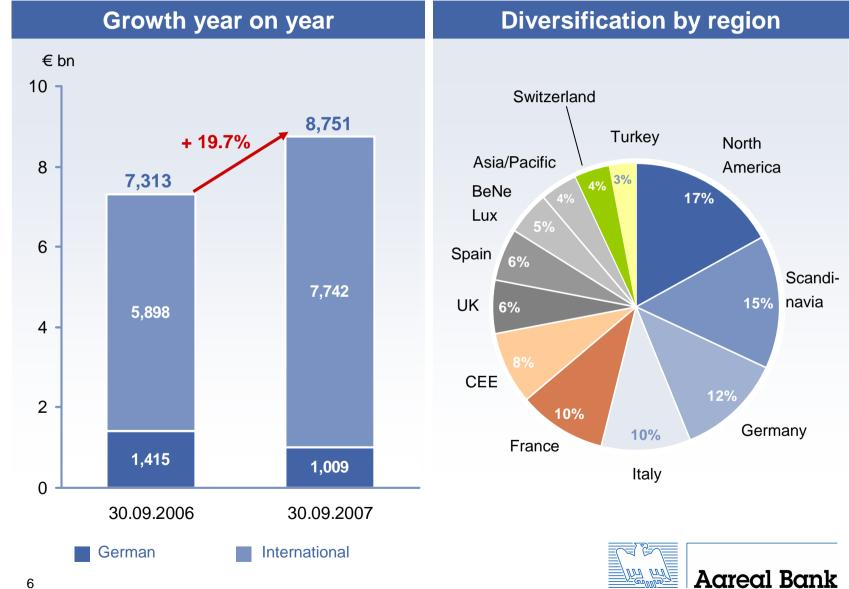
- International Presence in 15 European countries, the US and Singapore
- Additional industry experts in hotel, shopping centre and logistics
- In-depth know-how in local markets and special properties
- International experience with employees from 31 nations
- Typical deal size: > € 20 mn
- Typical products, for example:
 - single asset investment finance
 - portfolio finance (local or crossboarder)
 - construction finance

Network of regional market experts and sector specialists



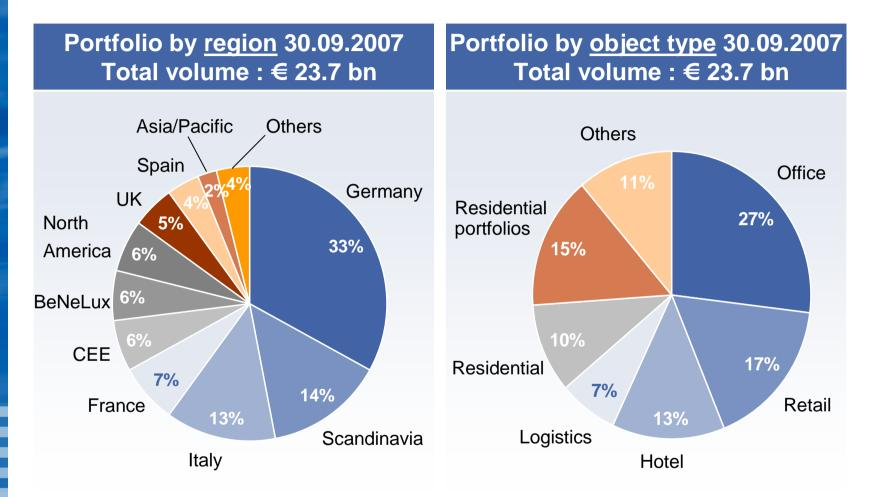


New business development



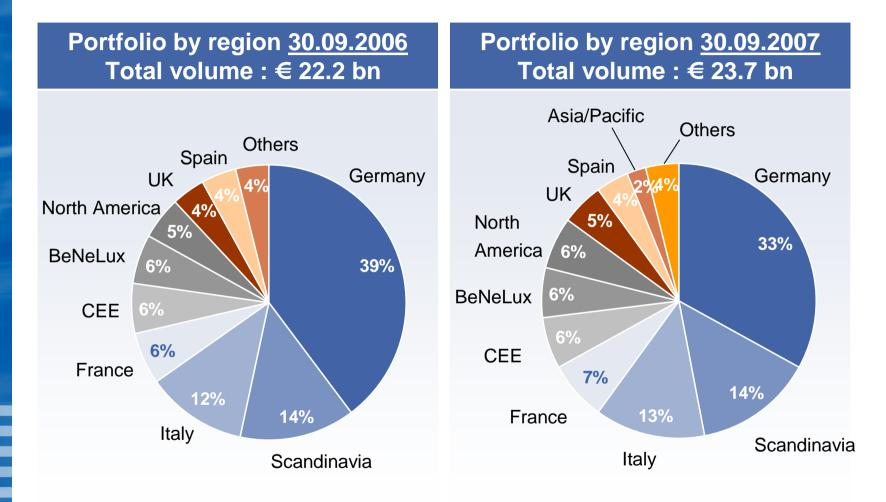
6

Portfolio diversification by region and object type



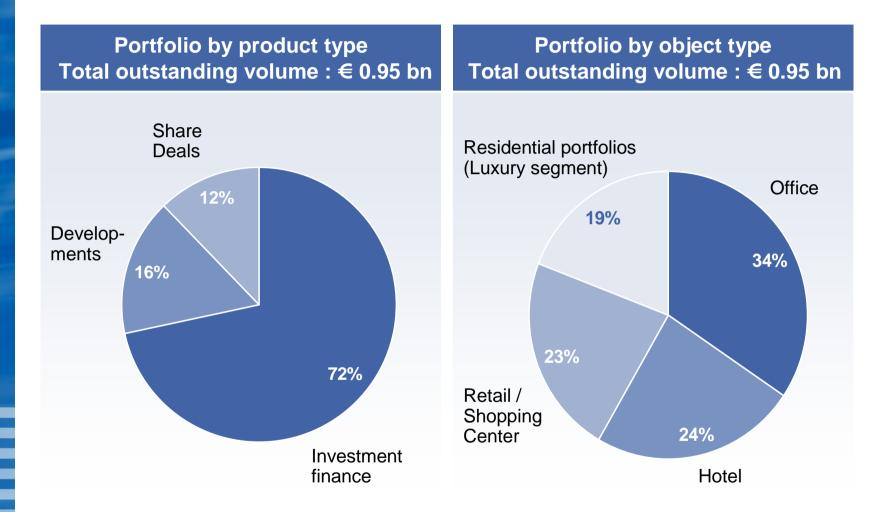


Development of portfolio diversification by region





Aareal US credit portfolio as at 30.09.2007



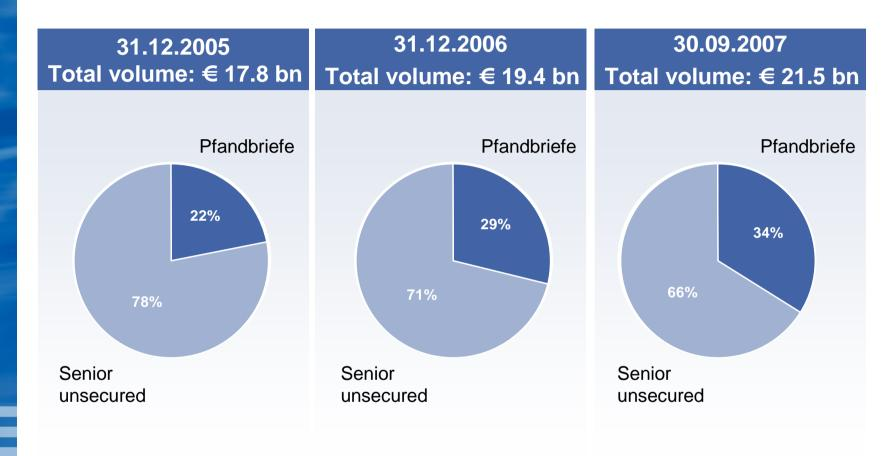


Special asset classes in current discussions: exposure as at 30.09.2007

Asset Class	Exposure Aareal Bank
US Subprime	None
US RMBS	None
CDOs	None
ABCPs / SIVs	None
Exposure insured by Monoliners	None
Total ABS - of which AAA rated	~ € 650 mn ~ 90%
- of which US CMBS	< € 50 mn

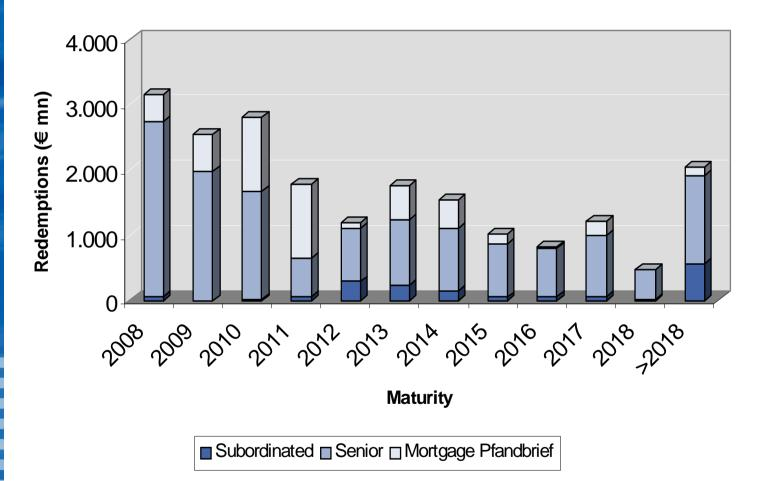


Development of long-term refinancing mix





Long-term refinancing mix - maturity profile

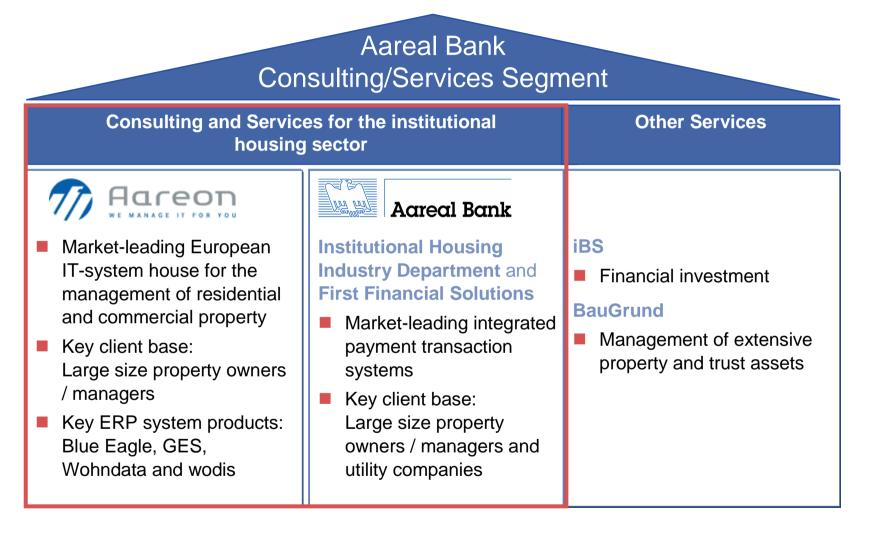




Consulting/Services

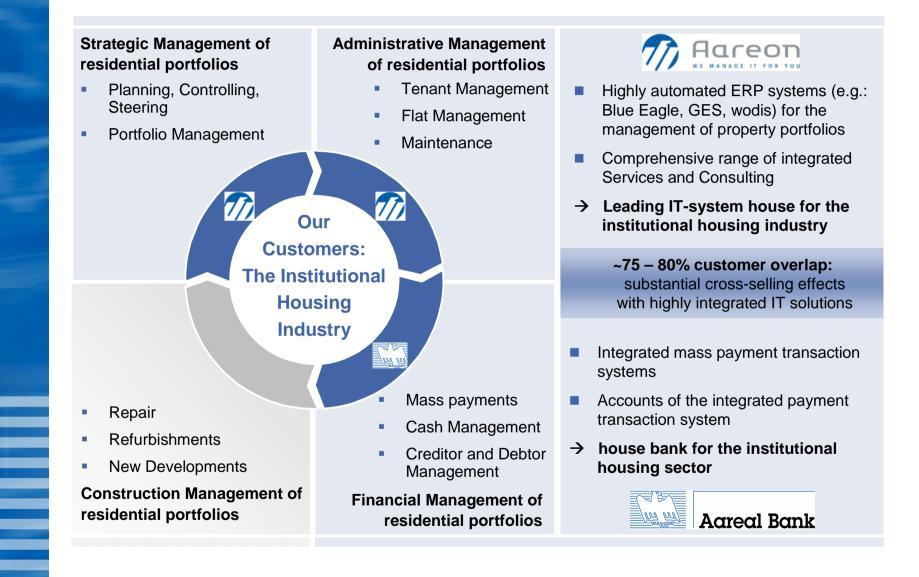


Consulting/Services – Major activities





Services provided to the institutional housing sector



Institutional housing sector: Integral element of group strategy





Institutional housing sector: Breakdown of performance targets

IT-Services business				Integrated Payment Solutions					
Aareon Group 1)				Institutional Housing department / AFFS ¹⁾					
	2006	2007p	2008p	2009p		2006	2007p	2008p	2009p
Revenues (€ mn)	178	140 -150 ²⁾	170 -180	175 - 185	Revenues (€ mn)	47	50-60	60-65	60-70
Expenses (€ mn)	167	130-135	140 -145	140 -145	Direct Expenses (€ mn)	35	35-40	35-40	35-40
EBIT (€ mn)	11	10-20	30-40	35-40	Gross result ²⁾ (€ mn)	1	5-10	10-20	15-20
Head Counts ³⁾	1040	ca. 940	ca. 910	ca. 925	Head Counts	160	ca. 150	ca. 140	ca. 140

 \rightarrow Clear positive contribution to segment EBT achieved in 2006

- 1) Sub-group financial statements acc. to IFRS
- 2) Decrease due to strategic sale of Energy-Management
- 3) Including Techem deal

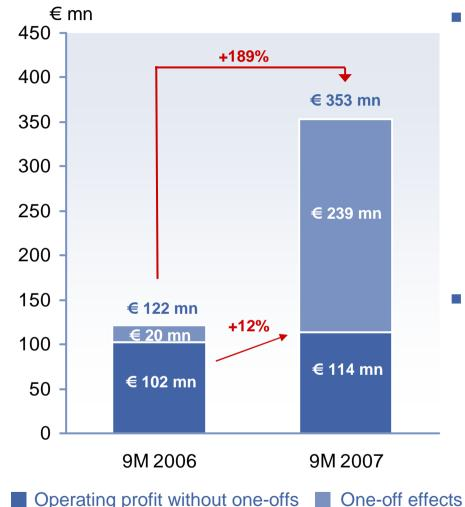
- 1) Internal profit centre calculation
- 2) after bank overheads



Facts and Figures



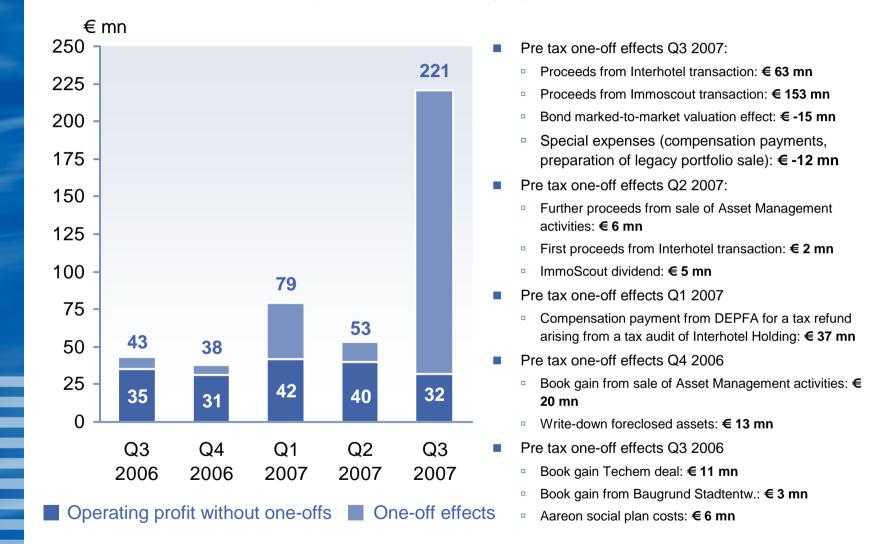
Profit before tax and special effects



- One-off effects 9M 2007 (pre-tax) :
 - Compensation payment from DEPFA for a tax refund arising from a tax audit of Interhotel Holding: € 37 mn
 - Further proceeds from sale of Asset Management activities: € 6 mn
 - □ Immoscout dividend: € 5 mn
 - Proceeds from Interhotel transaction: € 65 mn
 - Proceeds from Immoscout transaction: € 153 mn
 - Marked-to-market valuation effect: € -15 mn
 - Special expenses (compensation payments, preparation of legacy portfolio sale): € -12 mn
- One-off effects 9M 2006 (pre-tax) :
 - □ Sale of Aareal Hypotheken Management: € 2 mn
 - □ Immoscout dividend: € 3 mn
 - One-off gain from asset sale by the subsidiary DSF: € 7 mn
 - Book gain from Techem deal: € 11 mn
 - Book gain from Baugrund Stadtentw.: € 3 mn
 - □ Social plan Aareon: € -6 mn



Profit before tax and special effects by quarter

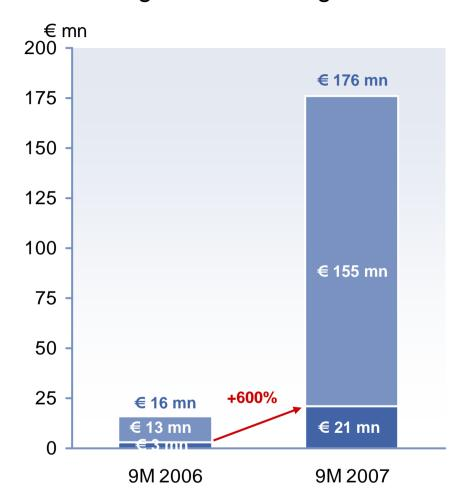




Administrative expenses

Nearly stable admin expenses in Aareal Bank Group despite investment into growth and high one-off effects from compensation payments and portfolio sale preparation





Consulting / Services Segment

Profit before tax Consulting/Services

- Segment one-off effects 9M 2007 (pre-tax) :
 - ImmoScout dividend: € 5 mn
 - Proceeds from ImmoScout transaction: € 153 mn
 - Paco sale: € -3 mn
- Segment one-off effects 9M 2006 (pre-tax) :
 - € 2 mn book gain from sale of Aareal Hypotheken Management
 - ImmoScout dividend: € 3 mn
 - Book gain Techem deal: € 11 mn
 - Book gain from sale of Baugrund Stadtentwicklung: € 3 mn
 - Aareon social plan costs: € -6 mn



Group figures 9M 2007

	1.130.09.2007	1.130.09.2006	Change
	€mn	€mn	%
Net interest income	302	297	1.7%
Net loan loss provisions	63	66	-4.5%
Net interest income after net loan loss provisions	239	231	3.5%
Net commission income	105	111	-5.4%
Net result on hedge accounting	4	6	-33.3%
Net trading income	-6	6	-
Results from non-trading assets	188	39	382.1%
Results from companies accounted for at equity	68	4	-
Results from investment properties	1	-1	-
Administrative expenses	273	268	1.9%
Net other operating income	27	-6	-
Impairment of goodwill		0	-
Operating Profit	353	122	189.3%
Income taxes	67	35	91.4%
Results from discontinued operations		0	-
Consolidated net income / loss	286	87	228.7%
Allocation of results			
Consolidated net income / loss attributable to minority			
interests	14	14	0.0%
Consolidated net income / loss attributable to			
shareholders of Aareal Bank AG	272	73	272.6%



Segment reporting 9M 2007

	Structured Property Financing € mn		Consulting/ Services €mn		Consolidation/ Reconciliation/ Other €mn		Aareal Bank Group € mn	
	30. Sep 2007	30. Sep 2006	30. Sep 2007	30. Sep 2006	30. Sep 2007	30. Sep 2006	30. Sep 2007	30. Sep 2006
Net interest income	256	262	0	0	46	35	302	297
Provision for loan losses	63	66					63	66
Net interest income after net loan loss provisions	193	196	0	0	46	35	239	231
Net commission income	20	30	133	120	-48	-39	105	111
Net result on hedge accounting	4	6					4	6
Net trading income / expenses	-6	6					-6	6
Results from non-trading assets	34	23	154	16			188	39
Results from companies accounted for at equity	63	1	5	3			68	4
Results from investment properties	1	-1					1	-1
Administrative expenses	164	146	112	127	-3	-5	273	268
Net other operating income / expenses	32	-9	-4	4	-1	-1	27	-6
Impairment of goodwill				0				0
Operating profit	177	106	176	16	0	0	353	122
Income taxes	58	30	9	5		0	67	35
Results from discontinued operations						0		0
Consolidated net income / loss	119	76	167	11	0	0	286	87
Allocation of results								
Consolidated net income / loss attributable to minority interests	12	12	2	2			14	14
Consolidated net income / loss attributable to shareholders of Aareal Bank AG	107	64	165	9	0	0	272	73
Allocated equity	844	744	73	90	237	133	1,154	967
Cost/income ratio in %	45.3	54.5	41.0	89.8			43.4	64.1
RoE after taxes in %	16.8	11.5	301.5	13.2			31.4	10.0

Structured Property Financing: Other operating income: € 68 mn Other operating expenses: € 36 mn Consulting/Services: Other operating income: € 6 mn Other operating expenses: € 10 mn

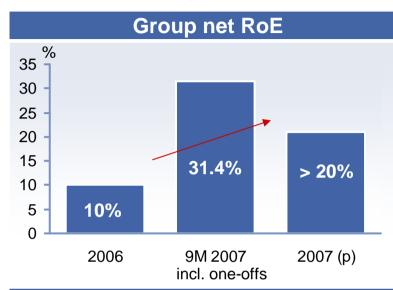


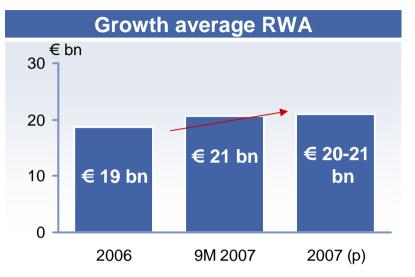
24

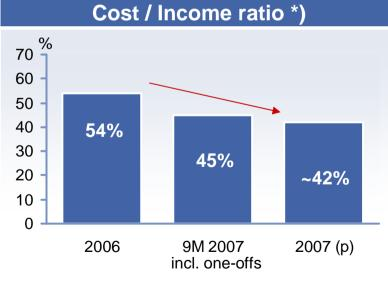
Targets



Financial targets: milestones 2007

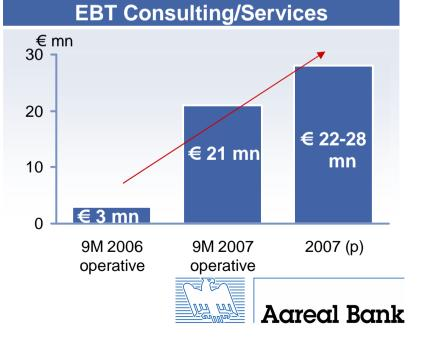






*) Structured Property Financing segment

26



Appendix



Group structure

Core Business

Clear commitment to two core business segments:

- 1. Structured Property Financing
- Commercial property lending business with offices in 17 countries on three continents
- All treasury activities
- 2. Consulting / Services
- IT systems and related advisory services (Aareon AG)
- Integrated payment services and deposit taking business

Non-core business

- Legacy NPL portfolio
- Aareal Hypotheken Vermittlung
- Aareal Hypotheken Management
- Via Capital
- Aareal Asset Management
- BauGrund Stadtentwicklung
- Interhotel properties and SPVs
- Further foreclosed assets and investment properties
- BauGrund Immobilien-Management und -Service
- Deutsche Structured Finance
- Legacy private clients portfolio

Financial investments

ImmoScout24

iBS

Value maximisation by retaining the earnings or sale of these participations (under regular monitoring)



NPL portfolio reduction concluded





Conclusion 6 step program

Bottom line achievements of the past 1.5 years

- Core business activities strong and clear positioned
- Origination strengthened and portfolios further diversified
- Asset quality strongly enhanced
- Corporate and organisational structures streamlined
- Ability to pay out dividends regained
- Credit Rating upgraded to A- by Fitch Ratings
- Employee commitment and spirit kept high at the same time

Solid basis for growth



Definitions and Contacts



Definitions

Property Financing Portfolio

- Payed-out financings on balance sheet
- Incl. remaining property loans on DEPFA books

New Business

- Newly acquired business incl. renewals (excl. interest rate prolongations)
- Contract is signed by costumer
- Fixed loan value and margin

Net RoE = Group net income after minorities Allocated (average) equity

Allocated Equity

Average of:

- Equity minus minorities and revaluation surplus (start of period less dividends) and
- Equity minus minorities and revaluation surplus (end of period less expected dividends)
- CIR = Admin expenses + other operating expenses Net income

Net Income

 net interest income +net commission income + net result from hedge accounting + net trading income + results from non-trading assets + results from investments accounted for at equity + results from investment properties + other operating income





Contact

- Jürgen Junginger Managing Director Investor Relations Phone: +49 611 348 2636 juergen.junginger@aareal-bank.com
- Alexandra Beust Senior Manager Investor Relations Phone: +49 611 348 3053 alexandra.beust@aareal-bank.com
- Nicole Schüttforth Investor Relations Phone: +49 611 348 3044 nicole.schuettforth@aareal-bank.com

