# THE INTERNATIONAL PROPERTY SPECIALIST

# **Analyst Conference Call Preliminary Figures Q4 2006**

21 February 2007



#### 2006 targets outperformed

	2006 (actual)	2006 (target)
Net loan loss provisions (€ mn)	89	80 - 90
Profit before tax (€ mn)	160	>150
Net RoE (%)	10.1	>8.0
Tier I ratio (%)	7.3	7.1

- Normalised risk provisioning in 2006
- Administrative expenses reduction in 2006
- Pre-tax profit target 2006 well above € 150 mn
- Net RoE target 2006: exceeding capital costs
- Tier 1 ratio increased to 7.3 %



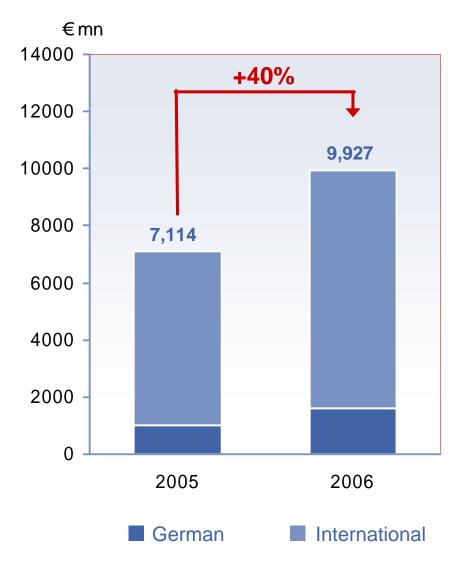
#### **Preliminary Group Figures Q4 2006**

	Q4 2006	Q4 2005
	€mn	€mn
Net interest income	92	97
Net loan loss provisions	23	24
Net interest income after net loan		
loss provisions	69	73
Net commission income	34	47
Results from hedges	3	0
Net trading income	7	-11
Results from non-trading assets	27	20
Results from companies accounted		
for at equity	0	-11
Results from investment properties	-12	2
Administrative expenses	88	101
Other operating income	-2	7
Depreciation of goodwill	0	0
Operating Profit	38	26
Income taxes	1	5
Resuts from discontinued operations	1	3
Group net income	38	24
Allocation of results		
Minority interest income / loss	4	4
Gains attributable to share-		
holders of Aareal Bank AG	34	20

- Interest income affected by securitisations and portfolio sale in Q3 2006
- Commission income affected by sale of subsidiaries
- Reduction of Net interest and Commission income more than offset by reduction of admin expenses
- Results from non-trading assets includes deconsolidation effect of Aareal Asset Management activities
- Preliminary RoE after taxes = 10.1%



#### New business development

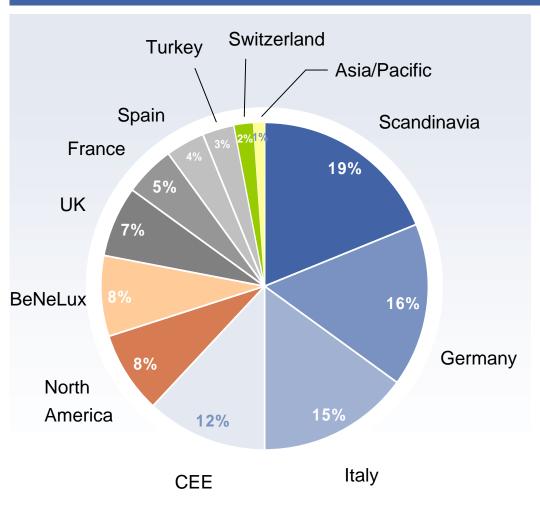


- Increase of new business volume by 40%
- New business target of more than €8 bn in 2006 clearly outperformed
- 84% of new business is international



#### New business by region

#### Total new business 2006: €9.9 bn

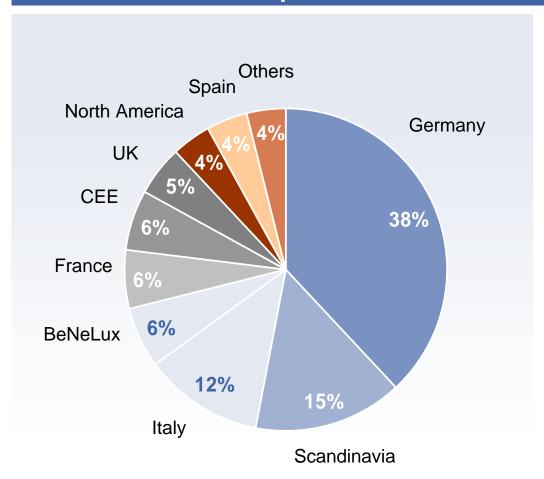


- Principle of one central head of all Nordic countries and branches has proved itself successful
- Similar introduction of:
  - Head of CEE and Russia
  - Head of Asia and
  - Head of North America
- Office in Helsinki in preparation
- Office in Shanghai planned



#### Property financing portfolio by region

#### **Total portfolio 31.12.2006: €22.8 bn**



- German portfolio reduced to 38% of total portfolio
- Reduction of German portfolio and increase of international portfolio further optimises the regional diversification of the back book



### Target reduction of our NPL portfolio outperformed





# **Appendix**



## **Preliminary Group P&L 2006**

	1.131.12.2006	1.131.12.2005	Change
	€mn	€mn	%
Net interest income	389	419	-7.2
Net loan loss provisions	89	273	-67.4
Net interest income after net loan loss provisions	300	146	105.5
Net commission income	145	163	-11.0
Results from hedges	9	2	350.0
Net trading income	13	-25	
Results from non-trading assets	66	46	43.5
Results from companies accounted for at equity	4	-13	
Results from investment properties	-13	-9	
Administrative expenses	356	394	-9.6
Other operating income	-8	-6	
Depreciation of goodwill	0	0	
Operating Profit	160	-90	
Income taxes	36	-52	
Results from discontinued operations	1	2	-50.0
Group net income	125	-36	
Allocation of results			
Minority interest income / loss	18	19	-5.3
Gains / losses attributable to shareholders of			
Aareal Bank AG	107	-55	



#### **Disclaimer**

- © 2007 Aareal Bank AG. All rights reserved.
- This document has been prepared by Aareal Bank AG, exclusively for the purposes of a corporate presentation by Aareal Bank AG. The presentation is intended for professional and institutional customers only.
- It must not be modified or disclosed to third parties without the explicit permission of Aareal Bank AG. Any persons who may come into possession of this information and these documents must inform themselves of the relevant legal provisions applicable to the receipt and disclosure of such information, and must comply with such provisions. This presentation may not be distributed in or into any jurisdiction where such distribution would be restricted by law.
- This presentation is provided for general information purposes only. It does not constitute an offer to enter into a contract on the provision of advisory services or an offer to purchase securities. Aareal Bank AG has merely compiled the information on which this document is based from sources considered to be reliable without, however, having verified it. Therefore, Aareal Bank AG does not give any warranty, and makes no representation as to the completeness or correctness of any information or opinion contained herein. Aareal Bank AG accepts no responsibility or liability whatsoever for any expense, loss or damages arising out of, or in any way connected with, the use of all or any part of this presentation.
- This presentation may contain forward-looking statements of future expectations and other forward-looking statements or trend information that are based on current plans, views and/or assumptions and subject to known and unknown risks and uncertainties, most of them being difficult to predict and generally beyond Aareal Bank AG's control. This could lead to material differences between the actual future results, performance and/or events and those expressed or implied by such statements.
- Aareal Bank AG assumes no obligation to update any forward-looking statement or any other information contained herein.

