

Munich, 22nd – 24th September 2009



Business segments of Aareal Bank Major activities

Aareal Bank

The international property specialist

Structured Property Financing

 International presence in 16 European countries, the US, China and Singapore – International real estate financing in more than 25 countries

 Additional industry experts in hotel, shopping centre and logistics

Typical deal size: > € 25 mn

 Total back book under management: ~ € 24 bn

Market-leading European IT-systems for the management of residential and commercial property

Consulting / Services

to the institutional housing sector

- Market-leading integrated payment transaction systems
- Key market: Germany
- > 2,200 Customers
- ~ 7 mn units under management (in Germany)



Structured Property Financing



The Aareal Bank Network







in 16 European countries, the US, China and Singapore – International Property Financing in more than 25 countries

The specialist for specialists

- Typical deal size: > € 25 mn
- Typical products, for example:
 - single asset investment finance
 - portfolio finance (local or cross-boarder)
 - construction finance
- International presence in 16 European countries, the US, China and Singapore
- Additional industry experts in hotel, shopping centre and logistics
- In-depth know-how in local markets and special properties
- International experience with employees from 31 nations

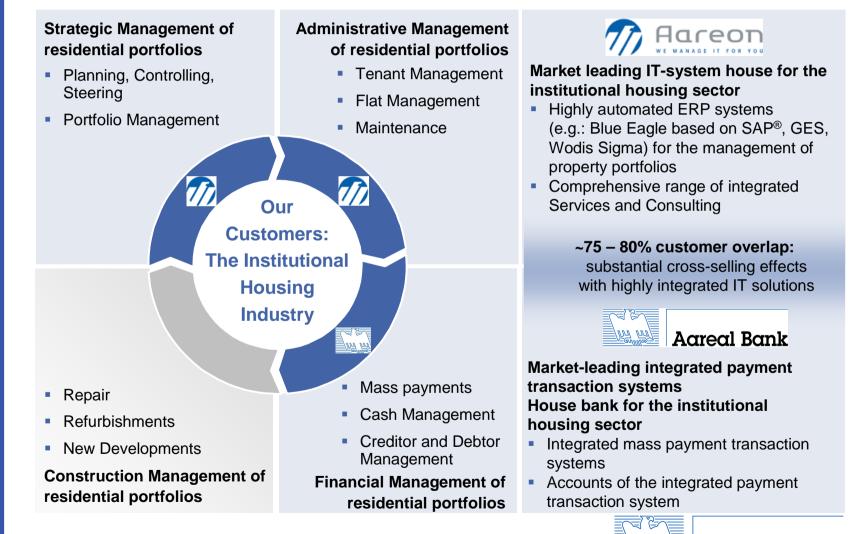
Network of regional market experts and sector specialists



Consulting / Services



Services provided to the institutional housing sector




Aareal Bank

Group funding position



Asset- / Liability structure according to IFRS As at 30.06.2009: € 42.2 bn



8

SoFFin measures



SoFFin support measures: Key terms

Silent participation

- Volume: € 525 mn in one tranche
- Coupon: 9% (tax deductible)
- Term: perpetual
- Redemption: at nominal value
- Fully recognised as Tier 1 capital
- Call rights: by Aareal Bank only, acc. to para. 10,4,3 German Banking Law
- No dividend payments during 2009 and 2010 for preceding years
- Additional remuneration: coupon increases on a pro rata basis by 0.5 pp for each 0.25 € DpS
- Subordination in case of liquidation and insolvency: junior to existing and future Tier 2 instruments (incl. Genussrechte / -scheine) and other debt; pari passu with existing tier 1 hybrids and future tier 1 hybrid offerings; senior to shareholders
- Loss sharing: pari passu with all other instruments with loss participation; no dividend payment until full compensation of shared losses

Government guarantee facility

- Volume: € 4 bn
- Term: ≤ 36 months
- Guaranteed obligations: bearer bonds
- Drawdown period: until 31.12.2009
- Commitment fee: 10 bp (for undrawn guarantee)
- Drawdown fee:
 - \leq 12 months: 50 bp p.a.
 - > 12 months: 94.8 bp p.a.



As a fundamentally sound bank, consequences from SoFFin measures are manageable¹⁾

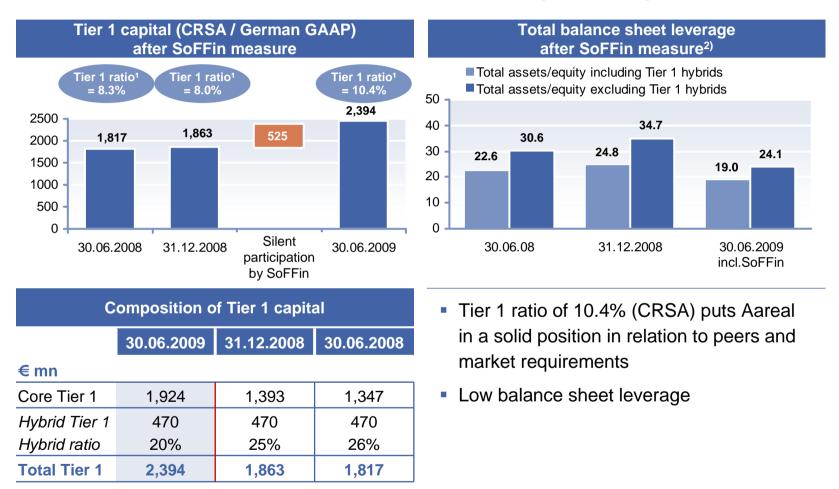
Aareal Bank profile unchanged	 Aareal Bank's business model will remain unchanged No state influence on current business model and corporate governance Fundamentally sound bank; no request for restructuring plan expected Holding remains anchor investor and retains its current shares Voting agreement in order to maintain Aareal Holding's blocking minority to be concluded
Interest payments manageable	 Interest payments on silent participation are economically reasonable Economic costs roughly equal the dividend payments 2007 Flexible funding at attractive costs compared to senior unsecured
Conditions market standard	 Aareal Bank has agreed to pay no dividend during 2009 and 2010 Cash compensation for management board is capped in 2009 and 2010 No further conditions exceeding German Financial Market Stabilisation Act
Exit determined by Aareal Bank	 Aareal Bank committed to repaying silent participation midterm, given sound capitalisation Aareal Bank can determine the date of repayment (BaFin approval required) Aareal Bank has a variety of options to repay the silent participation

1) Subject to standard EU Commission proceedings



Aareal Bank

Tier 1 Ratio increased to 10.4% (CRSA)



1) Excluding market risk

2) Gross IFRS numbers (particularly no netting of derivatives)



Q2 2009 at a glance



Q2 2009 results at a glance:

Continuing with positive results in all quarters since 2007

	Q2 2009	Q1 2009	Q4 2008	Q3 2008	Q2 2008	Comments
Euro mn						
Operating profit (€ mn)	25	17	11	31	48	Positive results continue in 2009 despite a still very challenging environment
Coupon payment on silent participation SoFFin	12	-	-	-	-	SoFFin costs are manageable for the business model of Aareal Bank
Consolidated retained profit (€ mn)	7	7	4	15	28	Profitable despite
RoE after taxes (%)	4.8 ¹⁾	1.7	1.3	4.5	8.5	challenging economic and financial environment
Tier 1 ratio (%) (according to German Banking Act - CRSA)	10.4 ²⁾	10.2 ²⁾	8.0	8.0	8.3	Capitalisation remains solid

1) Before appropriation of profits

2) Post SoFFin capital measure in 2009



Structured property financing: Still profitable in challenging environment

P&L SPF Segment

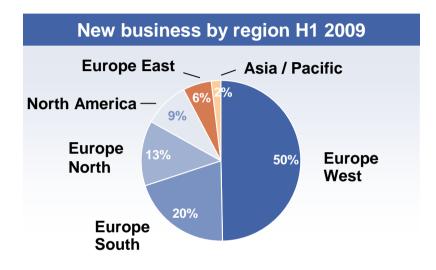
Q2 '09Q1 '09Q4 '08Q3 '08Q2 '08

Euro mn					
Net interest income (NII)	101	102	117	99	95
Provision for loan losses (LLP)	42	37	20	20	20
NII after LLP	59	65	97	79	75
Net commission income	-3	5	13	7	6
Net result on hedge accounting	0	1	-3	1	0
Net trading result	9	16	-23	25	-3
Results from non-trading assets	1	-17	-59	-37	-8
Res. at equity acc. Companies			4		3
Results investment properties	0	0	-1	0	0
Admin expenses	50	48	46	50	52
Others	2	-6	18	-5	16
Operating profit	18	16	0	20	37
Income taxes	-2	6	-1	8	12
Net income	20	10	1	12	25
Consolidated net result attributed to minorities	4	4	4	4	4
Silent participation by SoFFin	12	-	-	-	-
Consolidated retained profit	4	6	-3	8	21
					-

- SoFFin burdens segment result in Q2
 - € 12 mn SoFFin coupon shown as appropriation of profits
 - € 6 mn guarantee fees in commission income
- Strong liquidity position is reflecting in net interest income
- Loan loss provision may vary quarter by quarter but guidance confirmed



Structured property financing: Still profitable in challenging environment





- Unchanged focus on portfolio monitoring and active management
- Reliable Partner for our existing clients
- New business
 - Focussing on renewals with existing clients
 - Preferably loans eligible for Pfandbrief cover pool



Consulting / Services:

DOL C/C Commont

Interest rate environment burdens segment results

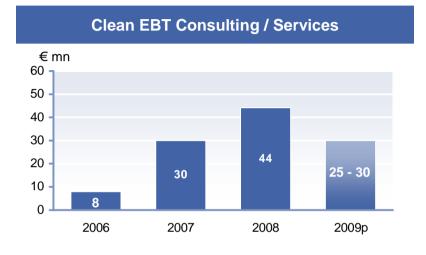
(industry format)	Q2 '09	Q1 '09	Q4 '08	Q3 '08	Q2 '08
Euro mn					
Sales revenue	52	51	63	54	57
Own work capital	1	0	1	0	
Changes in inventory	0	0	0	0	0
Other operating income	2	1	3	3	3
Cost of material purchased	6	7	10	8	9
Staff expenses	27	30	27	24	24
Excl. one-offs	27	24	27	24	24
D, A, impairment losses	3	3	4	3	4
Results at equity acc. investm.	-	-	-	-	-
Other operating expenses	12	11	15	11	12
Results from interest and similar	0	0	0	0	0
Result from ordinary activities	7	1	11	11	11
Income taxes	3	0	4	3	4
Segment result	4	1	7	8	7
Segment result attributed to minority interests	1	0	0	1	0
Segment result after minority interests	3	1	7	7	7

IT-Business (Aareon)

- Revenue and expenses slightly increased, EBT on 2008-level
- Fewer Blue Eagle implementations than originally planned are the reason for the reduction of the growth assumption
- Deposit taking business (Aareal Bank)
 - Low interest environment burdens margins of deposit taking business while expenses stay stable



Consulting / Services: Reduced Outlook mainly due to low interest rate



Consulting / Services

- Increase of operating profit expected for Q4 due to new product line Wodis Sigma
- 2009: Outlook reduced to clean operating EBT (~ € 25 - 30 mn) mainly due to the low interest rate level¹)

Aareon 2009

- Long term contracts generate stable revenues (> 85 % of total revenues)
- SAP-based 'Blue Eagle' suffers from reduced implementation projects as anticipated
- New product line successfully introduced in Q2
- € 6 mn one-offs for Staff adjustment after finalisation of SAP-based 'Blue Eagle' and Discontinuation of non-core activities

Aareal Bank 2009

- Aareal sustains it's position as the house bank of the German housing industry
- Interest rate environment impacts net interest income (NII)
- Stable deposits around € 4 bn

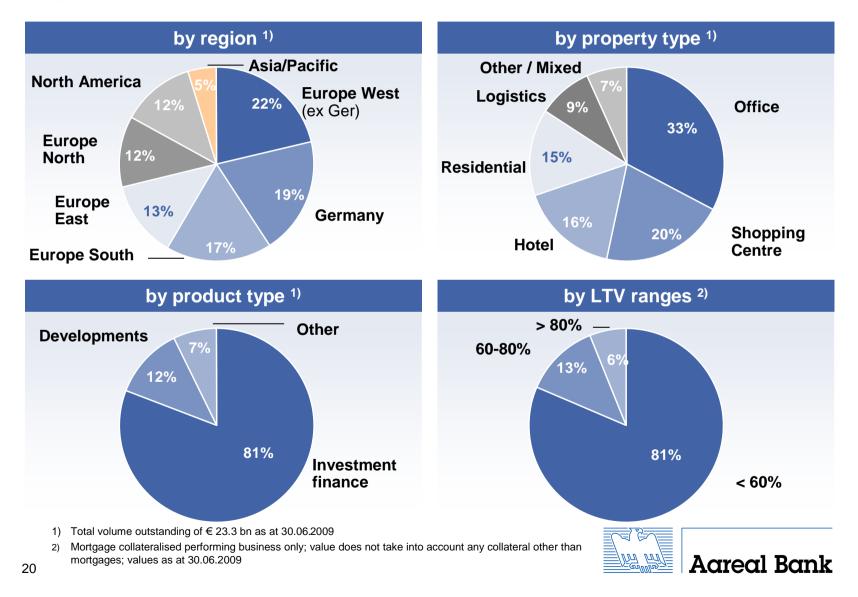
1) subject to the assumption that interest rates will not approach a "zero"-interest level



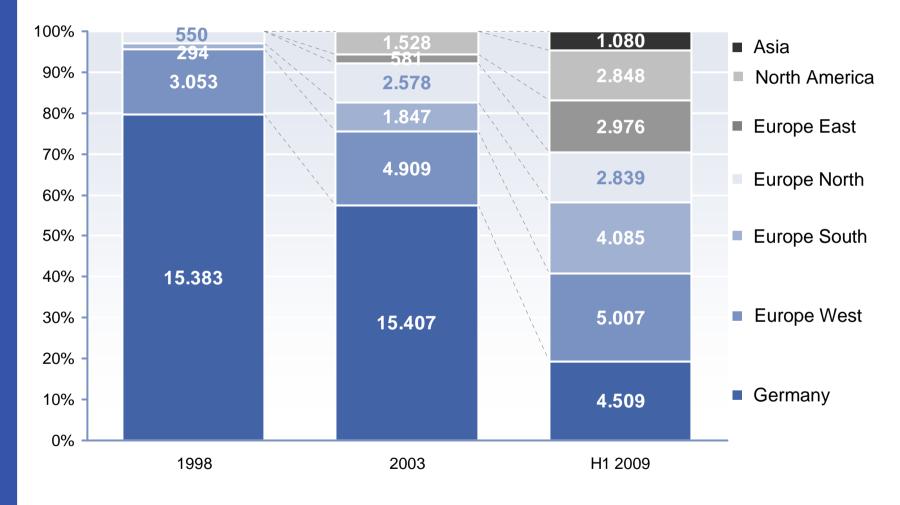
Asset quality



Total property finance portfolio: High diversification and sound asset quality



Development property finance portfolio: Diversification continuously strengthened





Total property finance portfolio: Economic downturn expected to impact NPL-level

LLP- and NPL development								
	NPL	Specific	Portfolio	Allowances				
	Exposure ¹⁾	Allowances ¹⁾	General LLP	General Portfolio LLP				
Euro mn								
As at 31.12.2008	452	176	51	34				
Utilisation H1	- 59 ²⁾	- 50 ²⁾	-					
Addition H1	187	79	-					
As at 30.06.2009	580 ³⁾	205	51					
Coverage ratio specific allowances	35	.3 %						
		205	51					
As at 30.06.2009	580	2						
Coverage ratio incl. General LLP		44.1 %						

1) Incl. property finance portfolio still on DEPFA's balance sheet

 of which: € 43 mn drawdows on legacy NPLs and direct write-downs on successfully restructured cases. Coverage on other cases: ~43% (16:7) Aareal Bank

3) Successfully restructured cases unconsidered

22

Current development and outlook



Outlook – Aareal Bank's market expectations Expected average of market value decline across all commercial real estate property types and regions in 2009¹)

North America Up to 10%:

- Canada
 10% to 20%:
- Mexico
- USA





Asia / Pacific Up to 10%: Japan 10% to 20%: China

Singapore

Europe - Up to 10%:

- Belgium Great Britain
- Denmark Italy
- Finland Norway
- France
 Russia
 - Germany Sweden

- Europe 10% to 20%: • Czech Republic • Netherlands
- Poland
- Spain
- Switzerland
- Turkey

Outlook

Group	
Net interest income	 Target range of € 420 - € 440 mn. NII is negatively affected by lower new business generation and the extremely low interest rate level of the deposit taking business.
Net loan loss provisions	 Expected loss increases to the upper range of 40 - 65 bps of RWA, reflecting the actual (and expected) defaults of our loan portfolio. Loan loss provisions for unexpected loss due to extraordinary accumulation of defaults cannot be ruled out in 2009
Net trading result / results from non-trading assets	 Unpredictable in current markets / depending on future developments
Revaluation reserve	 Future market developments still unpredictable, but improving
Admin expenses	 Under control around € 360 mn from a yearly perspective, incl. Aareon one-offs and consolidation effect of Sylogis.com
Structured Property Finance	ing
New business	€ 2 - 3 bn; focus on client base / renewals
Consulting / Services	
Operating profit	 Target range reduced to € 25 - 30 mn as the low interest rate level puts pressure to the deposit taking business



Appendix

Group figures Q2 2009Asset quality



Aareal Bank Group Key figures Q2 2009

P&L Aareal Bank Group	Quarter 2 2009	Quarter 2 2008	Change
	Euro mn	Euro mn	%
Net interest income	114	114	0.0
Net loan loss provisions	42	20	110.0
Net interest income after net loan loss provisions	72	94	-23.4
Net commission income	30	35	-14.3
Net result on hedge accounting	0	0	-
Net trading result	9	-3	-400.0
Results from non-trading assets	1	-8	-112.5
Results from companies accounted for at equity		3	-100.0
Results investment properties	0	0	-
Administrative expenses	88	89	-1.1
Others	1	16	-93.8
Operating profit	25	48	-47.9
Income taxes	1	16	-93.8
Consolidated net income	24	32	-25.0
Consolidated net result attributed to minorities	5	4	-25.0
Silent participation by SoFFin	12	-	-
Consolidated retained profit	7	28	-75.0



Aareal Bank Group: Segment Reporting Key figures Q2 2009 by operating units

	Structured Property Financing		Consulting Services		Reconc	dation/ iliation/ ner	Aareal Bank Group	
	Q2	Q2	Q2	Q2	Q2	Q2	Q2	Q2
	2009	2008	2009	2008	2009	2008	2009	2008
Euro mn								
Net interest income	101	95	0	0	13	19	114	114
Allowance for credit losses	42	20					42	20
Net interest income after allowance for credit losses	59	75	0	0	13	19	72	94
Net commission income	-3	6	46	48	-13	-19	30	35
Net result on hedge accounting	0	0					0	0
Net trading income / expenses	9	-3					9	-3
Results from non-trading assets	1	-8	0	0			1	-8
Results from companies accounted for at equity		3						3
Results from investment properties	0	0				0	0	0
Administrative expenses	50	52	39	38	-1	-1	88	89
Net other operating income / expenses	2	16	0	1	-1	-1	1	16
Operating profit	18	37	7	11	0	0	25	48
Income taxes	-2	12	3	4			1	16
Consolidated net income / loss	20	25	4	7	0	0	24	32
Allocation of results								
Consolidated net income / loss	Α	1	1	0			5	4
attributable to minority interests	4	4	1	0			5	4
Consolidated net income / loss	40	04	2	7	0	0	40	20
attributable to shareholders of Aareal Bank AG	16	21	3	7	0	0	19	28



Aareal Bank Group Key figures H1 2009

P&L Aareal Bank Group	01.01 30.06.2009	01.01 30.06.2008	Change
	Euro mn	Euro mn	%
Net interest income	228	221	3.2
Net loan loss provisions	79	40	97.5
Net interest income after net loan loss provisions	149	181	-17.7
Net commission income	66	68	-2.3
Net result on hedge accounting	1	2	-100.0
Net trading result	25	-25	-200.0
Results from non-trading assets	-16	1	-1,700.0
Results from companies accounted for at equity		3	-100.0
Results investment properties	0	0	-
Administrative expenses	178	177	0.6
Others	-5	22	-122.7
Operating profit	42	75	-44.0
Income taxes	7	25	-72.0
Consolidated net income	35	50	-30.0
Consolidated net result attributed to minorities	9	9	-
Silent participation by SoFFin	12	-	-
Consolidated retained profit	14	41	-65.9



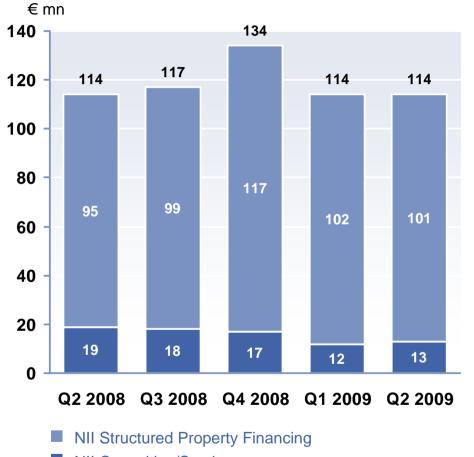
Aareal Bank Group: Segment Reporting Key figures H1 2009 by operating units

	Structured Property Financing		Consulting / Services		Reconc	idation/ iliation/ her	Aareal Gro	
	30.06.	30.06.	30.06.	30.06.	30.06.	30.06.	30.06.	30.06.
	2009	2008	2009	2008	2009	2008	2009	2008
Euro mn								
Net interest income	203	187	0	0	25	34	228	221
Allowance for credit losses	79	40					79	40
Net interest income after allowance for credit losses	124	147	0	0	25	34	149	181
Net commission income	2	9	90	94	-26	-35	66	68
Net result on hedge accounting	1	2					1	2
Net trading income / expenses	25	-25					25	-25
Results from non-trading assets	-16	1	0	0			-16	1
Results from companies accounted for at equity		3						3
Results from investment properties	0	0				0	0	0
Administrative expenses	98	104	82	75	-2	-2	178	177
Net other operating income / expenses	-4	20	0	3	-1	-1	-5	22
Operating profit	34	53	8	22	0	0	42	75
Income taxes	4	18	3	7			7	25
Consolidated net income / loss	30	35	5	15	0	0	35	50
Allocation of results								
Consolidated net income / loss	8	0	1	1			9	9
attributable to minority interests	0	8		I			9	9
Consolidated net income / loss		07	4	1.4	0	0	00	44
attributable to shareholders of Aareal Bank AG	22	27	4	14	0	0	26	41



Net interest income:

Reflecting conservative liquidity-, capitalisation position

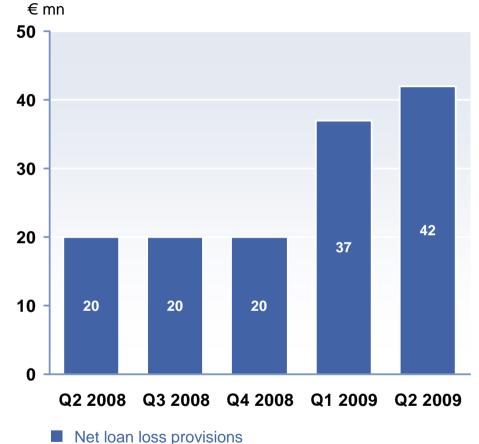


NII Consulting/Services

- Q2 net interest income on 2008 level
 - Selective new business generation in H1 '09
 - Results of higher margins in the RSF-business are negatively effected by a high liquidity position due to intensive funding activities in H1
 - Consulting / Services: extremely low interest rate level still burdens the deposit taking business
- SoFFin burden of
 - € 6 mn guarantee fees in commission income
 - € 12 mn SoFFin coupon shown
 as appropriation of profits



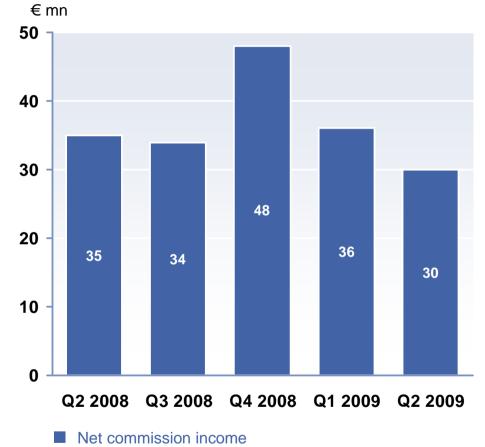
Loan loss provisions: Reflecting difficult economic environment



- Loan loss provisions in given range for 2009 although they may vary quarter by quarter
- € 42 mn in Q2 is slightly above the given range but reflects the close monitoring and management of our loan portfolio
- € 34 mn General Portfolio LLP from 2008 for challenging environment is still untouched
- LLP outlook confirmed at the upper end of a range of 40 to 65 bps (~ 90 to 150 mn Euro)



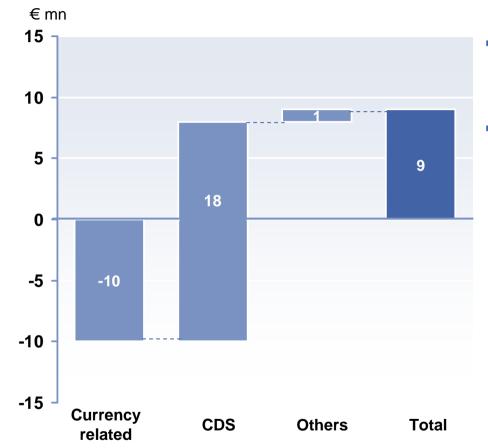
Net commission income: Burden by SoFFin guarantee



- Net commission income reflects the selective new business generation
- Q2 result additionally burdened by the cost of the SoFFin guarantee facility of € 6 mn
- Considering these facts € 66 mn in H1 2009 (H1 2008: € 68 mn) still show a good performance regarding the challenging environment



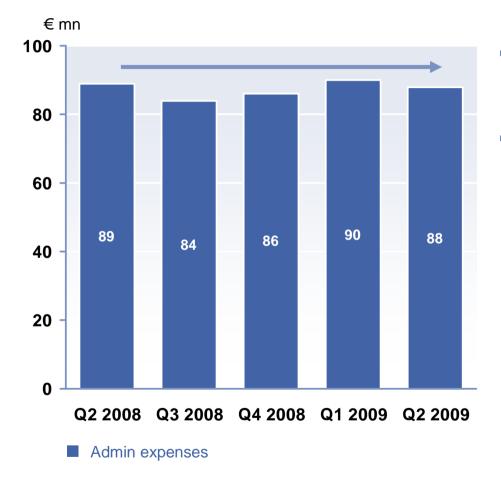
Net trading income Q2 2009: Reflecting volatile derivative and FX markets



- Cross Currency Swaps and FX Swaps refinancing international loan book
- CDS Portfolio: Single Name EU Government Risk, all investment grade



Admin expenses: Strict cost discipline maintained

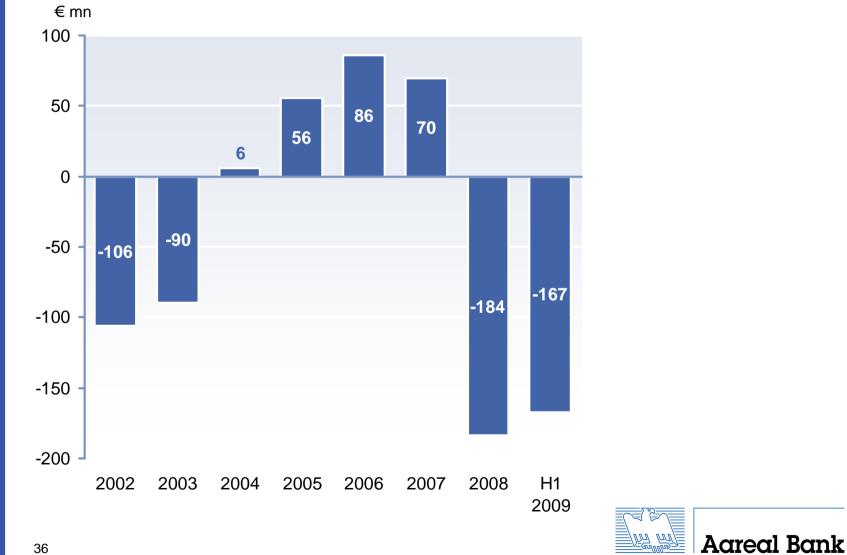


- Measures to raise efficiency still paying off and keeping the admin expenses continuously stable
- H1-figures with € 178 mn on 2008-level, (H1 2008: € 177 mn) although Q1 included
 - one-offs due to adaptations within Aareon structures
 - consolidation of Sylogis



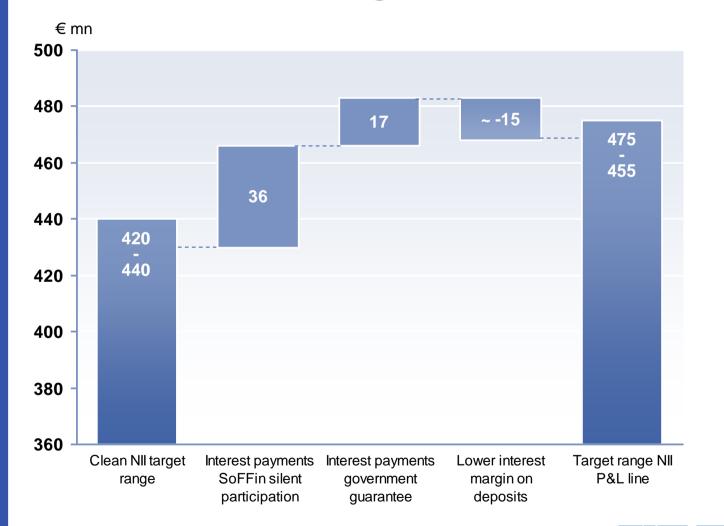
Revaluation reserve:

Change mainly driven by asset spread widening



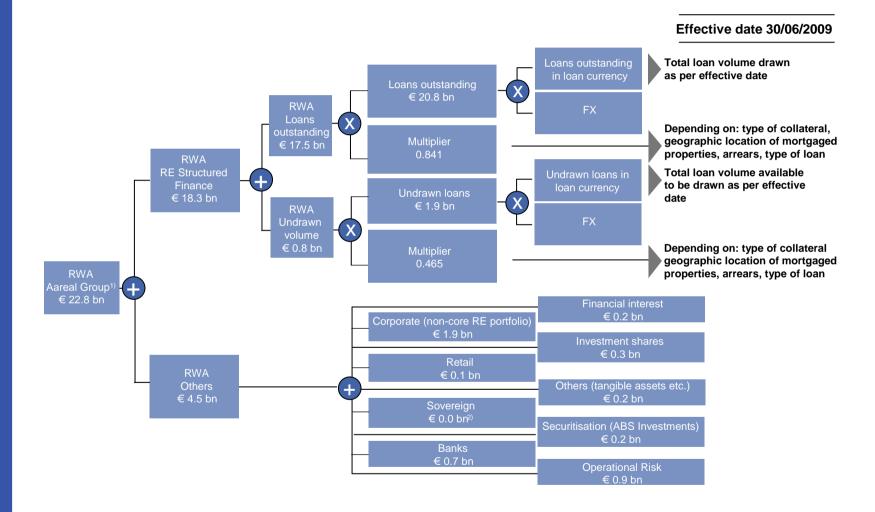
36

Net interest income guidance





From asset to risk weighted asset (RWA): Essential factors affecting volume of RWA



1) Excl. of market risk 2) Exposure to sovereign governments amounts to € 22 mn

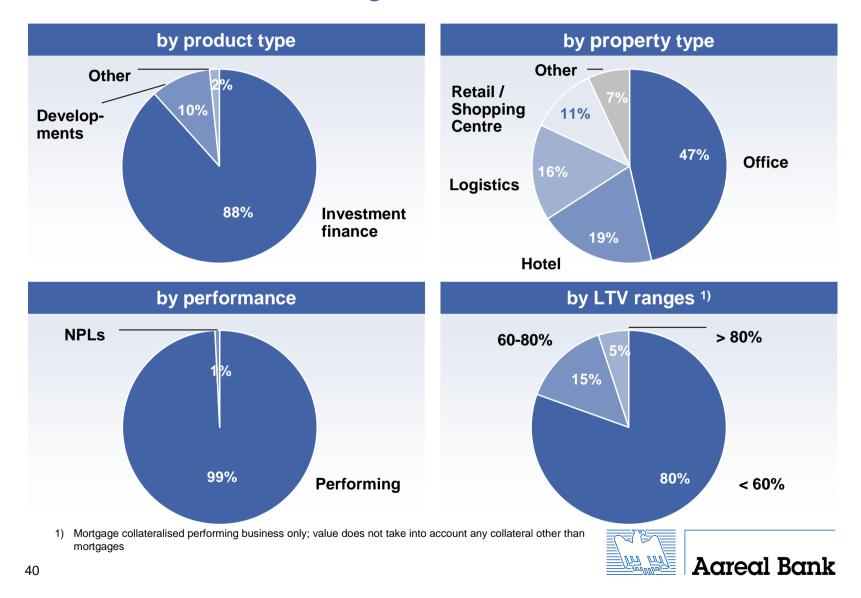


Appendix

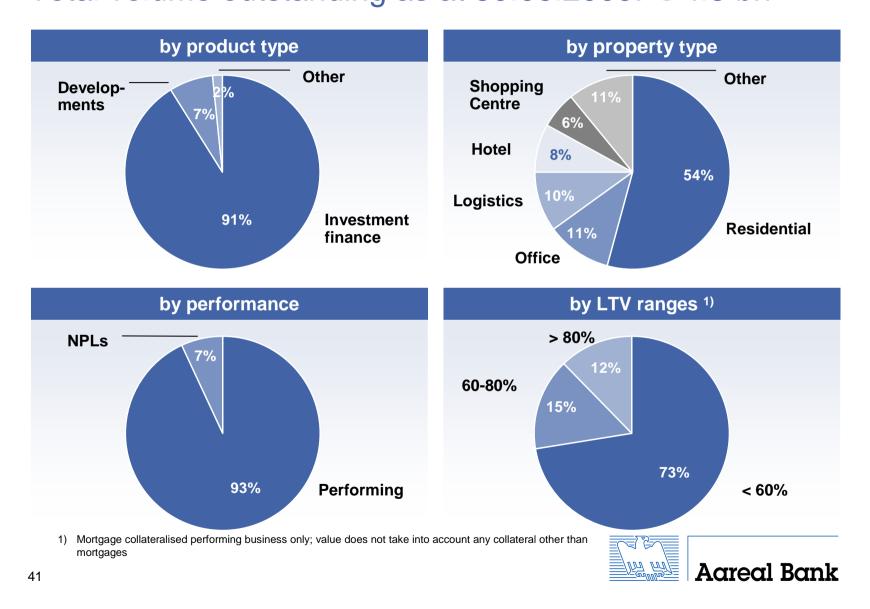
Group figures Q2 2009Asset quality



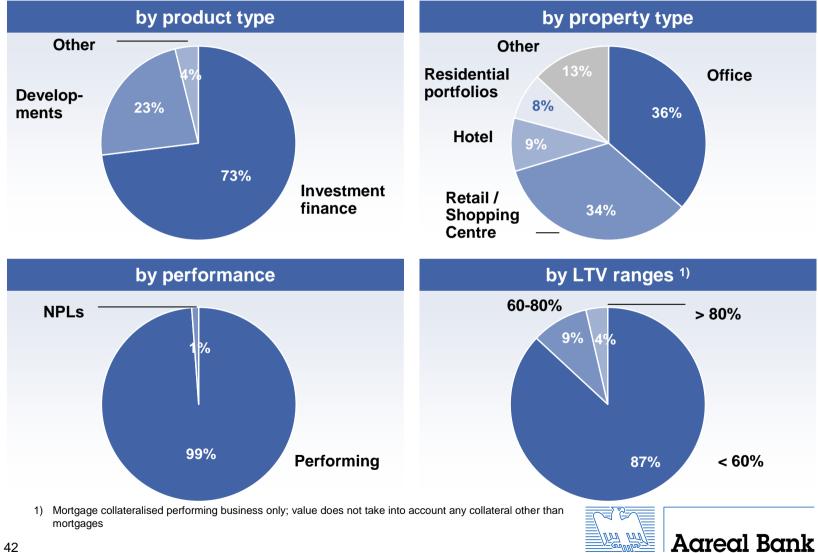
Western Europe (ex Ger) credit portfolio Total volume outstanding as at 30.06.2009: € 5.0 bn



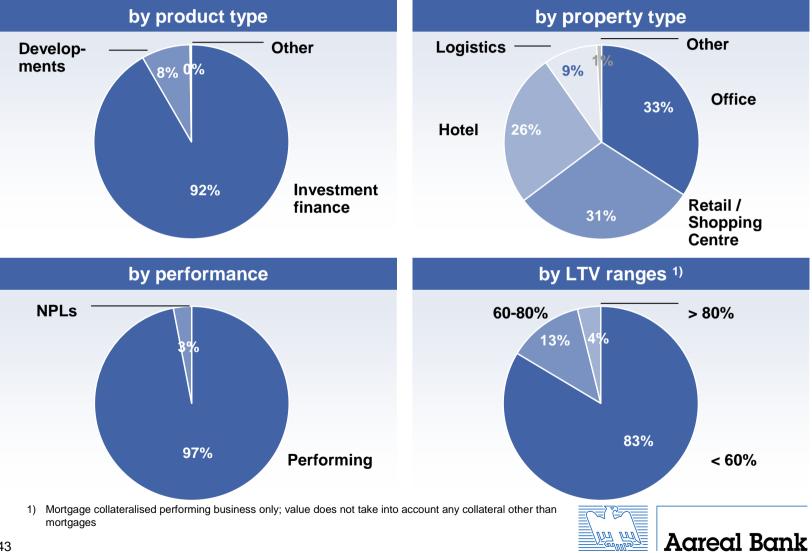
German credit portfolio Total volume outstanding as at 30.06.2009: € 4.5 bn



Southern Europe credit portfolio Total volume outstanding as at 30.06.2009: € 4.1 bn

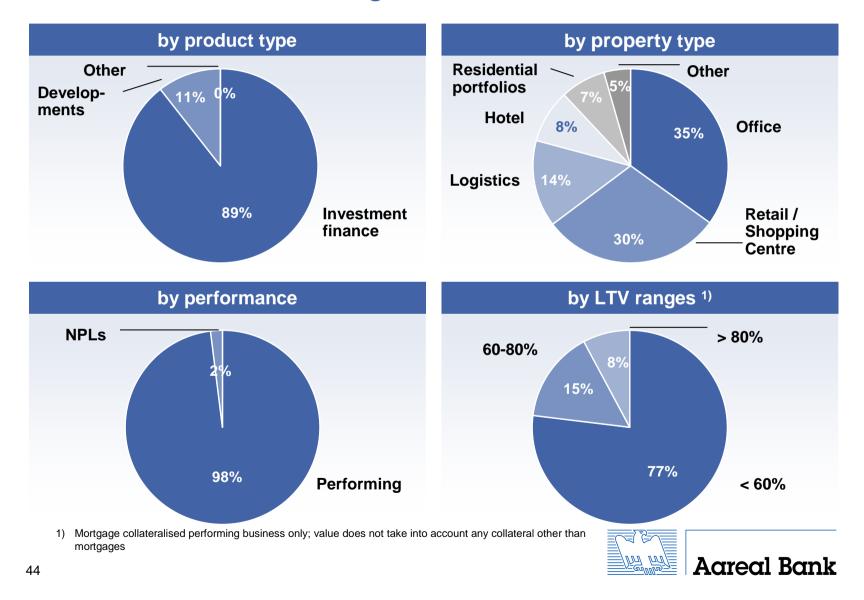


Eastern Europe credit portfolio Total volume outstanding as at 30.06.2009: € 3.0 bn

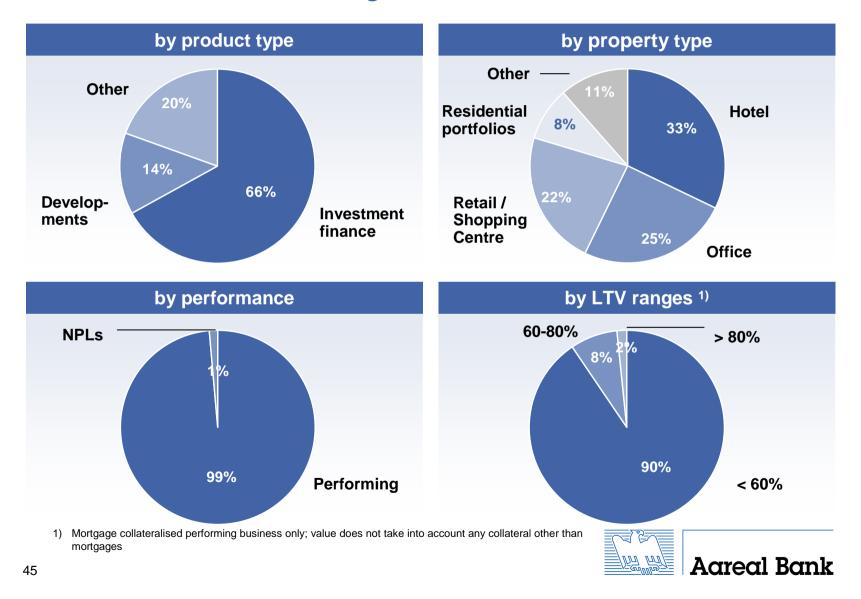


43

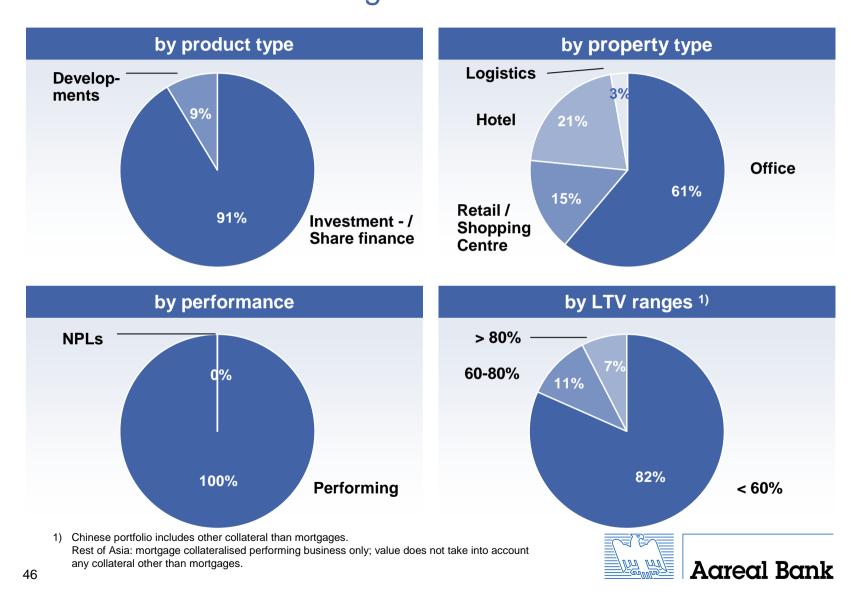
Northern Europe credit portfolio Total volume outstanding as at 30.06.2009: € 2.8 bn



North America credit portfolio Total volume outstanding as at 30.06.2009: € 2.8 bn



Asia credit portfolio Total volume outstanding as at 30.06.2009: € 1.1 bn



Definitions and contacts



Definitions

Property Financing Portfolio

- Paid-out financings on balance sheet
- Incl. remaining property loans on DEPFA books

New Business

- Newly acquired business incl. renewals (excl. interest rate extensions)
- Contract is signed by costumer
- Fixed loan value and margin
- Net RoE =

Group net income after minority interests Allocated (average) equity

Allocated Equity

Average of:

- Equity (excluding minorities, revaluation surplus and silent participation by SoFFin) start of period less dividends and
- Equity (excluding minorities, revaluation surplus and silent participation by SoFFin) end of period less expected dividends
- CIR = <u>Admin expenses</u> Net income

Net Income

 net interest income +net commission income + net result from hedge accounting + net trading income + results from non-trading assets + results from investments accounted for at equity + results from investment properties + net other operating income



Contacts

 Jürgen Junginger Managing Director Investor Relations Phone: +49 611 348 2636 juergen.junginger@aareal-bank.com

Alexandra Beust
 Director Investor Relations
 Phone: +49 611 348 3053
 alexandra.beust@aareal-bank.com

Sebastian Götzken

Senior Manager Investor Relations Phone: +49 611 348 3337

sebastian.goetzken@aareal-bank.com



Disclaimer

© 2009 Aareal Bank AG. All rights reserved.

- This document has been prepared by Aareal Bank AG, exclusively for the purposes of a corporate presentation by Aareal Bank AG. The presentation is intended for professional and institutional customers only.
- It must not be modified or disclosed to third parties without the explicit permission of Aareal Bank AG. Any persons who may come into possession of this information and these documents must inform themselves of the relevant legal provisions applicable to the receipt and disclosure of such information, and must comply with such provisions. This presentation may not be distributed in or into any jurisdiction where such distribution would be restricted by law.
- This presentation is provided for general information purposes only. It does not constitute an offer to enter into a contract on the provision of advisory services or an offer to purchase securities. Aareal Bank AG has merely compiled the information on which this document is based from sources considered to be reliable without, however, having verified it. Therefore, Aareal Bank AG does not give any warranty, and makes no representation as to the completeness or correctness of any information or opinion contained herein. Aareal Bank AG accepts no responsibility or liability whatsoever for any expense, loss or damages arising out of, or in any way connected with, the use of all or any part of this presentation.
- This presentation may contain forward-looking statements of future expectations and other forward-looking statements or trend information that are based on current plans, views and/or assumptions and subject to known and unknown risks and uncertainties, most of them being difficult to predict and generally beyond Aareal Bank AG's control. This could lead to material differences between the actual future results, performance and/or events and those expressed or implied by such statements.
- Aareal Bank AG assumes no obligation to update any forward-looking statement or any other information contained herein.

